

Employers' Toolkit.

Making Ontario Workplaces Accessible to People With Disabilities, 2nd Edition



Employers' Toolkit: Making Ontario Workplaces Accessible to People with Disabilities, 2nd Edition

The Conference Board of Canada

Preface

The Conference Board of Canada first launched the *Employers' Toolkit: Making Ontario Workplaces Accessible to People With Disabilities* in 2012. The toolkit has been well received by employers, and thousands of copies have been downloaded since its publication. We are very pleased to release, with the support of the Accessibility Directorate of Ontario, an updated and enhanced version, which contains helpful information to help employers make their workplaces accessible to people with disabilities.

The toolkit provides practical advice to employers of all sizes about simple changes they can implement to make their workplaces more inclusive for people with disabilities. It also offers suggestions on complying with the Accessibility Standard for Employment Standard as set out under the *Accessibility for Ontarians with Disabilities Act*. It includes resources such as checklists, tips and techniques, links to other resources, case studies (business profiles), and tips for small businesses to help employers implement accessible employment strategies and practices. The toolkit is organized around all the stages of employment—from the hiring process, accommodations, and return-to-work, to career development and advancement considerations.

To cite this report: The Conference Board of Canda. *Employers' Toolkit: Making Ontario Workplaces Accessible to People with Disabilities, 2nd Edition.* Ottawa: The Conference Board of Canada, 2015.

©2015 The Conference Board of Canada*

Published in Canada | All rights reserved | Agreement No. 40063028 | *Incorporated as AERIC Inc.

An accessible version of this document for the visually impaired is available upon request. Accessibility Officer, The Conference Board of Canada

Tel.: 613-526-3280 or 1-866-711-2262 E-mail: accessibility@conferenceboard.ca

®The Conference Board of Canada and the torch logo are registered trademarks of The Conference Board, Inc. Forecasts and research often involve numerous assumptions and data sources, and are subject to inherent risks and uncertainties. This information is not intended as specific investment, accounting, legal, or tax advice. The findings and conclusions of this report do not necessarily reflect the views of the external reviewers, advisors, or investors. Any errors or omissions in fact or interpretation remain the sole responsibility of the Conference Board of Canada.

CONTENTS

i Foreword

Chapter 1

- 1 Introduction
- 4 Purpose of the Toolkit
- 6 How to Use the Toolkit

Chapter 2

9

- A Focus on Accessibility: Creating an Inclusive Workplace for Employees With Disabilities
- 10 A Statistical Portrait
- 11 What Is an Inclusive Work Environment for Employees With Disabilities?
- 12 The Business Case for Creating an Inclusive Workplace for Employees With Disabilities
- 16 How to Create an Inclusive Work Environment for Employees With Disabilities
- 18 How the Accessibility Standard for Employment Can Help

Chapter 3

- 25 Recruitment and Selection
- 26 Tapping Into the Talent
- 36 Tips and Good Practices for Letting Prospective Applicants Know About Accommodations
- 39 Tips and Good Practices for Interviewing and Assessment

Chapter 4

- 50 The Accommodation Process
- 51 Duty to Accommodate
- 53 Considerations for Developing a Written Accommodation Process
- 65 Tips and Good Practices for Providing Accessible Formats and Communication Supports
- 67 Tips and Good Practices for Providing Workplace Emergency Response Information

Chapter 5

- 78 The Return-to-Work Process
- 81 Considerations for Developing a Successful Return-to-Work Process
- 87 Tips and Good Practices for Return-to-Work Processes

Chapter 6

- 103 Retention
- 106 Tips and Good Practices for Managing Performance
- 110 Tips and Good Practices for Career Development and Advancement

Appendix A

- 124 Tools and Templates
- 124 Appendix A.1—Accessible Interviewing Checklist
- 125 Appendix A.2—Sample Interview Script Guidelines
- 127 Appendix A.3—Sample Notification to Successful Applicants
- 129 Appendix A.4—Sample Functional Capacity Assessment (Full) Form
- 135 Appendix A.5—Sample Functional Capacity Assessment (Short) Form
- 137 Appendix A.6—Sample Written Accommodation Process
- 139 Appendix A.7—Sample Individual Accommodation Plan
- 141 Appendix A.8—Examples of Job Accommodations
- 143 Appendix A.9—Sample Worksheet: Identification of Potential Barriers During an Emergency Response

149	Appendix A.10—Sample Individualized Employee Emergency Response Information Form
152	Appendix A.11—Sample Job Task Analysis Form
156	Appendix A.12—Sample Return-to-Work Process
158	Appendix A.13—Sample Return-to-Work Plan Form
	Appendix B
160	Selected Resources
160	Employment
163	Regional Employment Agencies
166	Accommodation
169	Return to Work
	Appendix C
171	List of Interviewees
171	Employers Interviewed
173	Key Informants Interviewed
	Appendix D
175	Respondent Profile
	Appendix E
176	Bibliography

Acknowledgements

The original (2012) toolkit was written by Louise Chénier and Jane Vellone. The 2015 updates to the toolkit were written and compiled by Alicia Cameron, Natalie Vacha, and Sarah Niro.

The 2012 and 2015 versions of the toolkit were prepared by The Conference Board of Canada's Leadership and Human Resources Research division, under the direction of Ruth Wright, Director. Both versions of the toolkit were made possible by the support of the Government of Ontario.

2012 Toolkit

We are grateful to the numerous organizations and individuals who provided guidance and shared resources that were vital for the development of the original toolkit. We also extend our deepest thanks to Alicia Edaño, Graham Gerrell, Phillipa Lue, Robert Thomson, Leslie Warren, and Bonnie Yu for their guidance and assistance during its development.

We greatly appreciate the time that individuals with disabilities took to participate in our 2011 survey and in follow-up interviews about their experiences in the labour force.

A number of organizations graciously provided us with insights and guidance for the original toolkit through their participation on our Advisory Board. They included Starling Access Services and CILT.





We also are grateful to the following individuals for their insights:

- Michelle Edwards, Loblaw Companies Limited
- Amberlea Eisenhut-Bundle
- Inspector Michael Grodzinski, Peel Regional Police
- Dave Hingsburger, Vita Community Living Services
- Kaye Leslie, Scotiabank
- Chuck Letourneau, Starling Access Services
- Melanie Moore, Centre for Independent Living in Toronto
- Sharon M. Myatt, Ontario JOIN
- Leah De Santis, Loblaw Companies Limited
- · Christina Sass-Kortsak, University of Toronto
- Sergeant Brian Wintermute, Peel Regional Police

Thank you as well to our internal reviewer Karla Thorpe of The Conference Board of Canada. A special thanks to editors Nancy Huggett and Shelley Henderson, as well as to the publishing team, for the work they put into the original toolkit.

2015 Toolkit

We would like to acknowledge and thank Bonnie Yu and Phillipa Lue for their guidance, assistance, and support for the development of the updated toolkit.

A special thank you to the following individuals for taking the time in 2014 to review the *Employers' Toolkit* and for providing their comments on how to enhance its usefulness:

- Josephine Ho, The Home Depot
- Mubina Jaffer, independent consultant
- Laura McKeen, Cohen Highley LLP

We also appreciate the time that individuals from various Ontario organizations took to participate in our 2014 survey and provide their feedback about the toolkit.

Thank you as well to our internal reviewer Allison Cowan of The Conference Board of Canada. A special thanks to the editor Connie Vanderwaardt, as well as to the publishing team, including Colette Boisvert and Josée Plouffe, for all the work they put into designing this updated version.

Foreword

The Conference Board of Canada and the Government of Ontario are pleased to present this updated version of the *Employers' Toolkit:* Making Ontario Workplaces Accessible to People With Disabilities, 2nd Edition.

Ontarians enjoy a quality of life that is recognized internationally. To ensure we continue to do so, we must enhance our competitive edge in the global marketplace on many fronts. Creating a province in which every person who lives or visits can participate makes good sense—for our people, our businesses, and our communities. This toolkit encourages employers to access a vast but underutilized Canadian talent pool: people with disabilities.

The *Employers' Toolkit* was developed to assist Ontario employers in meeting the Employment Standard requirements of the *Accessibility* for Ontarians with Disabilities Act. The toolkit contains practical advice on everything from sourcing talent through recruitment and selection, accommodations, return to work, and retention. In addition, it features profiles of Ontario businesses and organizations that have already started the journey to becoming more accessible and inclusive to people with disabilities.

Implementing sustainable change in this area will directly benefit communities and businesses, and ultimately enhance the prosperity of all Ontarians. Without the people who have the skills needed to get the work done, Ontario businesses cannot achieve their potential.

As the population ages and labour force growth slows, shortages in specific industries and occupations will become more acute, affecting the quality of life of all Canadians. It is clear, therefore, that our continuing prosperity depends on our ability to value, build, access, and utilize the strengths of all our citizens—including people with disabilities.

This toolkit was developed through the Accessibility Directorate of Ontario's EnAbling Change program, in partnership with The Conference Board of Canada. On behalf of both, we offer our sincere hope that you

will find it a useful tool for meeting the requirements of the Employment Standard and, more generally, for promoting diversity in your workplace. Together, we are creating new opportunities for all Ontario residents.

Sincerely,

Ann Hoy

Assistant Deputy Minister

2 V.H

Accessibility Directorate of Ontario


Daniel Muzyka

Chief Executive Officer

The Conference Board of Canada

CHAPTER 1

Introduction



Find this and other Conference Board research at www.e-library.ca

In 2005, the Ontario government passed the Accessibility for Ontarians with Disabilities Act, or the AODA. The goal of the Act is "to make Ontario accessible to people with disabilities by 2025."

The AODA recognizes that people with disabilities are a vibrant, important, and growing part of the Ontario population. By removing the barriers to participation that exist in Ontario, the AODA seeks to maximize both the inclusivity of our society and the value that people with disabilities contribute to our economy.

Accessibility standards under the AODA will affect an estimated 400,000 organizations in the province, including government, the broader public sector, and private and non-profit organizations. The standards address five key areas: customer service, information and communications, employment, transportation, and the design of public spaces.

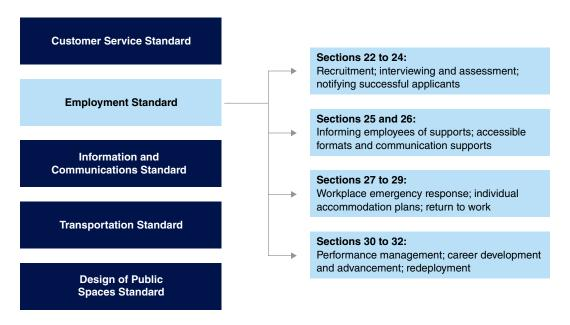
In 2008, the Accessibility Standard for Customer Service was the first standard to become law. This standard sets out the requirements that organizations must meet to ensure accessible customer service for people with disabilities.

The Integrated Accessibility Standards Regulation (Ontario Regulation 191/11) became law in 2011. This regulation includes accessibility standards for information and communications, employment, transportation, and the design of public spaces. Each of these standards has its own individual requirements, but all four share common requirements such as developing policies and training employees. This regulation has phased-in compliance timelines to give organizations time to work accessibility into their long-term business plans.

Government of Ontario, Making Ontario Accessible.

This toolkit was originally created in 2012 to help Ontario employers understand and implement the Accessibility Standard for Employment (also referred to as the "Employment Standard" in this document). See Exhibit 1 for an overview of the various standards related to the AODA.

Exhibit 1
Standards Under the Accessibility for Ontarians with Disabilities Act



Note: This exhibit details only the sections related to the Employment Standard. Source: The Conference Board of Canada.

In 2011, The Conference Board of Canada partnered with the Ontario government's EnAbling Change Program to develop resources to help employers meet the Employment Standard. As a first step, we engaged in a series of research projects—including a literature review, a survey of Ontarians with disabilities, and in-depth interviews with key informants and best practice employers. Using the knowledge gathered from these initiatives, we created a toolkit that includes practical advice that will help

employers tap into this vital talent pool and incorporate accessibility into their workspaces and processes to benefit from a diverse and inclusive work environment.

We are pleased to provide an updated and enhanced version of the *Employers' Toolkit*, including a fully accessible French language translation version that is available at www.conferenceboard.ca/e-Library/abstract.aspx?did=7174.

Purpose of the Toolkit

This toolkit provides practical advice to employers of all sizes about the implementation of the Employment Standard. It includes resources such as checklists, tips and techniques, links to other resources, case studies (business profiles), and hints for small businesses to help employers implement accessible employment strategies and practices.

The compliance dates for the Employment Standard are staggered, depending on the size of the organization and the sector in which it operates. In most cases, a person that a company employs and to whom it issues a T4 and/or is listed on a company's payroll should be considered an employee. If a company is unsure whether an individual is considered an employee, it should consult legal counsel. See Table 1 for the compliance dates, by type of organization, for the various requirements of the Employment Standard.

Under the AODA, private and not-for-profit organizations with 50 or more employees are also required to create a multi-year accessibility plan.² By January 1, 2014, employers were required to create a multi-year accessibility plan that determines the steps the organization will take to ensure accessibility barriers will be prevented.³

- 2 Government of Ontario, Accessibility for Ontarians with Disabilities Act, 2.
- 3 Ibid, 2.

Table 1

Deadlines for Compliance With Ontario's Employment Standard

	Type of organization				
Section of Employment Standard	Government of Ontario and the Legislative Assembly	Designated public sector organizations with 50 or more employees	Designated public sector organizations with 1 to 49 employees	Private and non-profit organizations with 50 or more employees	Private and non-profit organizations with 1 to 49 employees
Workplace emergency response information (s. 27)	January 1, 2012	January 1, 2012	January 1, 2012	January 1, 2012	January 1, 2012
Recruitment (ss. 22, 23, 24)	January 1, 2013	January 1, 2014	January 1, 2015	January 1, 2016	January 1, 2017
Employee accommodation (ss. 25, 26)	January 1, 2013	January 1, 2014	January 1, 2015	January 1, 2016	January 1, 2017
Individual accommodation plan (s. 28)	January 1, 2013	January 1, 2014	January 1, 2015	January 1, 2016	n.a.
Employees returning to work (s. 29)	January 1, 2013	January 1, 2014	January 1, 2015	January 1, 2016	n.a.
Performance management, career development, and redeployment (ss. 30, 31, 32)	January 1, 2013	January 1, 2014	January 1, 2015	January 1, 2016	January 1, 2017

n.a. = not applicable Source: O. Reg. 191/11.

The law is flexible, so employers can develop a plan in such a way that works best for their organization.⁴ In general, these plans will outline commitment to accessibility in emergency response, training, kiosks, information and communication, design of public spaces, and employment.⁵ A sample multi-year accessibility plan can be found at www.ontario.ca/document/how-create-accessibility-plan-and-policy.

⁴ Ibid, 2.

⁵ Ibid, 9–13.

Training Requirements

The Integrated Accessibility Standard Regulation (IASR) requires that all organizations must train their employees on the IASR as it pertains to their job duties. Employees must also be trained on the Ontario *Human Rights Code* as it pertains to people with disabilities. It is up to the organization to determine which type of training each employee will need. For example, a manager may require different, and perhaps more detailed, training on the Employment Standard than an entry-level employee. All public sector and large private sector organizations are also required to keep a record of when and who completed this training.

There are several resources available to assist employers with meeting this requirement. The Access Forward website (http://accessforward.ca/) contains free training materials on all the accessibility standards, including employment. These training materials are available in a variety of accessible formats and can be incorporated into an organization's Learning Management System (LMS). In addition, the Ontario Human Rights Commission has developed a free e-learning module on the Ontario Human Rights Code and AODA titled "Working Together: The Code and the AODA." This training module is specifically designed to help public, private, and non-profit sector organizations meet the human rights training requirement under the IASR. Employers can access this module at www.ohrc.on.ca/en/learning/working-together-code-and-aoda.

How to Use the Toolkit

This toolkit is organized around the stages of employment. After exploring the context for the Employment Standard in Chapter 2, it starts with advertising and application considerations for candidates with disabilities. It then moves on to the hiring process and, finally, career development and advancement considerations. Each section contains information about the specific related requirements, as well as tips, advice, checklists, and sample templates to help employers review and revise organizational policies and procedures.

There are two sections of the toolkit that outline processes that large employers (with 50 or more employees) need to be aware of for employees with disabilities: the process to develop individual accommodation plans, and the return-to-work process. Small organizations (with fewer than 50 employees) are not required to document individual accommodation plans or return-to-work processes; however, they are still required to accommodate employees with disabilities.

Additionally, Appendix A contains a collection of sample documents and forms that employers can review and use to craft their own employment strategies and practices.

While available as a print document, this toolkit works best in an online format because the chapters, sections, tools and templates, and other resources are hyperlinked. Standard elements have been used throughout the chapters to help users navigate the toolkit and to make it easier to find specific material and resources quickly. These elements include:


- Requirement inserts—These inserts in the text introduce each of
 the individual sections of the Employment Standard requirements
 that relate to different aspects of employment. The upper portion
 identifies the section and defines the specific requirement in the
 original language of the law. The lower portion of the box, called
 "Meeting the Requirement," gives a brief description of how
 organizations could meet the requirement listed.
- Tips and good practices—These sections feature best practices
 that go beyond the requirements of the Employment Standard. The
 implementation of these best practices is not a requirement, but they
 are suggestions to promote inclusive practices at all stages
 of employment.
- Business profiles—Each chapter includes a small and a large business case study so employers can see how organizations have successfully implemented accessible strategies and policies.

- **Tips for small businesses**—Each chapter has a text box that lays out the Employment Standard information in a context that is relevant to the needs of small business owners and operators.
- Tools and templates—In addition to practical tips that businesses
 can use to help them meet the standards, there are a number of tools
 and templates in Appendix A that employers can repurpose for their
 own organization.

For further resources, including case studies, research briefings, recorded workshop sessions and webinars, visit our Accessible Employment Practices website at www.conferenceboard.ca/topics/humanresource/accessibility.aspx

CHAPTER 2

A Focus on Accessibility: Creating an Inclusive Workplace for Employees With Disabilities



For many people, the concept of accessibility is about making it possible for people with disabilities to participate fully in everyday life. In fact, it means so much more than that. Accessible business and employment practices benefit Ontario businesses and the economy.

A strong business case exists for creating accessible and inclusive work environments for employees with disabilities. The full inclusion of people with disabilities in all aspects of community life and the workplace opens the door to their full participation in the economy as customers, entrepreneurs, and employees. This chapter outlines the importance of accessibility to Ontario employers. It also examines how employers can create accessible and inclusive work environments for employees with disabilities.

A Statistical Portrait

In 2012, approximately 15.4 per cent of Ontarians had a disability.¹ This proportion is expected to rise significantly over the next two decades as the population ages.

However, people with disabilities are often under-represented in the workplace. In Ontario, 41 per cent of people between 16 and 64 years of age with disabilities were either unemployed or not in the labour force in 2010, which was almost three times the rate for Ontarians without disabilities (14 per cent).² In 2011, the employment rate for Ontarians with disabilities (49.5 per cent) was significantly lower than the rate for people without disabilities (73.9 per cent).³

- 1 Statistics Canada, Canadian Survey on Disability, 2012.
- 2 Ontario Ministry of Training, Colleges and Universities, Canada—Ontario Labour Market Agreement.
- 3 Statistics Canada, Survey of Labour and Income Dynamics, 2011.

This under-representation and underemployment of people with disabilities in Ontario's workforce is a serious challenge to the future prosperity of the province and of Ontario businesses because as the population ages, the talent market shrinks and skills shortages emerge.⁴ Employers must create work environments that are more accessible and inclusive to tap into this underutilized talent pool.

What Is an Inclusive Work Environment for Employees With Disabilities?

An inclusive work environment is one where everyone is treated with respect and all employees are valued for their contributions. In an inclusive workplace, colleagues and clients are treated with dignity, respect, and equality, and these values are reflected in the organization's mission and vision. Policies and procedures are implemented and managed so that employees' rights are preserved. Senior management fully supports these policies and communicates these to employees at all levels of the organization.⁵ In an inclusive workplace, all employees are encouraged, and given the tools and supports needed, to develop and advance in their careers. When employees with disabilities face barriers to their career advancement, the organization takes specific actions to remove these barriers.

As one employee with multiple disabilities explained, an inclusive work environment is one where she feels not only supported, but valued by her employer:

[My manager] ... has an open door policy. She shows complete understanding and complete support of any health issues or ability issues that the staff may have and I will use myself as a prime example. I have a lot of health issues that would probably

- 4 Watt and others, Ontario's Looming Labour Shortage, 5-11.
- 5 Equality and Human Rights Commission, *An Employer's Guide*, 2–3.

dissuade many other employers from hiring me in the first place. She had absolutely no compunction in bringing me in on staff and has since promoted me to my present position.

By creating an inclusive workplace for her employees with disabilities and making sure that any challenges they encounter in the work environment are addressed, this employer—who is a small business owner in the retail industry—has ensured the engagement, commitment, and retention of a valued staff member. This is particularly important in the retail industry, which experiences high employee turnover.

Busting Myths About Employing People With Disabilities

Myth: Employees with disabilities have lower productivity levels.

Fact: A study by DuPont indicated that performance was average or higher in 90 per cent of employees with disabilities.⁶

Myth: Customers do not perceive companies differently when they employ people with disabilities.

Fact: A 2006 U.S. survey indicated that "87 per cent of respondents said they agreed or strongly agreed that they would prefer to give their business to companies that employ people with disabilities."

The Business Case for Creating an Inclusive Workplace for Employees With Disabilities

There are many business reasons for creating an inclusive work environment for employees with disabilities. More employers are creating and promoting an inclusive workplace to:

- DuPont/Australian Public Service Commission, Ability at Work.
- 7 Siperstein and others, "A National Survey of Consumer Attitudes."

- respond to impending talent and skills shortages by taking advantage of a relatively untapped pool of talent;
- reflect the markets they serve;
- benefit the community.8

Responding to Impending Talent and Skills Shortages

Large labour shortages are looming in Ontario. A Conference Board research report indicated that vacancies in Ontario could reach 190,000 in 2020, and rise to 364,000 by 2025 and to 564,000 by 2030.9 Although a sharp decline in manufacturing and natural resources jobs during the recent recession has delayed the inevitable, pending retirements of baby boomers and fewer young workforce entrants, combined with a recovering economy, will lead to labour shortages.¹⁰

Where will organizations find the employees they need in the future? Employers will need to look for new sources of talent and be more inclusive in their hiring practices. One largely untapped source of talent is people with disabilities.¹¹ Employers who create accessible and inclusive work environments for individuals with disabilities are able to attract a wider pool of talent. After all, candidates with disabilities are less likely to apply for employment in organizations that do not visibly demonstrate their commitment to inclusion.¹² Furthermore, when an employee feels valued and respected, he is much more likely to work harder and to remain with his employer.

- 8 Deloitte, The Road to Inclusion, 3.
- 9 Watt and others, Ontario's Looming Labour Shortage, 10.
- 10 Antunes and Macdonald, "Recession Only Delayed the Inevitable," 42-46.
- 11 Deloitte, The Road to Inclusion, 3.
- 12 Equality and Human Rights Commission, An Employer's Guide, 4.

This is especially relevant as, when matched with suitable employment, people with disabilities are as, or more, productive than employees without disabilities.¹³ Furthermore, more diverse work teams create a wider range of solutions to business issues and are more innovative.¹⁴

Reflecting the Markets They Serve

The Ontario marketplace is becoming more diverse, and organizations should reflect the customers they serve to better understand them and fill their needs. It has been estimated that the income controlled by people with disabilities and those at risk of disability (those aged 55 and above) in Canada will be \$536 billion by 2031. Their impact on the Canadian economy increases significantly when taking into consideration their friends and families, who are also more likely to go to businesses that are inclusive of customers with disabilities. By creating an inclusive and supportive work environment for people with disabilities, employers can reach into different segments of the community and appeal to a wider customer base.

Benefiting the Community

Employees bring with them societal stereotypes and beliefs that can be amplified in the workplace, potentially causing misunderstandings or miscommunications. Enhanced awareness and education will change attitudes. Cultural change within the workplace can also spread outward and effect change in the wider community.

¹³ McCallum and Holt, "Outlook for People with Disabilities," 4.

¹⁴ Equality and Human Rights Commission, An Employer's Guide, 4.

¹⁵ Kemper and others, Releasing Constraints, 24-25.

¹⁶ Deloitte, The Road to Inclusion, 5.

As employees with disabilities take a more prominent role in the workplace, their colleagues will begin to confront the stereotypes and assumptions they once held about people with disabilities and the contributions they can make. These colleagues can then spread this new awareness to the wider community.¹⁷

The Return on Disability Group

The Return on Disability Group (RoDG) is a research and advisory company based in Toronto and New York. The goal of the company is to "deliver powerful insights that lead to shareholder value for companies, governments, and investors worldwide by providing transparency, firm-specific analysis, and best practices on the disability market." RoDG produces organization-specific Return on Disability Reports, which assist companies in comprehending the benefits of serving the disability market—both as customers and a source of talent. Some findings from RoDG's 2014 *Global Economics of Disability Annual Report* include:

- Serving customers and attracting talent in the disability market helps a firm to become more innovative—increasing productivity and profitability.
- Firms that are viewed as "doing disability well" by RoDG have consistently outperformed their competitors in stock price.
- There is a direct link between serving customers in the disability market and having engaged employees with disabilities and value creation from increased net revenue and reduced costs.

In addition to Return on Disability Reports, RoDG publishes a family of Return on Disability Market Indices, including U.S. and Canadian companies. Daily updates to the indices are published via market exchanges. The indices contain information about companies that are considered to be among the top performers of organizations engaged with people with disabilities for global stock markets. To produce these indices, RoDG uses the Return on Disability Model that analyzes various data points that are publically observable and weighted with regards to the relative importance to shareholder value creation for a sector

- 17 Equality and Human Rights Commission, An Employer's Guide, 5.
- 18 The Return on Disability Group, What We Do.

or a specific company. RoDG breaks down the market performance benefits into three categories: customer result, talent result, and productivity result.¹⁹ The final output from the model is a company's Return on Disability Result.

Findings from the Return on Disability Index suggest that companies that perform well across disability business factors outperform their industry peers in revenue growth and shareholder value. Since its live date on September 9, 2014, through March 30, 2015, the U.S. Index has returned 9.73 per cent—an outperformance of 4.14 per cent versus the S&P 500 total return. On a hypothetical historical basis, since January 3, 2012, the index has returned 96.48 per cent—21.39 per cent more than the S&P 500 total return over the same period. In Canada, the hypothetical results were similar.²⁰ This indicates that there are observable market performance benefits to serving the market of disability.

Source: The Return on Disability Group, Creating Value Through Disability, 2014.

How to Create an Inclusive Work Environment for Employees With Disabilities

For some organizations, a journey that began with a need to comply with employment equity legislation, such as the *Employment Equity Act* and the *Pay Equity Act*, has led to diversity and inclusion being integrated into the organization's core values and culture. Exhibit 2 shows this progression.

How did these organizations develop inclusive work environments? In most instances, the successful creation of an inclusive workplace includes the following essential elements:

- · leadership commitment;
- · diversity and inclusion champions;
- a long-term, sustainable plan for inclusion;
- enablement of policies and practices.21
- 19 Ibid.
- 20 Donovan, "Translate Different Into Profit."
- 21 van Biesen and Rudy, Executive Inclusion, 4-7.

Exhibit 2

The Journey to Inclusion for Employees With Disabilities



Source: Adapted from van Biesen and Rudy, Executive Inclusion, 4.

Leadership Commitment

Changing an organization's culture requires a sustained effort by senior leaders who are seen to be committed to the change.²² They must communicate a convincing business need for creating a culture of inclusion for employees with disabilities. Senior leaders should model the inclusive behaviours they want to see throughout the organization.

Diversity and Inclusion Champions

Champions lead change. Organizations with superior practices for hiring and developing people with disabilities invariably use champions to carry the message of inclusion to every employee throughout the organization.²³ Champions come from all levels in the organization—including senior leadership. Their goal is to help create a work culture that focuses on the abilities of all employees—not on their disabilities.

A Long-Term, Sustainable Plan for Inclusion

A vision is an excellent starting point when creating more inclusive and accessible workplaces. For sustainable change to occur, however, that vision needs to be integrated into everyday processes and practices.

²² Jamison and Miller, The 7 Actions, 2.

²³ Hastings, "Diversity Champions."

A few specific actions can make daily business processes more inclusive. Organizations can:

- educate and raise awareness among employees about the business benefits of inclusion and accessibility through educational workshops and learning sessions;
- review employment systems to ensure that the needs of employees with disabilities are identified and met from the hiring process through to career advancement:
- provide appropriate accommodations to employees, where needed;
- ask employees with disabilities—directly through employee surveys, focus groups, or discussions with employee resource groups—whether the workplace supports their needs;
- hold managers accountable for their efforts to create an inclusive work environment for all of their direct reports, including employees with disabilities.

Both large and small organizations can create and benefit from an inclusive work environment, as shown in the following case studies: "The Business Case for Hiring Employees With Disabilities at Paddy Flaherty's Irish Pub" and "Creating an Inclusive Workplace for Employees With Disabilities: A Business Imperative at Scotiabank."

How the Accessibility Standard for Employment Can Help

The Accessibility Standard for Employment (Employment Standard) sets out specific requirements for employers to provide accessibility during the different stages of employment. It reaches beyond the duty to accommodate individuals with disabilities and directs how organizations should interact with and accommodate employees with disabilities. Compliance with the Employment Standard should help organizations create employment opportunities and experiences that are more accessible to people with disabilities.



Tips for Small Business

About Creating Inclusive Work Environments

There is a strong business case for hiring and valuing employees with disabilities in small organizations:

- Competition for talent can be intense for small business owners, who
 may not be able to offer the same salaries and benefits as their larger
 competitors. Being able to attract, hire, and retain employees with
 disabilities opens up a whole new talent pool from which to draw.
- By creating an environment where employees with disabilities feel valued, small businesses can ensure the retention of this valuable source of talent.
- Small businesses are often a vital part of their communities. By visibly
 creating inclusive work environments for employees with disabilities,
 small employers can demonstrate that they care about every member
 of their community and attract new business.

Since the internal human resources processes are less complex in a smaller organization, the approach used to create an inclusive work environment for employees with disabilities can be simplified. For example:

- Small business owners should champion the cause of employees with disabilities and visibly model the inclusive behaviours and attitudes they want to see in the workplace.
- Community organizations can assist small business owners to not only hire, but also train, support, and accommodate their employees with disabilities at little or no cost to the employer. These organizations can include recruitment centres, community living centres, and employer networks.

Appendix B lists organizations and resources that can assist employers to create accessible and inclusive work environments for their employees with disabilities.



Business Profile

The Business Case for Hiring Employees With Disabilities at Paddy Flaherty's Irish Pub

Paddy Flaherty's Irish Pub is a traditional Irish pub featuring hearty seasonal menus and live entertainment.²⁴ It is a recognized landmark in Sarnia, Ontario. For manager Scott Dargie, there are many reasons for small businesses like his to employ people with disabilities. These include a shortage of available talent and the creation of closer ties with the community.

A Shortage of Available Talent

Like other small employers in the food service industry, Paddy Flaherty's experiences high staff turnover among its mostly young employees. This is a major business concern for Dargie. People with disabilities are an important source of dedicated, long-term talent for his restaurant. He therefore works with a local organization (Sarnia Community Living) to find suitable candidates with disabilities. This organization not only provides employers with potential employees, but also offers job coaches who have worked in the industry to help new employees learn their new job duties in an effective way.

This approach can be very successful for both the person with a disability and the small business owner. For example, more than eight years ago, Paddy Flaherty's hired one of the candidates provided by Sarnia Community Living as a dishwasher. The individual has a developmental disability and had been told in the past that he was unemployable. In 2012, he is still a dedicated employee at Paddy Flaherty's and, during his employment, has followed a normal career development path to become a prep cook. In an industry known for its high turnover, the retention of a dedicated, long-term, loyal employee has been very beneficial to the restaurant.

²⁴ All information about Paddy Flaherty's Irish Pub is from Scott Dargie (Manager). Interview by Jane Vellone, April 11, 2012.

Closer Ties With the Community

Small businesses are an integral part of the community where they are located. According to Dargie, it is important for small business owners to contribute to their community in any way they can. Since small businesses provide the majority of employment opportunities in smaller communities, offering employment and an acceptable income to individuals with disabilities can also help the community where they live.

However, this is a win-win situation. The fact that an employer hires and retains people with disabilities is often mentioned throughout the community, which can help raise the organization's community and professional reputation. For example, Paddy Flaherty's has been recognized by the local Chamber of Commerce for its employee relations practices. One of the reasons for the nomination was the restaurant's practice of hiring people with disabilities.

During his 29 years in the food industry, Dargie has always worked in restaurants that have employed people with disabilities. For him, employing a person with a disability is not unusual. If the candidate can perform the essential functions of the job, the individual should never be denied employment because of a disability. Dargie adds that small employers need to become more aware of not only the benefits of hiring and retaining employees with disabilities, but also the resources that are available to them during these processes.

>

Business Profile

Creating an Inclusive Workplace for Employees With Disabilities: A Business Imperative at Scotiabank

At Scotiabank, one of Canada's leading multinational financial services providers, senior management believes that leveraging the unique skills and talents of all of its over 80,000 employees generates innovation and

stronger business outcomes.²⁵ Management is committed to ensuring the inclusion of employees with disabilities and their career success at Scotiabank.²⁶

Scotiabank takes a proactive approach to ensuring the inclusion of employees with disabilities in its workforce.²⁷ As Mark Lamoureux (Director, Corporate Banking, Global Mining at Scotiabank) has stated: "The best advice I can offer new employees with disabilities is that Scotiabank will hire people based on their abilities and will give them what they need to achieve their potential."²⁸

Leadership Commitment

The entire organization is committed to creating an inclusive work environment for employees with disabilities. This commitment is demonstrated at the top. As Sylvia Chrominska (Group Head of Global Human Resources and Communications for the Scotiabank Group) confirmed: "Our focus and commitment to the value of diversity and benefits of inclusion define our employment experience and guide our interactions with customers, the public, and each other."²⁹

Senior leaders firmly believe that creating an inclusive work environment is an ongoing journey. They must continually listen to the needs of their workforce to ensure the success of the organization, and the satisfaction and engagement of their employees.³⁰

Diversity and Inclusion Champions

How do senior leaders at Scotiabank ensure that they listen to the needs of their diverse workforce? Within the bank's corporate human resources department, they have created the Shared Services group, which champions the hiring of a diverse workforce and develops strategies for inclusive and supportive work environments. The group spreads

- 25 Scotiabank Group, Corporate Profile.
- 26 Scotiabank, Persons with Disabilities.
- 27 All information about Scotiabank's diversity program is from Kaye Leslie (Manager, Workforce Diversity). Interview by Jane Vellone and Louise Chénier, March 15, 2012.
- 28 Scotiabank, Mark Lamoureux.
- 29 Scotiabank, Sylvia Chrominska.
- 30 Ibid.

the message of inclusivity throughout the organization by coordinating educational workshops and learning sessions. It is an invaluable resource for managers who may have questions on how to be more inclusive of their employees with disabilities.

As well, the Shared Services group identifies areas of concern within the organization and comes up with potential solutions to these problems. For example, nine years ago, it realized that unconscious attitudinal barriers still existed among some of the hiring managers at Scotiabank, which limited the number of job applicants with disabilities recruited to the bank's workforce. The group began hosting regular networking sessions, to which it invites six to eight promising external candidates with disabilities. During these informal lunch sessions, the candidates meet with hiring managers and discuss job opportunities that suit their particular talents. The Shared Services group screens the candidates' resumés prior to the sessions to ensure that they are viable candidates for positions at the bank. Since it implemented the program, Scotiabank has hired at least one or two individuals per session as interns, some of whom have become permanent employees. At the same time, during these sessions, the hiring managers learn to focus on the job applicants' abilities, not their limitations. They can then bring this new awareness to future interviews.

A Long-Term, Sustainable Plan for Inclusion

Scotiabank has developed a multi-pronged approach to creating an inclusive work environment for people with disabilities. It has integrated the principles of inclusion and accessibility into every stage of an employee's career. Some initiatives taken by senior leaders and the Shared Services group are to:

- assign a dedicated resource person (Manager, Workforce Diversity) who focuses on the inclusion of employees with disabilities;
- educate and raise awareness among employees through educational workshops and learning sessions;

- recruit talented employees through career fairs that focus on students
 with disabilities, recruitment ads in magazines and journals that
 specifically target candidates with disabilities, and special organizations
 like Career Edge—which coordinates internships for students with
 disabilities:
- inform all job candidates and employees of the availability of accommodation measures and the process for requesting an accommodation;
- create the Scotiability Fund, a centralized budget that provides resources or accommodation measures, thereby eliminating funding concerns for front line managers;
- measure the satisfaction of employees with disabilities with accommodation measures and promotional opportunities through an annual satisfaction survey;
- provide opportunities for employees with disabilities to learn from each other through the creation of an employee resource group— Scotiabankers for Universal Access;
- provide all corporate communications in a variety of accessible formats.

Although these are but a few of the initiatives offered at Scotiabank for employees with disabilities, they do demonstrate that the efforts are meant to make these employees feel included and valued throughout their careers. These initiatives, and the development of new proactive interventions as new challenges are identified, have made Scotiabank a leader in the employment of people with disabilities.

CHAPTER 3

Recruitment and Selection

Accessibility Standard for Employment Requirements Related to Recruitment and Selection

Section 22

Employers must notify prospective internal and external job applicants that accommodations for applicants with disabilities will be provided on request.

> See page 35

Section 23

Employers must notify job applicants who are invited to an interview or selection process that accommodations are available on request. In addition, employers must consult with job applicants to identify the supports they might need.

> See page 38

Section 24

Employers must notify successful applicants of its company's policies for accommodation.

> See page 41

Recruitment and selection processes are the first stages of employment affected by the Accessibility Standard for Employment (Employment Standard). It makes good sense for organizations to reach out to a range of applicants, including those with disabilities. Accordingly, this chapter begins by exploring how to tap into the talents of potential candidates with disabilities. It then outlines each of the requirements that affect hiring processes under the Employment Standard. The chapter offers tips, good practice examples, and case studies to help organizations source, attract, assess, and welcome job candidates with disabilities.

Tapping Into the Talent

People with disabilities may experience difficulty accessing job postings and can be uncertain, based on their previous experiences, about how an employer will react when faced with a candidate with a disability. Employers, in turn, often lack awareness and knowledge about people with disabilities. Some employers report difficulties sourcing candidates with disabilities. To make the hiring process more accessible to potential employees with disabilities, employers can use inclusive practices for both how and where they source candidates.

Job postings from conventional sources, particularly the Internet, may be difficult for people with disabilities to access (See "Tips for Online Recruiting.") Many websites are not designed to be used with assistive technologies such as screen readers, and are therefore inaccessible to certain users. Employers interested in tapping into the talents of candidates with disabilities can contact community organizations and recruiters that can offer assistance on reaching these candidates.

(See "Hiring and Employing People With Disabilities: Resources for Employers" and Appendix B for additional resources.) These organizations often have an existing database of candidates with disabilities who are searching for employment.

Tips for Online Recruiting

Creating Barriers

Online recruiting is a cost-effective way to reach out to a large pool of potential candidates.¹ Though it may seem like an effective way to find new talent, online recruiting can often create barriers for people with disabilities²—approximately 11 per cent of Canada's working age population.³ Inaccessible websites with tools and applications that are not user-friendly for people with disabilities can make it difficult for candidates to search and apply for jobs.⁴ Barriers can occur for various reasons, such as online application forms, inaccessible websites, and discriminatory evaluations.⁵

Online Application Forms

Application forms generally tend to create barriers for people with disabilities because they are often not inclusive, but online application forms are notorious for being discriminatory.⁶ For example, some online forms may be inaccessible for visually impaired candidates who use screen reader software.⁷ Many employers are not flexible on the application process, relying entirely on online submissions. Therefore, some individuals with disabilities get screened out before even being able to apply and employers are not reaching this untapped resource of potential employees.⁸

- 1 Recruiter, How to Make Online Recruitment Barrier Free.
- 2 Ibid.
- 3 Statistics Canada, Persons With Disabilities and Employment.
- 4 McLean and Ohoro, Creating Welcoming and Inclusive Workplaces.
- 5 Ibid.
- 6 Community Business Ltd., Online Toolkit.
- 7 Ibid
- 8 The Conference Board of Canada, Business Benefits of Accessible Workplaces, 14.

Inaccessible Websites

Websites that are inaccessible to people with disabilities will reduce the number of qualified applicants by denying people with disabilities the chance to apply. The inaccessibility may also have an effect on the number of qualified applicants that continue through the recruitment process. For example, information on the web page may be laid out in a way that has not been properly coded for accessibility, and thus prevent some candidates from applying. Some potential candidates may have extenuating circumstances that they want to explain, but are not given the opportunity to do so throughout the online process. This may inhibit the candidate from moving forward in the recruitment process.

Discriminatory Evaluations

Online testing, and especially timed online testing, creates a barrier for people with disabilities in that these individuals might need more time to complete the test. 11 Resumé scanning is often used to evaluate a candidate's qualifications and can often prevent good candidates from continuing on in the recruitment process. 12 For instance, a qualified professional with a history of chronic illness may have long periods of time in which they are not working. The resumé may be ruled out of the recruitment process through resumé scanning.

Steps to Take

To ensure that the recruitment process is accessible, a good practice is to provide candidates with a variety of options by which they can apply for a position. Creating an accessible recruitment process will not only benefit people with disabilities, but all those interested in applying.¹³ In order to ensure accessibility, employers should consider creating an accessible website; using simple, welcoming language; and adopting good practices for online application forms.

- 9 Recruiter, How to Make Online Recruitment Barrier Free.
- 10 Office of Disability Employment Policy, A Technical Assistance Guide, 15.
- 11 Recruiter, How to Make Online Recruitment Barrier Free.
- 12 Ibid.
- 13 Ibid.

Creating an Accessible Website

Organizations should have the goal of creating an accessible website, meaning that the web pages are designed in a way that enables as many people as possible to access them effectively and efficiently.¹⁴ In order to do so, companies should consider these steps:

- · develop standards for accessibility;
- develop a strategic plan to update the current website to become more accessible;
- test the website's accessibility before it goes live (e.g., consider having people with different impairments go through the website and give their feedback):
- communicate accessibility standards to everyone involved in the e-recruitment process;
- regularly review and conduct updates regarding accessibility.¹⁵

Organizations with 50 or more employees are required to have an accessible website for externally facing sites.¹⁶ For more information, please visit www.ontario.ca/business-and-economy/how-make-websites-accessible.

Welcoming Language

A study of people with disabilities who had recently graduated showed that 57 per cent of respondents "were 'likely' or 'much more likely' to apply to employers which explicitly mention disabilities or have disabled staff priorities." 17 At the beginning of the online recruitment process, it is a good practice to inform potential candidates of the company's commitment to hiring and accommodating people with disabilities. 18 This can be mentioned within the job ad or application form. From a recruitment perspective, clearly demonstrating the availability of accommodations for people with disabilities sends a powerful signal that their candidacy is welcome. (See page 48 for the case study on Enterprise Holdings.)

- 14 Office of Disability Employment Policy, A Technical Assistance Guide, 15.
- 15 Ibid.
- 16 Ministry of Economic Development, Employment & Infrastructure, *Information and Communication*.
- 17 Recruiter, How to Make Online Recruitment Barrier Free.
- 18 Community Business Ltd, Online Toolkit.

Online Application Forms and Accessibility

When using online application forms, there are a few good practices that companies can adopt to allow for greater accessibility. Prior to the beginning of the online application process, companies should inform candidates of the information that will be required, enabling them to be better prepared.¹⁹ Companies should also consider allowing candidates to print out the questions and save their answers along the way.²⁰ These practices will give candidates more time to think about their answers.

Educational institutions with programs and services that support people with disabilities are another source of talent—such as co-op placement programs in high schools or networks for students with disabilities at colleges and universities. Universities and licensing bodies can be helpful resources for identifying highly skilled individuals, especially in accredited occupations.

For example, the first line of the mission statement of Cambrian College in Sudbury, Ontario, is: "We lead with our commitment to diverse learners." This commitment is reflected by the 21 per cent of students at the college who accessed the Glenn Crombie Centre—a multi-service centre that provides supports for students with disabilities—in 2010–11. Contacting a student disability centre is an excellent first step for recruiters who want to include candidates with disabilities in their pool of applicants.

Additionally, there are numerous national, provincial, and local groups in Ontario that can help employers access job candidates with disabilities. Umbrella organizations, such as the Ontario Job Opportunity Information Network, are good places to start.

- 19 Ibid.
- 20 Ibid.
- 21 Cambrian College, About Cambrian.
- 22 Cambrian College, "Performance Scorecard," 10.

The Ontario Job Opportunity Information Network (JOIN) is a network of 22 community agencies in the Greater Toronto Area (www.joininfo.ca). It helps employers match their hiring needs to suitable candidates with disabilities.²³

In addition to connecting employers with appropriate community agencies to support the process of hiring and employing people with disabilities, JOIN offers other services, such as:

- Access to Candidate Pool: JOIN offers employers a single point of access to a pool of approximately 4,000 candidates through its job posting network and website.
- Business Leadership Network (BLN): The BLN hosts breakfast series events, which allow employers to hear from other employers about initiatives and practices they have used to successfully employ people with disabilities.
- Annual Employer Conference: This annual conference of employers
 highlights some advances and excellent practices related to making
 the workplace more accessible to people with disabilities. This JOINsponsored event includes employer awards for organizations that have
 made great strides in employing people with disabilities.
- Career Fair Connection: In 2011, 2012, and 2013, JOIN held a career fair to attract candidates with disabilities as well as top employers.
- Mentoring Connection: This program connects job-ready people with disabilities and professionals in corporate Canada in a mentoring relationship. The mentee learns about the corporate environment and the mentor gains greater understanding of people with disabilities.
- Employee Resource Group (ERG) Council: This is an employer council dedicated to supporting newly formed ERGs by sharing best practices, lessons learned, and events related to inclusion and disability.

(For additional umbrella organizations, see "Hiring and Employing People With Disabilities: Resources for Employers.")

23 Note: All information about JOIN is from Sharon Myatt (Employment Development Consultant). Interview by Jane Vellone, April 11, 2012.

Hiring and Employing People With Disabilities: Resources for Employers

Ontario Disability Employment Network

Description: The Ontario Disability Employment Network (ODEN) is made up of regional employment service providers who work together to increase access to employment for people with disabilities.²⁴

Services offered to employers: ODEN is an excellent resource for employers looking for community organizations in their area that can help them hire and retain employees with disabilities. Employers who contact ODEN will be connected with local community service providers. This network can also help organizations locate expertise on accessibility, accommodations, or training (e.g., sensitivity training) related to employing people with disabilities.

Members: Over 70 regional employment service providers.

Website: www.odenetwork.com

Rotary at Work

Description: Rotary at Work has formed a partnership with Community Living Ontario to help Ontarians with disabilities find meaningful and engaging work. The organization actively encourages employers to consider filling vacancies with, and to create job opportunities for, people with disabilities.

Services offered to employers: Rotary at Work will, if needed, put employers in touch with local employment agencies that can provide a range of assistance, including locating candidates with disabilities, pre-screening, on-the-job training, and assistance with accommodations. The organization can also provide testimonials from employers who have employees with disabilities.²⁵

Website: http://rotaryatwork.com/

²⁴ All information about the Ontario Disability Employment Network is from Joe Dale (Executive Director). Interview by Jane Vellone, April 20, 2012.

²⁵ Rotary at Work, Ontario Districts 6290, 6400, 7070, & 7090, Ontario's Rotary at Work.

Canadian Council on Rehabilitation and Work

Description: The Canadian Council on Rehabilitation and Work (CCRW) is a cross-disability organization supporting people with disabilities, employers, and community agencies in advancing employment opportunities for persons with disabilities.²⁶

Services offered to employers:

- Job Accommodation Service: This is a Canada-wide, fee-based service
 available to assist employers with providing accommodations to employees and
 integrating accessibility and inclusion into their workplaces. Services include job
 accommodation evaluations, consultations, and training regarding the duty to
 accommodate and comply with the Accessibility for Ontarians with Disabilities
 Act (AODA), and the review and design of policies and processes to ensure a
 barrier-free workplace. (www.ccrw.org/jas)
- Disability Awareness Series: This educational program is a series of five
 modules that employers can use themselves or deliver to their employees. The
 modules include information about inclusive work environments, unconscious
 stereotypes and attitudes, and making all aspects of the employment process
 accessible. (www.ccrw.org/das)
- WORKink: This website includes tools and articles that employers can use to
 increase diversity and inclusion in their workplaces. Employers can post jobs on
 this website, as well as search through a wide variety of resumés for potential
 candidates with disabilities. (www.workink.com)
- Skills Training Partnership (STP): STP is a unique recruitment model designed
 to assist employers in developing training projects that prepare qualified job
 seekers, who have disabilities, for employment. It is also an opportunity for
 employers to gain expert assistance in recruiting, hiring, and training skilled
 employees with disabilities. The STP website is a free online tool for employers,
 community agencies, and people with disabilities, and it offers a variety of
 downloadable resources. (www.stp-pac.ca)
- Workplace Essential Skills Partnership (WESP): This is a Toronto-based, free
 pre-employment workshop available to professional job seekers with disabilities.
 It is designed to simulate a small group office environment, and it helps job
 seekers gain the tools and confidence needed to be competitive in today's

²⁶ All information about the Canadian Council on Rehabilitation and Work is from Jaclyn Krane (Manager, Workplace Essential Skills Partnership) and Elizabeth Smith (Manager, Employer Consultations and Partnerships). Interview by Jane Vellone and Louise Chénier, April 20, 2012.

job market. WESP also helps employers save time, money, and energy by connecting them with pre-screened, qualified, and job-ready candidates. (www.ccrw.org/wesp)

Members: CCRW offers services to many parts of the community and has a variety of membership options, depending on the services an employer is seeking. Types of memberships are Youth; Individuals; CCRW Conference Participants and JAS First Time Clients; Government/Non-Government/Non-Profit Organizations; Corporate (large business, 100 or more employees); Corporate (medium-sized business, 50 to 99 employees); and Corporate (small business, 1 to 49 employees).

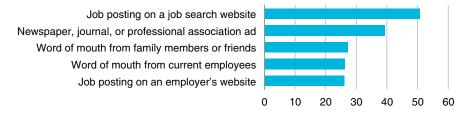
Website: www.ccrw.org

These networks include employers who have hired people with disabilities and local resource providers, such as community organizations. As these umbrella organizations have access to a number of community organizations, they can match employers with a resource provider that will best suit their needs. These agencies welcome the opportunity to learn more about an individual employer's skills requirements. The more information about the position and/or organization that an employer provides, the easier it is for the community organization to identify and prepare suitable candidates. Also, employers can connect with other employers to hear first-hand some of the benefits of hiring people with disabilities. Appendix B provides an overview of selected organizations in various regions in Ontario that can assist in an employer's search for suitable candidates.

It is also interesting to note the most common techniques used by Ontarians with disabilities to find a job. (See Chart 1.) The methods are similar, if not exactly the same, as those used by other people. However, people with disabilities still experience lower than average employment rates and there is no guarantee that traditional methods of advertisement will reach them. The most common method identified was job postings

on a job search website, followed by newspaper, journal, or professional association ads. Word of mouth from family members or friends was the next most common method.

Chart 1
Top Five Ways Job Seekers With Disabilities Find Jobs (per cent)



Source: The Conference Board of Canada.

RECRUITMENT

Requirement: Section 22

Every employer shall notify its employees and the public about the availability of accommodation for applicants with disabilities in its recruitment processes. Source: O. Reg. 191/11, s. 22.

Meeting the Requirement

The requirement does not say how employers have to let their employees and the public know that accommodations are available. Employers can meet this requirement by including a statement in their job advertisements that lets prospective applicants know that, if they ask for them, accommodations are available to support them in applying for the job and during the interviewing and assessment process. It can be as simple as including a line about the organization's commitment to accommodation in its basic profile in the job posting, such as: "Company XYZ is committed to providing accommodations [for people with disabilities]. If you require an accommodation, we will work with you to meet your needs." Another example reads: "Accommodation will

27 TD Bank Financial Group, Careers: Senior Auditor.

be provided in all parts of the hiring process as required under [organization's name]'s Employment Accommodation policy. Applicants need to make their needs known in advance."²⁸

Tips and Good Practices for Letting Prospective Applicants Know About Accommodations

Importance of Informing the Public and Prospective Applicants About Accommodations

From the perspective of potential applicants who have disabilities, communicating clearly and publicly about the availability of accommodations in the recruitment process sends a powerful signal that their candidacy is welcome. In fact, over 70 per cent of individuals with disabilities who responded to our survey indicated that it would be helpful to know that accommodations are available when applying for a job. One survey respondent said:

In my experience looking for employment, I cannot determine how supportive an employer will be until I have actually joined the organization. I still feel shy discussing it, but seeing this information would definitely make me more likely to ask for accommodations to allow me to work even better.

Busting the Myths About Hiring PeopleWith Disabilities

Myth: Breaking human rights laws when interviewing a candidate with a disability is easy to do.

Fact: As with any candidate, interview questions should be job- and skill-related.²⁹

- 28 Charity Village, City of Toronto.
- 29 Office of Disability Employment Policy. Focus on Ability: Interviewing Applicants.

Myth: Employees with disabilities can only fill entry-level positions.

Fact: People with disabilities are well-educated. According to a 2012 Statistics Canada report, 31 per cent of Canadians without a disability have a trades certificate or college diploma; compared with 29.6 per cent of Canadians with a mild disability and 33.3 per cent of Canadians with a severe disability. University degrees are held by 27 per cent of Canadians without a disability; compared with 17.6 per cent of Canadians with a mild disability and 8.8 per cent of Canadians with a severe disability. 31

Reviewing Job Descriptions to Make Sure the Stated Requirements Are Necessary

Beyond mandatory notice of the availability of accommodations, it is a good practice to review job descriptions to ensure that the stated requirements are, in fact, necessary to the completion of the job. There are certain occupations where having a specific disability may affect someone's ability to do the job. For example, electrical utility companies employ field technicians whose job requires functional mobility to access any poles, wires, or stations that may require repair. These are known as "bona fide" job requirements.

Bona fide job requirements are duties that are essential to the completion of a job. Employers should be aware that requirements are not bona fide if they:

- relate to incidental duties instead of essential parts of the job, or
- are based on co-worker or customer preferences.³²

³⁰ Statistics Canada, Canadian Survey of Disability, 2012.

³¹ Ihid

³² Ontario Human Rights Commission, IV. Human Rights Issues.

INTERVIEWING AND ASSESSMENT

Requirement: Section 23

(1) During a recruitment process, an employer shall notify job applicants, when they are individually selected to participate in an assessment or selection process, that accommodations are available upon request in relation to the materials or processes to be used.

(2) If a selected applicant requests an accommodation, the employer shall consult with the applicant and provide or arrange for the provision of a suitable accommodation in a manner that takes into account the applicant's accessibility needs due to disability.

Source: O. Reg. 191/11, s. 23.

Meeting the Requirement

Employers must let applicants who have been invited to participate in a recruitment, assessment, or selection process know that accommodations are available upon request. They can do this in many different ways—including by telephone or in writing (via e-mail or letter)—when inviting applicants for an interview, depending on the method the organization uses to contact interviewees. Employers may also provide candidates with contact information for a person they can get in touch with if an accommodation is required. However, having a contact person is not a specific requirement of the Employment Standard.

If a selected applicant requests an accommodation, the employer must consult with the applicant and provide a suitable accommodation that takes into account his accessibility needs. A candidate with a disability often knows best which accommodations will be appropriate. So, rather than guessing what will be required, the organization must ask him. Effective accommodation requires collaboration between the employer and candidate.

Employers may use the Accessible Interviewing Checklist provided in Appendix A.1 to help them review their interviewing and assessment procedures.

Tips and Good Practices for Interviewing and Assessment

Educating and Training Managers About Making Hiring Processes Accessible

To optimize how inclusive their selection practices are, organizations need to consider how applicants can access the interviewing and assessment process, as well as how hiring managers conduct interviews. Although the interview format and physical location are important considerations for accessibility, hiring managers/recruiters also need to use non-biased interviewing methods. See Appendix A.1: Accessible Interviewing Checklist, for an example.

A manager who has not had exposure to people with disabilities may feel uncomfortable during the interview, perhaps because she does not know, for example, whether to speak directly to a candidate with hearing loss or to the candidate's interpreter. This could affect how the manager rates the applicant's performance. To increase comfort and confidence in dealing with people with disabilities, employers will benefit from educating and training hiring managers on bias-free interviewing processes and disability sensitivity/awareness.

Minimizing Bias in the Interviewing Process

To minimize bias, organizations should try to make the interviews as similar as possible. For example, using scripts that lay out which questions will be asked and what will be said ensures that a recruiter does not focus on areas where he has a personal interest or bias. For an example of a standard script, see Appendix A.2: Sample Interview Script Guidelines.

As well, employers should recognize that some people with disabilities may not have the same level of experience as other candidates, due to either lack of access to jobs or health-related leaves of absence from the workforce. Instead of rigidly following minimum experience

requirements, employers should consider any transferable skills that the applicant can bring to the position. One survey respondent described an interview situation:

In my last major interview, I was about to explain my gap. The interviewer said, "Don't worry about the gaps. We are assessing your skills right now and people have gaps for many reasons." I found that quite liberating.

Some people with disabilities may have limited or no experience in the competitive workforce. Some organizations have successfully used pre-employment training programs to prepare people with disabilities to enter the workforce as well as to assess candidates' job skills.

By placing candidates in a pre-employment program, managers can discover where the candidates excel and where they need additional support. This will minimize any downtime, which could occur as new hires adjust to their work environment. Many community organizations that support the employment of people with disabilities also offer pre-employment programs.

Another solution that employers can leverage to assess candidates' skills is job shadowing, where a candidate follows an employee in a specific role for a set period and watches as the employee completes his job tasks. This is beneficial, for instance, for people with developmental disabilities, who may learn better through demonstration and doing tasks than through verbal instructions about how to complete the tasks. Job shadowing is also an effective way to develop accurate job descriptions.

Providing Sensitivity and Awareness Training to Managers

Employers can use sensitivity and awareness training to educate their hiring managers on interacting comfortably and respectfully with applicants with disabilities. This will reduce both the manager's and the candidate's apprehension during the interviewing process.

Disability-specific community organizations—such as the CNIB, Canadian Hearing Association, or Community Living Ontario—are excellent sources of training programs. These organizations have in-depth knowledge of the challenges and barriers faced by individuals with a specific disability, as well as of the significant talents they have to offer, and can translate this knowledge into practical tools and strategies for employers. In addition to using the resources listed previously in this chapter (see "Hiring and Employing People With Disabilities: Resources for Employers"), employers can use Appendix B: Selected Resources to find community agencies that provide comprehensive training, or that can point employers to appropriate training providers.

NOTIFYING SUCCESSFUL APPLICANTS

Requirement: Section 24

Every employer shall, when making offers of employment, notify the successful applicant of its policies for accommodating employees with disabilities.

Source: O. Reg. 191/11, s. 24.

Meeting the Requirement

Employers can meet this requirement by inserting information about their accommodation policy into letters or other communications of offers of employment. Small organizations (1 to 49 employees) are not required to have a written process for developing individual accommodation plans unless they are designated public sector organizations. However, small organizations still must accommodate an employee with a disability.

See Appendix A.3: Sample Notification to Successful Applicants for an example of wording that can be used to inform a prospective employee of an organization's accommodation process. For more information on accommodations for employees, see Chapter 4.

Tips for Interacting With Individuals With Disabilities

Put people first. When interacting with people with disabilities, employers should focus on the person first rather than the disability. If uncertain about proper etiquette in a particular situation, employers should ask the individual with a disability to clarify her preferences rather than make assumptions.

In addition, it is important to use language that emphasizes the individual rather than the disability. For example, instead of referring to an "autistic person," the more appropriate terminology is "a person with autism." This language structure first recognizes that people with disabilities are people deserving of respect and the same treatment that other people receive. It then recognizes that they have a disability that may have an impact on how someone should communicate with them, or demonstrate respect and equal treatment.³³

Below are some specific tips for interacting with people with disabilities:

- Any disability—It is appropriate to offer assistance when it appears that an
 individual with a disability needs it, but wait until the offer is accepted before
 assisting him.
- Physical disabilities—Place yourself at the person's eye level when possible.
 Do not touch the individual's wheelchair or other assistive device, as this is part of her personal space.
- Vision loss—Identify yourself at the beginning of a conversation and announce when you are leaving.
- Hearing loss—To get the attention of an individual with hearing loss, tap gently
 on his shoulder or arm. Look directly at the individual and speak clearly and at a
 normal volume. Keep your hands away from your face when speaking and use
 short sentences. If the individual uses a sign-language interpreter, speak directly
 to the individual, not the interpreter.³⁴

For further information on disability etiquette covering a wide range of disabilities, see the United Spinal Association's publication *Disability Etiquette: Tips on Interacting With People With Disabilities*. (www.unitedspinal.org/pdf/DisabilityEtiquette.pdf)

- 33 Titchkosky, "Disability: A Rose by Any Other Name?" 126-28.
- 34 Albright, "How Can We Help," 21.



Tips for Small Business

About Hiring Candidates With Disabilities

Small businesses can benefit from making their hiring process more inclusive. Simple modifications can make the interviews and assessments of candidates accessible. Below are tips for small businesses. As well, see the Business Profile "J.E. Agnew Food Services Ltd.'s Recruitment Process" for a practical example of a company making simple modifications to its hiring process.

Sourcing Candidates With Disabilities

- Employers can tap into community organizations (such as those listed in Appendix B: Selected Resources) that assist people with disabilities to find employment. Advertising positions to clients of these agencies is often free of charge. These organizations may also provide preemployment training or on-site training and support for a trial period.
- These community organizations often pre-screen candidates to ensure that they have the necessary skills to complete the job, which can remove a step from the selection process.

Applications

- People with disabilities may have difficulty accessing websites to apply for jobs. For example, many large job posting websites are inaccessible to screen readers.
- Employers can keep paper application forms on-site.
- Resumés can be accepted in any format, including handwritten.
- Additional accommodations can include large print for individuals with vision loss.
- Employers can ask applicants whether they need help reading and/or filling out forms.

Interviewing and Assessment

• Small business owners can use the Accessible Interviewing Checklist, provided in Appendix A.1, to evaluate their interviewing and assessment techniques for accessibility.

- Employers can consult with the applicant prior to implementing any accommodations for the interviewing process, as the individual with the disability has the best knowledge about which accommodations are most effective.
- Sometimes the solutions are simple, such as holding the interview in an alternative location if the work environment is not accessible.
- The format of the interview may have to be adapted. For example, an individual with a mental health disability may not interact with others in a "commonly acceptable" fashion. Small business owners can adapt by using a written interview to assess the individual's skills and capabilities. This may capture his abilities better than a verbal interview, where the individual may be concentrating too hard on how he comes across to be thinking about the right answers.
- Employers should focus on the job at hand and whether the individual can complete that job. Variables that may interfere in the selection of people with disabilities include focusing on experience rather than abilities (as people with disabilities have less access to employment than the general population).



Business Profile

Centre for Addiction and Mental Health: Removing Barriers to Employment

The Centre for Addiction and Mental Health (CAMH) is Canada's largest mental health and addiction teaching hospital as well as one of the world's leading research centres in its field.³⁵ CAMH conducts research; delivers a wide range of programs related to addiction and mental health; and offers educational resources to clients, researchers, and the community. The organization employs people with a wide range of disabilities, including individuals with a history of mental health and/or addiction issues.

³⁵ All information about the Centre for Addiction and Mental Health's recruitment and selection processes is from Janet Mawhinney (Manager Diversity and Equity). Interview by Jane Vellone and Louise Chénier, March 15, 2012.

Recruitment Program

CAMH has developed a specialized human resources recruitment and retention program called Employment Works! (EW!), which focuses specifically on employing people with histories of mental health and addiction issues in a range of positions within CAMH. Due to its extensive work in the addiction and mental health field, the organization is especially cognizant of the barriers these individuals may encounter during the hiring process, and it provides advice and solutions to applicants.

The EW! advisor works with the organization's managers to identify potential job vacancies, promote and/or advertise positions, and provide information and support to potential job applicants. EW! candidates may apply for a wide range of positions, most of them not specifically designated for targeted hiring. However, some positions are designated for EW! candidates, particularly when a personal experience of a mental health or addiction issue is useful to the job role. While applicants receive some customized support and advice, they are expected to be job-ready, and the EW! advisors focus their efforts on removing the barriers that candidates with disabilities often face in the hiring process. As part of its retention effort, CAMH has established an employee self-help group that supports all of its employees who have a mental health or addiction challenge.

CAMH also ensures that through the recruitment cycle potential candidates may choose to identify a disability and not be specifically a part of the EW! program. The value of candidates doing so stems from the inclusive wording of the job ads, reiterated through discussions during invitations to interview, within the interview process, and, finally, its onboarding process.

Interviewing and Assessment Process

CAMH has organization-wide policies and training procedures in place for hiring managers. It has instituted mandatory training in bias-free hiring, which includes a specific module on how managers should deal with the subject of disability and accommodation. In addition, the organization has mandatory diversity and health equity training for managers with a dual focus on workplace and human resources issues

and clinical care. Managers also are provided with interview tip sheets on inviting an applicant for an interview and interview protocols.

Notice to Successful Applicants

This organization's commitment to employing people with disabilities does not stop after the interviewing and assessment process. Successful candidates are informed, in their offer letter, about their right to accommodation and how the accommodation process works at CAMH. In addition, once they have started their job, employees are asked to fill out a confidential form—through Occupational Health and Safety (OHS)—that asks whether they require any specific accommodations, either in their regular work environment or in case of emergency.

CAMH understands that it needs to reiterate its message about accommodation to make sure that the message is received and understood. An individual may scan an offer letter quickly in the rush of excitement at being offered a job. By having the individual fill out an OHS form at a later date, CAMH is reinforcing its commitment to accommodate people with disabilities to ensure successful employment.



Business Profile

J.E. Agnew Food Services Ltd.'s Recruitment Process

J.E. Agnew Food Services Ltd., a company that employs 500 people across 16 Tim Hortons franchises in the Kingston area, has focused on employing people with disabilities for many years.³⁶ It has partnered with community organizations to gain access to this valuable talent pool. To successfully interview and select the best employees, the company has also adapted its interviewing process to accommodate any needs that may arise.

36 All information about J.E. Agnew Food Services Ltd.'s recruitment and selection process is from Andrea Payne (Human Resources Manager). Interview by Jane Vellone and Louise Chénier, February 29, 2012.

Sourcing Candidates

To find candidates with disabilities, J.E. Agnew Food Services has formed relationships with a number of community organizations. This strategy started when, many years ago, March of Dimes reached out to the company looking to place clients who were searching for employment. Based on the success of that venture, the company has since developed relationships with Community Living Kingston and the Frontenac Community Mental Health Services. To give the community organizations it works with time to pre-screen and identify appropriate candidates, J.E. Agnew Food Services provides its postings one to two months prior to a vacancy, when possible. It has never encountered a problem finding qualified potential candidates using this process.

J.E. Agnew Food Services also works closely with local high school co-op programs, an innovative solution that strengthens its ties to the community. "We don't have a limit on co-op placements," says Human Resources Manager Andrea Payne, "and quite often, we hire the person on afterwards."

Interviewing and Assessment Process

In addition, J.E. Agnew Food Services has adapted the interviewing and assessment process for candidates with disabilities. The organization often employs individuals with developmental or intellectual disabilities and, to accommodate their needs, it has a flexible interviewing process that can be adapted on the spot. At career fairs, the company will often do interviews on location, and it actively encourages the participation of support workers or family in the interviewing process. The support person can ask additional questions about the job and can make a candidate feel more comfortable during the interview by providing a familiar face. For some individuals, J.E. Agnew Food Services will even skip the interviewing process and go right to hands-on training to assess their abilities. In these cases, a trial period (which generally lasts one week) is incorporated into the individuals' training.



Business Profile

Recruitment and Selection at Enterprise Holdings

Enterprise Holdings is the parent company of several recognizable brand-name car rental companies, including Enterprise Rent-A-Car, National, and Alamo Car Rental. To create growth, enhance innovation, and comply with Ontario's accessibility laws, Enterprise has begun implementing new practices into its recruitment and selection process.³⁷

To ensure that every candidate is aware that accommodations can be requested, Enterprise includes a notice of accommodation at each stage of the selection process, both verbally and in writing. Enterprise ends each formal discussion by reiterating its willingness to discuss any accommodation needs. As well, phone and e-mail scripts throughout the selection process have been updated to include phrasing about accommodation. Small changes to the recruitment process have been very effective. For example, some interview locations are more accessible than others, so Enterprise provides candidates with information about the location in advance. This gives the applicant the opportunity to request an accommodation when required. By raising awareness about accommodation opportunities and integrating them into the recruitment process, Enterprise is creating an environment where candidates feel comfortable talking about accommodation. And, the company is building a strong brand with a focus on diversity.

³⁷ All information about Enterprise Holding's recruitment and selection process is from Alison Cross (Human Resources Manager, Enterprise Holdings). Presentation at ADO Workshop on November 27, 2014.



Business Profile

Recruitment and Onboarding at SIGNS

SIGNS is a restaurant in Toronto that primarily employs deaf servers. Customers are given sign language cheat sheets and asked to order their meals in American Sign Language (ASL). Though SIGNS has no stipulations about the hearing status of applicants, the ability to communicate in ASL is a requirement of the job.

Recruitment and Selection

The interview process at SIGNS was developed to accommodate Deaf people. Job postings were advertised at the Bob Rumball Centre for the Deaf (BRCD), and resumés in signed ASL were accepted. Instead of conducting phone screens, all interviews were held in person and consisted of conversations between the interviewee and interviewer, with ASL interpreter support. Candidates who were not deaf were asked to complete formal conversational sign language courses as a prerequisite for the job.

Training and Onboarding

With the help of BRCD, SIGNS was able to interpret standard restaurant training for their staff—including Workplace Hazardous Materials Information System (WHMIS), Smart Serve, and food handlers/food safety training. Employees were also trained on how to approach customers and communicate with them. To better communicate with staff, the owner and managers were expected to learn ASL. SIGNS makes it a point to deliver training in a way that will be effective for its employees instead of memos or binders. Development is done in person or through videos to complement the visual nature of ASL.³⁸

The concept of SIGNS has not only increased the profile of the business, but also raised awareness that Deaf applicants are an excellent and underused talent pool.

³⁸ All information about SIGNS's onboarding process is from Anjan Manikumar (SIGNS Restaurant Owner) and Rachel Shemuel (Restaurant Manager). Phone interview by Todd Armstrong and Alicia Cameron, January 15, 2015.

CHAPTER 4

The Accommodation Process

Accessibility Standard for Employment Requirements Related to Workplace Accommodations

Section 28

Large employers must develop a written process to create documented, individual accommodation plans for employees with disabilities. These must include a number of components, as outlined in this chapter.

> See page 52

Section 25

Employers must inform all employees of their policies to support employees with disabilities. Employers must provide this information to new employees as soon as possible. Employers must also provide updates of existing policy changes.

> See page 64

Section 26

Upon receiving a request for accommodation, all employers must consult with the employee to provide job-related or other workplace information in accessible formats.

> See page 65

Section 27

Every employer must provide, and review when necessary, individualized workplace emergency response information to employees with disabilities.

> See page 66

The extent to which an employee with a disability will face a workplace challenge depends on a variety of factors, including the nature and severity of the disability, the nature of the work, and the work environment. Employers must be aware of these potential challenges and establish a process that promotes equal participation and career success for people with disabilities in their organizations. The Accessibility Standard for Employment (Employment Standard) requires Ontario employers to develop a written process for documenting individual accommodation plans for employees with disabilities. This process includes the active participation of the employee during the development of his individual accommodation plan.

This chapter first looks at the duty to accommodate and then outlines each of the requirements related to accommodation. It presents a process that employers can use to accommodate employees with disabilities so that they can fully participate in and contribute to the organization. This chapter also offers tips, good practice examples, and case studies that will help organizations with their accommodation plans and practices.

Duty to Accommodate

Under the *Ontario Human Rights Code* (the Code), organizations have certain obligations related to accommodation and non-discrimination for people with disabilities. The Accessibility Standard for Employment does not replace or affect these obligations or other laws related to accommodation. Organizations must comply with both pieces

of legislation. The Code or other applicable legislation may require additional accommodation measures that go beyond, or are different from, the standards established by the regulations of the *Accessibility* for Ontarians with Disabilities Act.¹

PROCESS FOR DEVELOPING DOCUMENTED INDIVIDUAL ACCOMMODATION PLANS

Requirement: Section 28

(1) Employers, other than employers that are small organizations, shall develop and have in place a written process for the development of documented individual accommodation plans for employees with disabilities.

Source: O. Reg. 191/11, s. 28.

Meeting the Requirement

According to the Employment Standard, employers must implement a written process for the development of the required accommodation plans for their employees with disabilities. This process must include specific elements, including how employees:

- can participate in the development of the individual accommodation plan;
- are assessed on an individual basis;
- can ask for a representative from their bargaining agent or another representative from the workplace to participate in the development of the accommodation plan.

In addition, the plan must include how employers can request an evaluation by an outside medical or other expert, at the employer's expense, to determine whether and how accommodation can be achieved.

Other elements that need to be stated in the written process include:

- the steps taken to protect the privacy of the employee's personal information;
- how often the individual accommodation plan will be reviewed and updated, and how this will be done:
- if an individual accommodation plan is denied, how the reasons for the denial will be communicated to the employee;
- how an employee will be provided with an individual accommodation plan in a format that takes into account her accessibility needs due to disability.

¹ For more information on the Code, see www.ohrc.on.ca/en/ontario-human-rights-code.

Busting the Myth About Accommodating People With Disabilities

Myth: Accommodating workers with a disability is expensive.

Fact: The majority of accommodations that employers implement require little to no expense.² When a cost is involved, it is generally a one-time expense of approximately \$500 or less.³

Considerations for Developing a Written Accommodation Process

As a good practice, an employer and an employee with a disability can work together to determine and implement appropriate accommodation measures. A sample written accommodation process is available in Appendix A.6. The following section outlines potential steps and actions that a manager can take to provide an accommodation to support and/or address an employee's abilities, functional restrictions, or disabilities. A flow chart of the process is shown in Exhibit 3.

Even before a request for an accommodation is received, the employer must inform all employees and job applicants that accommodation measures are available within the organization. Information about how an employee can request an accommodation, whom to contact to request it, and the accommodation process itself should also be readily available and communicated to all employees.

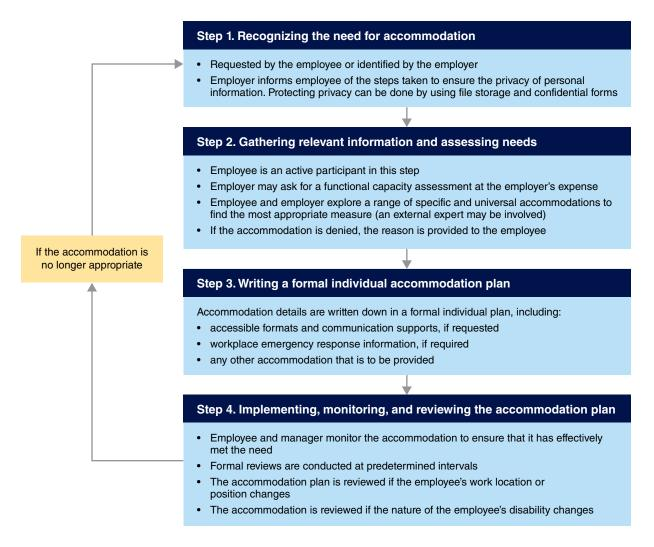
Step 1. Recognizing the Need for Accommodation

The first step in the accommodation process is to recognize the need for an accommodation measure. The duty to accommodate exists for disability-related needs that are known. Therefore, the process is usually initiated when an employee with a disability

- 2 Loy, Accommodation and Compliance Series Workplace Accommodations.
- 3 Ibid.

Exhibit 3

The Accommodation Process



Source: The Conference Board of Canada.

requests an accommodation.⁴ The process may also be initiated when an employee requires an accommodation to return to work after a disability leave. The return-to-work process is discussed in more detail in Chapter 5.

4 Treasury Board of Canada Secretariat, Accommodation Process.

In some instances, an employee may not be able to identify his need for accommodation or communicate it due to the nature of the disability.⁵ As well, if the employee is new to his position, he may not be aware of the tools and processes involved in the job. Should a manager notice that an employee could be helped by an accommodation, the manager should discuss the availability of accommodation measures with the employee. For example, some mental health conditions make it difficult for an employee to identify specific needs or challenges. If the manager notices that an employee is facing new challenges, rather than immediately addressing this as a performance management issue, the manager might consider whether the employee's actions are related to a disability that can be accommodated.

An individual with a learning disability who was interviewed for our research shared that, prior to her diagnosis of attention deficit disorder, she had believed that everyone occasionally "zoned out"—after all, she had seen her father and brother do so throughout her childhood. As she mentioned during the interview:

I thought it was normal [to zone out] except that my husband would get so irritated with me. I sat down one day and I thought, "Man, he gets so irritated about this, but my dad does it, my brother does it, I do it." And then I thought, "Uh oh!"

Her colleagues and her manager had noticed that she would occasionally be very distracted in mid-thought and that this was hindering her work, but they had not discussed it with her. Unaware of the issue, she could not request an accommodation or be accommodated in the workplace. Once she was diagnosed and accommodations were put in place, however, her work performance improved dramatically. As she noted:

5 National Institute of Disability Management and Research, *Disability Management in the Workplace*, 155.

When we addressed it at the workplace, in terms of giving me a quieter office and doors shut, it made a major difference. And I now know the cues that [tell me] I have to be careful ... that my work is going to need a double-check. I have to go over it later, first thing in the morning when it's quiet, if I am ever interrupted or in a noisy environment.

This simple accommodation benefited the employee, the manager, and the organization. Yet, if the manager had initiated a discussion about her observations sooner, the employee could have been accommodated earlier. It is important to note, however, that employers should not try to diagnose disabilities. They should simply address any issues that are hindering the employee's work performance to determine whether the employee is encountering challenges that can be overcome with a simple accommodation. Employers need to be aware that this discussion can be sensitive because the employee may be fighting for independence even though an accommodation would be helpful. This is especially true for individuals with disabilities that are degenerative in nature.

Step 2. Gathering Relevant Information and Assessing Needs

During this step, an employee may be asked to provide medical information, at the employer's expense, that will help the employer or an external expert determine the appropriate accommodation measure. This may involve, for example, a functional capacity evaluation. (See Appendix A.4 and Appendix A.5 for examples of functional capacity assessment forms.) This step is an important one in the accommodation process: It reassures employees that an objective accommodation process is in place in the organization. Employers should inform employees of the steps that will be taken to ensure any electronic medical records are kept secure. Employers should also review their privacy policy regularly to ensure that their procedures are adequate and meet their obligations to all of their employees.

The accommodation process should be collaborative. (See "Roles and Responsibilities of Key Stakeholders During the Accommodation Process.") The employee is an active participant in the process, and provides important input about what might be most effective and appropriate. The employee, the employer, the union representative (if applicable), and external experts then explore the various options to determine which accommodation will best address the employee's challenges. This may involve experimentation, partial implementation of solutions, and training.⁶ If the accommodation plan is denied, the employer must provide the reasoning to the employee.

Employers are required to find the most appropriate accommodation, short of undue hardship. According to the Ontario Human Rights

Commission, an accommodation will be considered most appropriate if it results in "equal opportunity to attain the same level of performance, or to enjoy the same level of benefits and privileges experienced by others ... and meets the individual's disability-related needs." If it is determined, however, that the most appropriate accommodation would result in undue hardship, an employer can phase in the accommodation, providing full accommodation when sufficient funds become available. Furthermore, an alternative accommodation that is less than ideal can also be put into practice in the short term until the most appropriate accommodation can be implemented.

Roles and Responsibilities of Key Stakeholders During the Accommodation Process

Several individuals can be involved in the accommodation process. The roles and responsibilities of some of these key stakeholders are listed below.

- 6 Williams-Whitt and Taras, Perspectives on Disability and Accommodation, 26.
- 7 Ontario Human Rights Commission, Policy and Guidelines, 15.
- National Institute of Disability Management and Research, Disability Management in the Workplace, 149.

The Employee

The needs of the employee with a disability are central to the accommodation process. To ensure that these needs are met during the accommodation process, an employee can:

- inform the employer about the need for an accommodation;
- provide details about relevant restrictions—including information from health care professionals—when appropriate and as required;
- · collaborate with the employer to find an appropriate accommodation;
- participate in the development of an individual accommodation plan;
- work with the employer to monitor and evaluate the accommodation.

The Employer

During the accommodation process, the employer can:

- · accept an employee's accommodation request in good faith;
- record every accommodation request and any actions taken;
- collaborate with the employee to find an appropriate accommodation;
- · maintain the employee's privacy;
- request only the functional capacity information that is required to determine an appropriate accommodation;
- · seek expert opinion where needed and investigate alternative accommodations;
- provide an accommodation in a timely manner.

The Union Representative

During the accommodation process, unions and professional associations can:

- participate actively in the accommodation process;
- work with the employer to facilitate the accommodation;
- support the accommodation irrespective of collective agreements, unless to do so would constitute undue hardship for the employer.

Health Care Provider

- provides appropriate and effective treatment to the employee;
- imparts required information on the employee's functional abilities, if requested.

Source: National Institute of Disability Management and Research, *Disability Management in the Workplace*, 154–55.

Exploring a Range of Specific and Universal Accommodations

Job accommodations can include accessible formats and communication supports for information, physical or structural modifications, changes in work demands and schedules, or the use of assistive devices. An accommodation allows an employee with a disability to fully access and participate in the workplace and to complete the same duties and requirements as other employees. It can be temporary or permanent, depending on the needs of the employee. Some possibilities are presented below.

Increasing Physical Accessibility for All

Physical modifications can range from the installation of ramps and handrails, to the adjustment of the height of work surfaces, to the total redesign of work areas by ergonomic specialists.⁹ It is important to note that these physical or structural modifications can actually be useful for the entire workforce and for customers, not only for employees with disabilities. As one employee mentioned:

I try not to put my disability in everyone's face. I think it's my issue, it shouldn't be everyone else's, but if something can play dual duty, why shouldn't it? I think a higher chair or a hydraulic chair is more comfortable for everybody. So why not make an office comfortable and accessible? It might be a client who comes in and needs it.

Increasing the workplace's physical accessibility is useful for everyone, including employees and clients. Buildings and spaces created or modified using the principles of universal design (the design of products and environments that are usable by all without the need for accommodation)¹⁰ are good for an organization's bottom line.¹¹

⁹ National Institute of Disability Management and Research, Disability Management in the Workplace, 72.

¹⁰ North Carolina State University, "The Principles of Universal Design."

¹¹ The Conference Board of Canada, Business Benefits of Accessible Workplaces, 6-7.

Changing Work Demands and Schedules

Modifications of the job itself can range from redistributing specific duties to adjusting, or being flexible about, the hours or schedule of work. This can occur when job tasks need to be modified to prevent a worker from being reinjured. For example, job tasks that require lifting are removed from the job description of an employee with a back condition and substituted, either temporarily or permanently, with other tasks. Accommodation should also be made for employees with a mental health disability—e.g., moving the employee's work space to a quieter area to avoid distraction. The hours or schedule of works.

This type of accommodation also covers changes to hours worked. For instance, an employee undergoing medical treatments may need to work part-time in order to build up his strength gradually. An employer can also provide, for example, flexible work hours to an employee who has to go to medical appointments during regular work hours.

Exploring Options and Offering the Most Appropriate Assistive Devices

Assistive devices are products or devices that employees with disabilities can use to perform a specific task or that help maintain or improve their functional capabilities.¹⁴ Assistive devices are not necessarily technically complex or expensive. Furthermore, they can often benefit others in the workplace.

For example, an individual with hearing loss mentioned that when he began to lose his hearing, his employer quickly provided him with a special device to connect to his phone so that he could control its volume. This was essential for him to be effective in his work. As technology improved, the accommodation was reviewed and he was offered a new phone with a special volume control feature. His manager

¹² National Institute of Disability Management and Research, *Disability Management in the Workplace*, 72.

¹³ REHADAT Canada, Case Studies.

¹⁴ Ibid., 173.

discovered that the equipment was very effective in this organization's noisy, quick-paced office environment: the manager eventually provided this type of phone to all employees in his department.

See "Job Accommodation Network," "REHADAT Canada," Appendix A.8, and Appendix B for real examples of specific job accommodations and a list of accommodation and employment resources for employers.

Step 3. Writing a Formal Individual Accommodation Plan

Once the employer and the employee have agreed on the most appropriate accommodation, the details must be written down formally in an individual accommodation plan. Appendix A.7 provides a sample of such a plan.

The individual accommodation plan must include:

- any information regarding accessible formats and communication supports provided, if requested;
- individualized workplace emergency response information, if required;
- any other accommodation that was identified during Step 2.

Accessible formats and communication supports, as well as individualized workplace emergency response information, are explored in more detail in other sections of this chapter.

Step 4. Implementing, Monitoring, and Reviewing the Accommodation Plan

Once an acceptable accommodation has been found, the employer must implement it in as timely a manner as possible. Then, the employee and the manager must monitor the situation to confirm that the accommodation has effectively resolved the challenge.¹⁵

15 Williams-Whitt and Taras, Perspectives on Disability and Accommodation, 26.

Job Accommodation Network

The Job Accommodation Network (JAN) is a U.S.-based resource that provides employers with free, confidential, expert advice on specific job accommodations and on employment issues involving employees with disabilities. The JAN website also contains:

- a searchable online accommodation database;
- · accommodation ideas by disability, occupation, product or service, or topic;
- · other resources on accommodation;
- · information about various disabilities.

The JAN website can be accessed at http://askjan.org.

REHADAT Canada

REHADAT Canada is a database developed by the National Institute of Disability Management (NIDMAR), which hosts extensive information about various workplace accommodation processes for people with disabilities. The primary objective of REHADAT Canada is to "provide centralized disability management information relevant to the Canadian market."

REHADAT Canada hosts six separate categories of databases:

- 1. **Assistive devices**—an illustrated directory of assistive devices and technical aids used in the workplace.
- 2. **Case studies**—case studies of workers with disabilities and the specific return-to-work plans implemented.
- 3. **Disability management practices**—workplace disability management programs and practices from a cross-section of North American industries.
- 4. **Literature**—abstracted citations of published and unpublished literature on vocational rehabilitation and disability management.
- 5. **Policies and language**—policies and collective agreement language specifically focused on disability management in the workplace.
- 16 REHADAT Canada, REHADAT Databases.

Research—summaries of a wide range of research related to disability management and rehabilitation.

Find more information on REHADAT Canada at http://rehadat.nidmar.ca/db/.

Source: REHADAT Canada.

The individual accommodation plan must also be reviewed formally and updated on a predetermined schedule. This allows the employer to check that the employee's needs have not changed and that the accommodation is still meeting those needs effectively. It also gives the employer the opportunity to modify the accommodation if it is no longer the most appropriate option for the employee.

The employee's direct supervisor should set up a time to review the accommodation plan with her before the annual performance review so that the employee has all the tools in place to be productive in the workplace. Then, the performance review can be about performance, not accommodation.

Finally, the accommodation plan must also be reviewed if the employee changes his work location or position within the organization. In this situation, the employee may encounter different challenges, which may not be adequately or appropriately addressed by the existing accommodation. If the employer and employee agree that the accommodation is no longer appropriate, they would have to go back to Step 2 of the accommodation process. (See Exhibit 3.)

An example of how a large organization has integrated its accommodation process for employees with disabilities into everyday business operations is found in the Business Profile "Transforming Workplace Accommodations at IBM." For most small organizations today, this process is informal. An example of how a small organization, such as an individual hardware store, can accommodate an employee with a disability is shown in the Business Profile "Accommodating Employees With Disabilities at The Home Depot." Although The Home Depot is

a large employer, each individual store accommodates its employees independently. The process used in this organization can be tailored to suit a small organization.

INFORMING EMPLOYEES OF SUPPORT

Requirement: Section 25

- (1) Every employer shall inform its employees of its policies used to support its employees with disabilities, including, but not limited to, policies on the provision of job accommodations that take into account an employee's accessibility needs due to disability.
- (2) Employers shall provide the information required under this section to new employees as soon as practicable after they begin their employment.
- (3) Employers shall provide updated information to [their] employees whenever there is a change to existing policies on the provision of job accommodations that take into account an employee's accessibility needs due to disability.

Source: O. Reg. 191/11, s. 25.

Meeting the Requirement

Employers can meet this requirement by proactively disseminating information regarding the policies they have in place on accommodations and accessibility. An effective communication strategy incorporates some of the following elements:

- A variety of communication methods and touch points, such as posters, all-staff e-mails, lunch and learns, town hall meetings, Intranet pages, and brochures.
- Information that is in clear, easy-to-understand language. See Tools for Writers:
 Plain Language (www.noslangues-ourlanguages.gc.ca/decouvrir-discover/
 outils-tools/oar-wt-eng.html) for a variety of resources to assist in writing clear
 communications.
- Feedback from a test audience to determine if the information being provided is clear and understandable.

Employers should provide information on policies that support employees with disabilities to new employees as soon as possible and to all employees on a timely basis, and make them aware of any revisions or adjustments to policies on an ongoing basis. Regular and timely communications about these policies are relevant to all employees in an organization, as people can acquire a disability at any point in their life.

ACCESSIBLE FORMATS AND COMMUNICATION SUPPORTS FOR FMPI OYFES

Requirement: Section 26

- (1) In addition to its obligation under Section 12, where an employee with a disability so requests it, every employer shall consult with the employee to provide or arrange for the provision of accessible formats and communication supports for,
 - (a) information that is needed in order to perform the employee's job; and
 - (b) information that is generally available to employees in the workplace.
- (2) The employer shall consult with the employee making the request in determining the suitability of an accessible format or communication support. Source: O. Reg. 191/11, s. 26.

Meeting the Requirement

Employers must consult with the employee with a disability to determine the most appropriate accessible format or communication support. Any plans for alternative or accessible communication should be included in the employee's individual accommodation plan.

Tips and Good Practices for Providing Accessible Formats and Communication Supports

Employers need to give employees information that they need to perform their job, and information that is generally available to employees in the workplace in a format that they can easily access and understand. For some employees with disabilities, this might mean alternative formats. But the employee with a disability is often the best resource for determining how this can be accomplished efficiently. Examples of accessible formats are:

- text-to-speech versions;
- · Braille;
- large print;
- · accessible PDFs;

- plain language versions;
- closed-captioning for videos.

The employer, however, has the flexibility to decide on the most appropriate accessible formats or communication supports for the employee. The format chosen will depend on both the needs of the employee and the capacity of the employer to provide the support. The employer can use feedback from a test audience to determine if the information being provided is clear and understandable.

WORKPLACE EMERGENCY RESPONSE INFORMATION

Requirement: Section 27

- (1) Every employer shall provide individualized workplace emergency response information to employees who have a disability, if the disability is such that the individualized information is necessary and the employer is aware of the need for accommodation due to the employee's disability.
- (2) If an employee who receives individualized workplace emergency response information requires assistance and with the employee's consent, the employer shall provide the workplace emergency response information to the person designated by the employer to provide assistance to the employee.
- (3) Employers shall provide the information required under this section as soon as practicable after the employer becomes aware of the need for accommodation due to the employee's disability.
- (4) Every employer shall review the individualized workplace emergency response information,
 - (a) when the employee moves to a different location in the organization;
 - (b) when the employee's overall accommodations, needs or plans are reviewed; and
 - (c) when the employer reviews its general emergency response policies.

Source: O. Reg. 191/11, s. 27.

Meeting the Requirement

Employers should consult with the employee with a disability about the type of assistance required during a workplace emergency. Employers can follow the written accommodation process to craft an emergency response plan and then include it in the employee's individual accommodation plan.

Tips and Good Practices for Providing Workplace Emergency Response Information

Matching Emergency Response Measures to the Employee's Needs

An employee might require assistance during an emergency due to a temporary or permanent disability. For example, an organization may use an audible alarm, which cannot be heard by an employee with hearing loss, to signal the need to evacuate a building. In this instance, the manager and the employee would discuss evacuation and other emergency situations and collaboratively come up with an appropriate response. This workplace emergency response information would then be written up formally, and included in the employee's individual accommodation plan, if applicable.

As well, employees with disabilities may face new barriers during an emergency. For example, elevators may not function. It may be prudent for the employer to conduct a workplace analysis to identify these potential hazards before an emergency occurs. Appendix A.9 includes a sample worksheet that employers can use to identify these potential barriers and alternative emergency response measures. Appendix A.10 provides a sample individualized employee emergency response information form.

Asking All Employees About Their Need for Assistance

Employers are also required to provide individualized workplace emergency assistance to employees with temporary disabilities (e.g., an employee who has broken her leg and may require assistance to evacuate the building quickly).¹⁷ It might be very difficult for organizations to identify all of their employees requiring assistance, so it is a good idea for them to ask all of their employees if they need help in an emergency. An employer could do this in an

¹⁷ Ontario Ministry of Community and Social Services, *Providing Emergency Response Information*.

all-staff memorandum and during new employee orientations. It is important to reassure employees that they do not have to reveal the details of their medical condition or disability; they need to provide information only about the kind of help or accommodation needed in an emergency.

Specifying Appropriate Accommodation and Having a Backup Plan

In specific instances, the most appropriate accommodation during an emergency may be to have a co-worker assist the employee with a disability. For example, an employee with an anxiety disorder may become anxious during an emergency and have difficulty following evacuation procedures. An appropriate accommodation might be to ask a co-worker to partner with the employee during an emergency so that they leave the building together. The employer must also have a backup plan, in case the co-worker is out of the office when an emergency evacuation occurs.

In such a situation, the manager needs the employee's consent to share this personal information with a co-worker so that the accommodation can be implemented. If the employee does not consent to share the information, the employer needs to find another accommodation measure that will work.

As indicated above, the employer must also review the individualized workplace emergency response information in the situations listed in section 27(4) of the Employment Standard.



Tips for Small Business

About Accommodation Requirements

Some organizations have rigorous processes in place to accommodate employees with disabilities. Under the Employment Standard, small businesses are not required to document an accommodation process, although they still have to accommodate employees with disabilities upon request.

In smaller organizations, owners or managers are more often involved in the everyday activities of their employees and may be more aware of any challenges that need to be addressed. As a good practice, small business owners may want to implement a simple process (such as the one described below) for accommodating employees with disabilities.

Recognizing the Need for Accommodation

In a small business environment, an employee can often talk directly to the owner or manager about a workplace challenge. This phase should allow the employee with a disability and the employer to work together to figure out an accommodation that will address a particular issue. After all, an employee knows her own needs best and may provide practical solutions to challenges. In more complex situations, the small business owner may want to consult with an expert about appropriate accommodation measures that are also cost-effective. Appendix B provides a list of resources for employers.

Implementing, Monitoring, and Reviewing the Accommodation Plan

Once the employee and the employer have agreed on an appropriate accommodation measure, it should be implemented in a timely manner. If the cost of the accommodation is an issue, there are government and community organizations that may be able to help. (See Appendix B.) Once the accommodation has been put into place, the employer should review it regularly with the employee to determine whether:

 the accommodation measure is appropriate and overcomes the workplace challenge;

- the nature of the disability has changed, requiring a different measure;
- the workplace has changed, creating new challenges for the employee.



Business Profile

Transforming Workplace Accommodations at IBM

IBM is one of the largest global information technology companies, with 431,212 employees worldwide.¹⁸ It has a long history of creating an inclusive work environment for people with disabilities. The organization hired its first employee with a disability in 1914¹⁹ and, since then, has won numerous awards and has been recognized publicly for its support of employees with disabilities.²⁰ IBM's commitment in this area is not just a philosophy; it is a business imperative.²¹

At IBM, senior management firmly believe that workplace accommodations allow employees to be competitively productive, regardless of their physical, mental, or cognitive abilities. ²² The organization has implemented an accommodation process worldwide to ensure that all of its employees with disabilities can be successful in their careers. IBM's accommodation process is illustrated in Exhibit 4 on the next page.

Identifying the Need for Accommodation

Senior leaders were concerned that, due to the organization's global and very mobile workforce, it would be difficult for IBM's well-being officers, physiotherapists, and nurses to effectively manage all of the employees' accommodation issues. To resolve this potential problem,

- 18 IBM, About IBM.
- 19 Leotta, "Profiles in Excellence."
- 20 IBM, Awards and Recognition.
- 21 Leotta, "Profiles in Excellence."
- 22 All information about IBM's accommodation process is from Yves Veulliet (Global Disability and Inclusion Program Manager, Human Resources). Interview by Jane Vellone, March 16, 2012.

Exhibit 4

Accommodation Process at IBM: Using the Online Portal

ACTIVE REQUEST

Draft	Initial Team	Assessing	Acquiring	Evaluating	Closed
Request	Formation	Needs	Solutions	Solutions	Request
User chooses reason, describes problem. Optional: add draft solutions from catalog	Request admin reviews request and modifies default staff assignments suggested by system. Note: team can be modified at any time. Team membership grants access rights.	Solutions added to request from catalog. Each solution is reviewed, discussed, and approved or rejected.	Solutions are ordered, delivered, installed and configured. Request administrator updates progress of each solution in system.	Employee with disability uses/evaluates, provides feedback. Each solution is dispositioned. Inadequate solutions return processes to assessing needs.	When all needs are met, request administrator closes request. All team members lose access except employee with disability and process admin (super user).

SOLUTION WAS NOT ADEQUATE

Source: IBM Research, Human Ability and Accessibility Center, "Transforming Workplace Accommodation."

the organization created an online tool (IBM's Accessible Workplace Connection Tool) that is integrated into every employee's Career and Life intranet portal.

The tool allows any employee within IBM's global workforce to make a request for an accommodation directly to the request administrator. The employee can initiate and direct the accommodation process by choosing the option *Get accommodation for the first time* from a simple drop-down menu.²³ The system then directs him through the process of requesting the accommodation.

²³ IBM Research, Human Ability and Accessibility Center, "Transforming Workplace Accommodation," 14.

If the employee is aware of a potential accommodation measure that could address the need, he can use the portal to specify this solution. If he is unsure of the best accommodation to suggest, a robust catalogue of accommodation measures is available through the portal to assist the employee to identify potential solutions.

Gathering Relevant Information and Assessing Needs

IBM's Accessible Workplace Connection request administrator receives the employee's request from the portal. The administrator ensures that the appropriate accommodation is identified, even if the employee does not enter one through the portal, and that it is procured.

If required, the administrator will ask for medical information about the employee's functional limitations: Only the health specialists (e.g., doctor, nurse) will be able to access this information. The administrator ensures that the employee's electronic medical records are kept secure. If able to provide proof of need of an accommodation without an official doctor's note, the employee will still receive assistance.

If required, the administrator will also assign a team to collaborate directly with the employee to address accommodation issues. This team can comprise a well-being officer, a facilities manager, a physiotherapist, and a nurse, among others. In more complex situations, the employee's manager may be invited to participate, if the employee is comfortable with this.

Implementing, Monitoring, and Reviewing the Accommodation Plan

Once implemented, the accommodation continues to be monitored and reviewed to ensure that it is an adequate and appropriate solution to the workplace challenge encountered by the employee with a disability. Once again, the employee has control of this phase of the process. An employee can use the Accessible Workplace Connection Tool at any time to:

- request or update an accommodation because her disability has changed;
- request or update an accommodation because her work environment has changed;

- request an improvement to an accommodation to enhance productivity;
- request supplies or accessories for an existing accommodation;
- renew or extend an accommodation;
- get help with a new workplace accessibility or accommodation problem.²⁴

When the accommodation administrator receives the update, the accommodation process is reinitiated.

Advice for Others

Senior management at IBM emphasize that providing appropriate accommodations to employees with disabilities is key to creating an excellent work climate. Employees who are accommodated feel included and valued. They become aware that their needs are not a burden—that the organization is there to assist them, and that it has the tools to do so.

The first step in accommodating an employee with a disability, however, is to consult with that employee. Employees with disabilities are the best source of information on the challenges that they personally encounter in their workplaces and on which measures might help remove barriers. Employers should not assume that they can identify the most appropriate accommodation without this consultation process.



Business Profile

Accommodating Employees With Disabilities at The Home Depot

The Home Depot Canada operates 180 home improvement stores across Canada²⁵ and has over 27,000 full- and part-time employees.²⁶ At The Home Depot, senior leaders believe that their employees are their greatest competitive advantage and they endeavour to attract,

- 24 Ibid.
- 25 The Home Depot, Company Information: Our Company.
- 26 The Home Depot, Company Information: Our Associates.

engage, and retain a productive and diverse workforce.²⁷ In particular, the organization frequently hires people with disabilities and it includes employees with disabilities in its advertisements, which work as a marketing and recruitment tool.²⁸

When an employee with a disability requires an accommodation,²⁹ store managers simply consider this as an ordinary cost of doing business. The corporate head office has not set up a centralized budget to cover the cost of accommodations. If any funds are required to provide an accommodation, they come from the individual store's operating budget. Although The Home Depot does not yet have a formal policy for providing accommodations to employees with disabilities, store managers all follow the same basic steps during the accommodation process.

Identifying the Need for Accommodation

The accommodation process is initiated when an employee with a disability goes to his manager with a request for an accommodation. If the accommodation measure is evident and simple, it is implemented right away. If it is more complex, the employee's manager, the store manager, and the employee collaborate to find a potential solution.

If a store requires additional assistance to find or implement an appropriate accommodation, the store manager can contact The Home Depot district human resources (HR) manager. The district HR manager may suggest an accommodation or, if needed, ask for assistance from the corporate head office. Furthermore, since The Home Depot Canada is a subsidiary of a much larger U.S. parent company, the district HR manager can also ask for advice from the parent company. The organization has also used third-party community or government organizations to find appropriate accommodation measures and help implement them.

- 27 Ibid.
- 28 MANILA Consulting Group, Inc., Employer Perspectives, 12.
- 29 All information about The Home Depot's accommodation process is from Deborah Berwick (Manager, Organizational Effectiveness, Diversity and Inclusion). Interview by Jane Vellone and Louise Chénier, March 22, 2012.

Monitoring and Reviewing the Accommodation

Once an accommodation has been implemented, the employee and her manager review the measure to ensure that it is effective. Managers are asked to follow up with an employee with a disability within the first three months of implementation of an accommodation and then on an annual basis. The managers often review the effectiveness of the accommodation with the employee during the performance management process.

Advice for Others

Deborah Berwick (Manager, Organizational Effectiveness, Diversity and Inclusion at The Home Depot Canada) emphasizes that, while they may take time to implement, many accommodation measures are not very expensive. For example, an employee with a physical disability was hired as a millwork sales associate at one of The Home Depot stores. The employee, who used a wheelchair, needed the stand-up desk in the millwork department to be switched to a lower model that would accommodate a wheelchair.

The accommodation took more than a month to implement because the department manager had to request funds to start the work and the maintenance team had to allocate time and resources to make the change. However, the employee was able to work and be productive during this time because the department manager changed his duties temporarily so that he could work on the store floor.

Some of this time was also spent training the employee for his new position. Berwick's advice to small employers is to be creative when managing an accommodation issue to ensure that the employee feels respected and valued.



Business Profile

Accommodation at The City of Ottawa

The City of Ottawa was founded in 1855 and provides a wide range of municipal programs and services that over 900,000 residents rely on every day. These include waste collection, community and social services, parks and recreation, public health, and transit, to name a few. After years of a standardized approach to accommodation, the City now uses an "employee and manager-led" approach. This means that the individual needs of an employee are considered on a case-by-case basis. Managers and supervisors receive training from human resources staff to enable them to better understand the duty to accommodate, including how to have conversations with employees and how to create accommodation plans.

In most cases, the process of accommodation begins when an employee identifies a need and submits documentation outlining his required accommodation. A manager, who sees that an employee is having difficulty completing work or being at work, is encouraged to discuss this with the employee, and ask if an accommodation may be required.

If a manager requires further information to better understand the needs of the employee, the City may request a third-party assessment to further determine the employee's functional abilities. When creating an accommodation plan, the manager will consider the employee's functional abilities and the specific requirements of the position. The accommodation plan is then documented and signed by both the manager and the employee. Some accommodations that are frequently used by the City of Ottawa are:

- flexibility in start and end times;
- part-time shifts or more breaks throughout the day;
- exchanging minor tasks with other employees;
- assistive devices and different ergonomic configurations of workspaces.

³⁰ All information about the City of Ottawa's accommodation process is from Rachel Lefebvre (Program Manager, Employee Health and Wellness, the City of Ottawa). Presentation at ADO Workshop on November 27, 2014.

The City regards workplace accommodation as "a means of enhancing an individual's abilities while ensuring operational requirements are met." If the employee and/or manager find that the agreed-upon accommodation plan is not working, the appropriate adjustments will be made. The City's enhanced accommodation process is meant to foster a supportive environment where employees feel comfortable discussing their needs.

CHAPTER 5

The Return-to-Work Process

Accessibility Standard for Employment Requirements Related to the Return-to-Work Process

Section 29

All employers, with some exceptions, are required to develop and have in place a return-to-work (RTW) process for employees returning to work following a disability-related absence.

> See page 80

Large employers must document an employee's RTW process and include the details in the employee's individual accommodation plan, as per section 28.

> See page 80

Absenteeism due to illness or disability is very costly to organizations and is one of the most difficult human resources challenges facing employers today. In 2012, the Canadian economy experienced a direct cost of approximately \$16.6 billion because of absenteeism.¹ Over time, absenteeism rates have remained fairly consistent in Canada.² Therefore, processes that facilitate the early and sustainable return to work (RTW) of employees who experience a temporary or permanent disability are a win-win for everyone.

Employees who have to take a disability leave during their career face significant challenges returning to work—especially if their disability prevents them from returning to their previous position. An RTW process can make it easier for employees to return to work in a timely manner.

The Accessibility Standard for Employment (Employment Standard) recognizes this by requiring Ontario employers, except private and non-profit organizations with fewer than 50 employees, to develop a written RTW process for employees who have been absent from work because of a disability-related issue and who require an accommodation to return to work. This information should be included in the employee's individual accommodation plan.

This chapter presents the requirement that deals with the RTW process under the Employment Standard. It outlines an approach that employers can take to support employees returning to work from a disability leave and offers tips, good practice examples, and case studies related to the RTW process.

¹ The Conference Board of Canada, *Missing in Action: Absenteeism Trends in Canadian Organizations*, 1.

² Ibid., 3.

RETURN TO WORK

Requirement: Section 29

- (1) Every employer, other than an employer that is a small organization,
 - (a) shall develop and have in place a return-to-work process for its employees who have been absent from work due to a disability and require disability-related accommodations in order to return to work; and
 - (b) shall document the process.
- (2) The return-to-work process shall,
 - (a) outline the steps the employer will take to facilitate the return to work of employees who were absent because their disability required them to be away from work; and
 - (b) use documented individual accommodation plans, as described in section 28, as part of the process.
- (3) The return-to-work process referenced in this section does not replace or override any other return-to-work process created by or under any other statute. Source: O. Reg. 191/11, s. 29.

Meeting The Requirement

Employers, other than small employers, have to develop a process for supporting employees returning to work after a disability-related leave of absence. This process must outline the steps that the employer will take to help an employee return to her job when she has been on a leave of absence due to a disability and requires an accommodation to return to work successfully.

As well, if an employee requires an accommodation to return to work after a disability leave, the employer must develop an individual accommodation plan for the employee. These plans are discussed in more detail in Chapter 4.

If an employee's injury or illness is covered by the *Workplace Safety and Insurance Act*, 1997 or any other statute, the return-to-work processes detailed in these statutes continue to apply.

Considerations for Developing a Successful Return-to-Work Process

As a good practice, an employer and an employee who is away from the workplace due to a disability-related leave can work together to determine and implement a successful return-to-work process.

The process described in the following section is a suggested approach to support an employee returning to the workplace after a disability-related leave. It highlights specific steps that the employer, the returning employee, and other stakeholders can take to ensure the successful reintegration of an individual employee into the workplace. These steps are summarized in Exhibit 5. Appendix A.12 provides a sample of a written RTW process.

Step 1. Initiating the Return-to-Work Process

This first step in the RTW process is essential to ensure a successful and timely return to work for an employee on a disability-related leave. All key workplace stakeholders—including the supervisor, the Workplace Safety and Insurance Board (WSIB) (if applicable), and the RTW coordinator—must be informed that the employee has taken a leave of absence due to his disability. The employee can then be offered the supportive programs and resources available in the workplace to assist him to return to work in a timely and safe manner.

Step 2. Making and Maintaining Contact With the Employee on Leave

Trust must exist between the employee and the employer for the RTW process to succeed. Immediate and supportive contact with an employee who has had to leave work due to a temporary, permanent, or episodic disability lays the foundation for that trust.

Exhibit 5

The Return-to-Work Process



• Employee takes a leave of absence due to illness, injury, or disability

If the injury or disability is not work-related:

- · employee reports the injury or disability to his supervisor or human resources
- · information is sent to the RTW coordinator

Step 2. Making and maintaining contact with the employee on leave

RTW coordinator:

- · maintains regular contact with the employee
- provides the employee with return-to-work information
- helps resolve any problems with treatment, if asked by the employee
- monitors the employee's progress until he is fit for work

Employee:

- · gets and follows appropriate medical treatment
- · updates the RTW coordinator with his progress
- provides the treating physician with return-towork information

Manager:

- · ensures work practices are safe for returning employee
- · assists RTW coordinator with identifying accommodation
- assists RTW coordinator with analyzing the demands of each job task

Health care provider:

- provides appropriate and effective treatment to the employee
- provides required information on the employee's functional abilities to the RTW coordinator

Step 3. Developing a return-to-work plan When the employee is fit to return to work, the employee, the manager, the RTW coordinator, and the health care provider (if needed) collaborate to develop a formal return-to-work plan that is included in the employee's accommodation plan, if applicable

If the employee has *no residual functional limitations*: regular position, no accommodation is required

If the employee has temporary functional limitations: temporary modified work, accommodation, or an alternative position

If the employee has *lasting functional limitations*: permanent accommodation or permanent reassignment

Step 4. Monitoring and evaluating the return-to-work process

Employee, supervisor, and RTW coordinator monitor and review the return-to-work process regularly until the process is complete

If the employee encounters challenges

Source: The Conference Board of Canada.

With the employee's consent, the RTW coordinator can establish a contact schedule with an employee who is away from work due to a disability. The purpose of these calls is to:

- find out whether the employee requires assistance or information;
- remind the employee of the supportive programs and practices available to her;
- ensure that she is receiving the treatment needed;
- provide reassurance about co-workers' care and concern.³

Regular contact also helps the employee retain relationships and a connection with the workplace. During these regular contacts, an RTW coordinator can begin to explore how he can assist the worker to return to work quickly and effectively. However, the employee's health must be protected at all times.

The contact can be maintained by telephone, voice messages, e-mails, or other media, and should be based on the employee's condition and preferences.⁴ The contacts should be seen by the employee as a caring gesture, not as a push to return to work.

As one employee with a mental health disability, who was on a leave due to a physical injury, stated:

[My manager] ... would call me every week and ask how I was doing, how my hand was healing. A couple of times he asked if I was on my meds. I guess he might have noticed I wasn't because I had been working for him for a while. It made me feel appreciated, that he actually cared to find out how I was doing mentally as well as physically. It was actually very, very nice of him. He would call every week just to ask me how I was.

This is why manager education and training is so important.

³ National Institute of Disability Management and Research, *Disability Management in the Workplace*. 53.

⁴ Thorpe and Chénier, Building Mentally Healthy Workplaces, 23.

Supporting Treatment and Rehabilitation

During these regular contacts, an employee might express concerns about her medical treatment, rehabilitation, or ability to return to work. The RTW coordinator, with the employee's permission, can work with the treating physician or health care providers to resolve the problems.⁵ In many cases, this will address the employee's concerns and allow her to focus on recovery. The RTW coordinator can also liaise with managers, the employee's colleagues, and union representatives to ensure the employee is supported throughout the RTW process.

Evaluating the Employee's Functional Capacity

When an employee has been away from work on a disability leave, the RTW coordinator can ask her to have the doctor fill out a functional capacity assessment form. This form is not meant to indicate that the employee is fit to return to work. Instead, it provides information about the employee's current abilities and restrictions. This information can then be used to compare the job demands with the employee's capabilities as she returns to work from a disability leave.

This form is usually based on a physical demand analysis. In specific cases, it may also include cognitive and psychological assessments. Although these are less frequent, they can help identify any physical, psychological, or social issues that could prevent the employee's timely return to work.⁶ Appendix A.4 and Appendix A.5 provide examples of functional capacity assessment forms.

Step 3. Developing a Return-to-Work Plan

Not every employee who returns to work after a disability leave requires a complex RTW plan. Often, an employee will have minimal requirements for accommodation that can be easily met by the employer and can be documented in a very simple individual accommodation plan. When an RTW process is more complex, a more detailed

- 5 National Institute of Disability Management and Research, *Disability Management in the Workplace*, 55.
- 6 Ibid., 57.

document—one that describes the series of steps that will be taken so that the employee can return to the workplace—can be created and included in the individual accommodation plan. See Appendix A.13 for a sample return-to-work plan.

Consider including two categories of activity in the plan—accommodation and service coordination:

- Accommodation involves steps that modify the workplace so that it better
 fits the physical, intellectual, or psychosocial capabilities of the employee
 returning to work. It might include the use of specialized equipment and
 assistive devices, or modifications to job tasks. For more information on
 accommodations, see Chapter 4.
- Service coordination includes identifying and providing services that will
 assist the employee in his return to work. Examples include referring
 him to a support group or providing an employee—who has encountered
 financial problems because of his disability—with information about
 financial counselling and support services within the community.⁷

Ideally, the RTW plan is developed collaboratively by the employee returning to work and the RTW coordinator or manager. Without the employee's full participation and agreement, a successful return to work can be compromised. Through communication with the various stakeholders, the RTW coordinator can identify the workplace resources and services that are required for the employee to return to work in a timely and sustainable manner.

Planning meetings can involve:

- the worker;
- the RTW coordinator;
- the manager;
- the union representative (if applicable);
- the insurance provider's representative;
- other stakeholders.⁸
- 7 Ibid.
- 8 Ibid., 69.

As an employee with a mental health disability stated:

When I went on stress leave, it felt like a really disjointed experience because it was just not well organized When everyone is talking and on the same page, then things are easier. And when people come together, the more ideas tend to be generated about what can be done or what strategies can be used.

If an employee's medical details need to be discussed at the planning meetings, the worker must first give informed consent. The RTW coordinator must ensure that the employee's personal information remains confidential.

Step 4. Monitoring and Evaluating the Return-to-Work Process

When an employee returns to work, the RTW coordinator and the manager should monitor her progress carefully. In her enthusiasm at being back at work, a returning employee can often push herself too hard. An employee must feel comfortable discussing any challenges she encounters on the job with the RTW coordinator and the doctor so that the work plan can be modified if there is a risk of relapse or injury. In some situations, once the employee is back in the workplace, it may become evident that she is not ready to return to work and will have to go back on leave. The RTW process should offer enough flexibility for this possible outcome.

Once the return to work has been completed, the employee, the RTW coordinator, and the other stakeholders should meet to discuss the outcome of the process. Success will be defined and experienced differently for each employee. It may mean that he has returned to all pre-leave duties or that he is now able to carry out all of the duties of a new position.

9 Ibid.

During this step, it is also useful to assess the employee's experience during the RTW process and to identify any problems she encountered. This allows the RTW coordinator to refine and modify the RTW process to ensure that it effectively supports the employee who has been on leave. Generally, an individual's return to work is considered durable after a six-month period.¹⁰

See the Business Profile "Returning to an Inclusive Work Environment at KPMG" for an example of how a large organization has supported its employees who have returned to work from a disability leave.

Tips and Good Practices for Return-to-Work Processes

Making It Easy for Employees to Return to Work

One way to simplify the implementation of an RTW process for a disability-related leave is to take advantage of any existing RTW process for occupational injury and illness. Here are six practices an organization can follow to support a solid and effective RTW process:

- securing senior management support;
- · identifying a coordinator;
- · completing a profile of the workplace;
- performing a job task analysis;
- identifying RTW options;
- providing educational sessions to employees and managers.

Securing Senior Management Support

Leadership from the top is essential. Without visible support, the implementation of any workplace initiative is challenging. In unionized environments, it is also helpful to have the support of senior union representatives. To demonstrate their support for an RTW program, senior leaders can:

10 Ibid., 80.

- ensure that sufficient resources (both human and budgetary) are allocated to the program;
- provide workplace accommodations to remove potential barriers to an employee's return to work;
- provide assistance to the program development team, as needed;
- show visible support for employees returning to work from a disability leave.¹¹

Identifying a Coordinator

The RTW coordinator is the main contact for all key stakeholders during an employee's return to work after a disability leave. (See "Roles and Responsibilities of Key Stakeholders During the RTW Process.") This responsibility can be assigned to an existing employee, or a new position can be created. The coordinator should be someone who:

- is objective and qualified (through training) to carry out the duties of the position;
- has the respect of senior leaders, front line managers, and union representatives.

Roles and Responsibilities of Key Stakeholders During the RTW Process

Many individuals are involved in developing and implementing an RTW plan. The roles and responsibilities of some of these key stakeholders are listed below. Once again, these are not specific requirements under the Employment Standard, but suggestions to help employers support an employee through the RTW process.

The Employee

The employee returning to work after a disability leave should be an active participant in the development of the RTW plan. The employee can:

11 New Brunswick Workplace Health, Safety and Compensation Commission, *Workplace Disability Management*, 6.

- report the need for a disability leave as soon as possible, to obtain assistance and start the RTW process;
- contribute to the development of the RTW plan;
- · follow the recommendations of the health care providers;
- take personal responsibility for maintaining his physical and mental health;
- advise the RTW coordinator and manager immediately if he encounters challenges during the RTW process.¹²

The RTW Coordinator

The RTW coordinator is the main contact person for all stakeholders during the RTW process. During the process, the RTW coordinator can:

- assist the employee on leave in applying for benefits or obtaining medical assistance;
- collaborate with the employee to develop the RTW plan;
- liaise with managers, the employee's colleagues, union representatives, and health care providers to ensure that the employee is supported during the RTW process.

As well, the RTW coordinator can:

- assist senior leaders to draft the organization's RTW policies and procedures;
- monitor and evaluate the RTW program.¹³

The Manager

The relationship between the returning employee and the front line manager is critical in ensuring that the RTW process is successful. An employee who returns to work after a disability leave must feel comfortable discussing any challenges she encounters on the job with her manager so that the work plan can be modified if and as needed, especially if there is a risk of relapse or injury. The manager must create a relationship based on trust and respect. During the RTW process, a manager should:

- monitor to ensure that work practices are safe for the employee who is returning to work:
- 12 National Institute of Disability Management and Research, Code of Practice, 20.
- 13 National Institute of Disability Management and Research, *Disability Management in the Workplace*, 42.

- help the RTW coordinator identify work options or accommodations that might assist the employee;
- work with the RTW coordinator to analyze the overall demands of each job task.¹⁴

The Health Care Provider

Supportive health care providers can be essential to an employee's successful return to work. They can:

- · discuss the job description with the employee to explore RTW options;
- complete the functional capacity assessment forms thoroughly, identifying job demands that might cause an employee to relapse or get reinjured;
- suggest modifications to tasks or accommodations that could lessen strain on the employee.¹⁵

The Union Representative

The union representative is an advocate for the employee in the workplace. He can:

- · provide visible support for the program;
- · help identify RTW job options;
- support the employee during the RTW process.¹⁶

Completing a Profile of the Workplace

An analysis of the workplace can help an employer understand past RTW and disability management practices. This analysis can include:

- the organization's past approach to returning employees to work after a disability leave;
- the types of supportive practices and programs currently in place to assist employees returning to work after a disability leave;

¹⁴ National Institute of Disability Management and Research, Code of Practice, 21.

¹⁵ Ibid., 22.

¹⁶ Ibid., 21.

- disability statistics including, among other factors:
 - the annual number of disability leaves and the number of employees involved,
 - the nature of the disability leaves,
 - the number of workdays lost due to disability,
 - the number of short- or long-term disability leaves filed.¹⁷

Then, based on the findings of the workplace analysis, the employer or appointed RTW coordinator can determine the types of work duties that will most likely need to be accommodated. In addition, this information can be used to implement prevention measures and establish a baseline for measuring the RTW program's success.

Performing a Job Task Analysis

A complete organizational job task analysis involves the collection of detailed information on all jobs within the organization. This allows the employer to build a job inventory and compare job requirements with the capabilities of an employee returning to work from a disability leave. This information is critical when developing an RTW plan for an employee.

Appendix A.11 presents an example of a job task analysis form. These forms allow for the systematic and organized collection of information on individual jobs, including:

- · essential job functions;
- · work hours and schedule;
- equipment used to do the job;
- environmental conditions to which employees are exposed;
- duration and frequency of tasks;
- modifications or accommodations available for the task.¹⁸

¹⁷ New Brunswick Workplace Health, Safety and Compensation Commission, *Workplace Disability Management*, 7.

¹⁸ Ibid., 8-9.

Any individual with basic training in job task analysis (e.g., the RTW coordinator) can undertake this step. However, when more comprehensive information is required, such as during a complex RTW situation, a more formal analysis may be carried out by a qualified professional (e.g., occupational health nurse or occupational therapist). It is important, however, for employees to participate in their own job task analysis, since they are the most knowledgeable about their own positions and capabilities.

Job task analyses and workplace profiles, as well as other documents, should, as a best practice, be kept by human resources, which can play a coordinating role in the RTW process. These files should be kept separate from an employee's HR file.

Identifying RTW Options

The primary goal, if possible, is to return the employee to the position held prior to the disability leave. The RTW coordinator should collaborate with the employee and manager to develop a RTW plan. At a minimum, the duties assigned should be productive and meaningful, and should emphasize capabilities—not limitations.

The job task analysis can be used to identify suitable job accommodations, if they are required. These can include:

- modified work hours or schedule;
- · assistive devices;
- job modifications.

The RTW options offered to the employee should be prioritized, beginning with the options that:

- pose minimal RTW barriers;
- require the least adjustment by the employee;
- require the fewest employer interventions.¹⁹

¹⁹ National Institute of Disability Management and Research, *Disability Management in the Workplace*, 70.

For a summary of the potential RTW options, see "Return-to-Work Options."

Return-to-Work Options

An employee returning to work after a disability leave may not require any accommodation. In this situation, he would return to work for the same employer, in the same position—full duties, full hours.

An employee who has temporary or permanent restrictions may return to work for:

- the same employer, in the same position—including transitional RTW options (e.g., gradual hours, temporary job modifications, or temporary use of assistive devices);
- the same employer, temporarily in a different position—full duties, full hours, retraining;
- the same employer, permanently in a different position—full duties, full hours, retraining;
- the same employer, in a different position—including transitional RTW options.

Source: New Brunswick Workplace Health, Safety and Compensation Commission, *Workplace Disability Management*, 11.

Providing Educational Sessions to Employees and Managers

To ensure that employees and their managers are aware of the help they can get in an RTW situation, employers can provide education on the RTW program. Employers can create information packages and sessions that include:

- the benefits of the RTW program;
- the roles and responsibilities of all stakeholders, including the employee and the manager, during the RTW process (see "Roles and Responsibilities of Key Stakeholders During the RTW Process);"
- an overview of the supportive practices and programs in place for employees returning to work;

- the name of and contact information for the RTW coordinator;
- the elements of the RTW process.²⁰

Employees feel more secure when they know that a process has been put in place to support them when they are ill or injured. One employee with a mental health disability said she felt stressed during her return to work:

[My employer] ... seemed to wing it. I got a feeling that I was the only person in the world that ever had this problem and that they didn't know how to deal with me. I didn't get a sense from them that they had experience and that they knew how to take care of the matter ... they were just making up the rules as they were going so there wasn't a clear path.

The educational packages and sessions inform employees and managers that a clear path does exist during the RTW process.



Tips for Small Business

About Return-to-Work Requirements

Under the *Ontario Human Rights Code*, all employers are required to accommodate the needs of employees with disabilities who are returning to work, up to the point of undue hardship. Under the Employment Standard, however, small employers (those with fewer than 50 employees) are not required to develop and document the RTW process for employees who have been on a disability-related leave. Nor are they required to document individuals' RTW plans.

Nevertheless, small employers who would like to promote the successful return to work of employees returning from a disability-related leave may want to establish a more formal process. The RTW process will also depend on whether the employees receive short- or long-term disability insurance.

²⁰ New Brunswick Workplace Health, Safety and Compensation Commission, Workplace Disability Management, 11.

In small organizations where employees receive disability leave insurance:

- the benefits provider can assign a nurse case manager as the RTW coordinator;
- the nurse case manager supports the employee through the process and deals with the health care provider;
- the small business owner or manager can keep in contact with the employee on leave to show interest in the employee's health.

In small organizations that do not offer disability leave insurance to their employees, the business owner or manager can collaborate directly with the employee and the health care provider to ensure that the employee returns to work in a timely and safe manner. This may cause tension during the discussions, as the health care provider acts as the employee's advocate and may feel uncomfortable disclosing any medical information. The employer needs just enough information about the employee's functional abilities (without knowing the diagnosis) to put the appropriate accommodations in place.

To try to make the process as smooth as possible, the employer can supply the employee with a detailed functional capacity assessment form that can be completed by the health care provider in complex cases. See Appendix A.4 for a sample of a detailed form. Appendix A.5 has a sample of a shorter form that can be used in all other cases.

Once an RTW process has been developed and the employee has returned to work, the employee and the direct supervisor should:

- monitor and review the process regularly;
- identify any unsafe workplace situations or challenges encountered by the returning employee;
- bring these challenges to the attention of the nurse case manager or the health care provider so the RTW process can be modified.



Business Profile

Returning to an Inclusive Work Environment at KPMG

KPMG LLP is a Canadian affiliate of KPMG International, a global network of professional firms providing audit, tax, and advisory services. Member firms operate in 155 countries, with over 155,000 professionals working around the world.²¹ At KPMG, senior management recognizes that the success of the organization depends on how it nurtures talent and provides an environment where people can thrive in both a personal and professional manner.²²

Senior leaders value the diversity of their workforce and believe that this diversity makes the organization stronger and more vibrant, innovative, and responsive to its clients' needs. Employees are hired and promoted based on their professional capabilities, knowledge, and ideas. It is management's belief that, whatever their diverse backgrounds, employees can be successful at KPMG.²³

The Return-to-Work Process at KPMG

This concern for employees' welfare is very evident when an employee returns to work from a disability-related leave. ²⁴ As part of its short-term disability program and long-term disability leaves, KPMG has implemented a gradual return-to-work program/process administered by its disability benefits provider.

- 21 KPMG, About KPMG.
- 22 KPMG, Our Culture.
- 23 KPMG, Diversity and Inclusion.
- 24 All information about KPMG's return-to-work program is from Melanie Kerr (Senior Manager, HR Services), Christine Taveres (Senior Accountant), and Aneesa Bacchus (CHRP, Talent Attraction Manager). Interviews by Jane Vellone, March 29, 2012.

Supporting Treatment and Rehabilitation

The RTW process is initiated when the benefits provider assigns a nurse case manager to an employee on disability leave. The nurse case manager coordinates the process, works with the employee and the health care provider, and ensures that any problems encountered during rehabilitation and treatment are resolved.

Making and Maintaining Contact With the Employee on Leave

During the RTW process, the nurse case manager communicates with the employee when required. Every employee on a disability leave is also assigned a KPMG employee relations services (ERS) advisor who is responsible for keeping in touch with the employee, providing health status updates to the employee's manager, and liaising with both the employee and the manager on the approved RTW plan. The ERS advisor also helps to resolve any workplace issues, such as a need for physical or job modifications prior to an employee returning to work. Contact with the employee is based on the employee's preferences, availability, and/ or needs—the employee is not contacted daily, as the focus of leave is on recovery.

In some circumstances, the manager or team members also get in touch with an employee on disability leave. This depends on the group and on the nature of the leave. The goal is to maintain social contact and make sure that the employee still feels like part of the team. Once again, this is based on the employee's preferences and needs. It is done only if the employee on leave wishes to maintain contact and when it is not contrary to the health care provider's recommendations.

Evaluating the Employee's Functional Capacity and Developing the Return-to-Work Plan

The nurse case manager collaborates with the employee and the treating physician or specialist to develop the graduated RTW plan, addressing the employee's limitations and functional restrictions. KPMG's benefits provider keeps all medical documentation related to the disability leave, maintaining the employee's confidentiality and privacy. Once the graduated RTW plan has been developed, the information is shared with KPMG. The plan includes the type of accommodations required

during the RTW period (e.g., gradual schedule, restrictions or limitations, and assistive equipment). It also provides the employee with required administrative information (e.g., special time codes or information about how the RTW period will impact pay).

The ERS advisor supports the employee's direct manager through the RTW process. The advisor provides the manager with:

- advance notice of the RTW process details;
- the opportunity to provide feedback on the proposed schedule and accommodations;
- additional assistance so that the team is not negatively impacted by the plan.

The manager is also reminded that the employee is not to work overtime and that the ERS advisor needs to be told about any issues that arise during the employee's return to work.

Monitoring and Evaluating the Return-to-Work Process

Once the employee has returned to work, the ERS advisor periodically checks in with the manager to ensure that the process is successful. The employee is reminded to contact either the ERS advisor or the nurse case manager immediately if there are any challenges. If the employee does encounter challenges, changes to the RTW process are made collaboratively: The employee, the treating physician or specialist, and the nurse case manager work together to identify solutions and modify the plan. Occasionally, this may require reinitiating the disability leave. The ERS advisor shares the modified plan with the manager.

Senior leaders at KPMG are very pleased with the success rate of their RTW program. In total, 98 per cent of their RTW processes are successful. They have also assisted individuals who have been on prolonged leave to return to work successfully. The remaining 2 per cent of employees returning from disability leave often require only additional transition time for their return to work, or to go back on medical leave temporarily, with continued support. Finally, KPMG's RTW program has also had a significant impact on employee morale, as employees are aware that the organization will support them and accommodate their needs if they require a medical leave.



Business Profile

Returning to Work After a Disability Leave: The Employee Experience at Cohen Highley

Established in 1974, Cohen Highley is a law firm that provides litigation and legal services to its clients throughout Ontario, from its head offices in London and Sarnia. ²⁵ The leaders and staff at Cohen Highley believe that accessibility allows individuals to reach their full potential. ²⁶ The organization is determined to overcome workplace barriers in order to attract the most talented and engaged workforce and to allow employees to reach their full potential. ²⁷ One area in which the law firm demonstrates this value is during an employee's return to work from a disability leave.

The Return-to-Work Process at Cohen Highley

Cohen Highley²⁸ provides disability leave benefits to all of its employees. When an employee requires an extended leave from work due to a disability, the organization's benefits provider coordinates the employee's leave of absence and return to work. The benefits provider collaborates with the employee's health care provider to ensure a timely and safe return to work.

If an employee takes a short illness- or disability-related leave not covered by the short- or long-term disability insurance, the human resources manager ensures that the employee is accommodated, if required, when he returns to work. Rather than following a formalized process, the HR manager talks with the employee and together they determine whether an accommodation is required. This can include modified hours, working from home, or assistive equipment.

- 25 Cohen Highley, The Firm.
- 26 Cohen Highley, Cohen Highley LLP's Commitment.
- 27 Ibid.
- 28 All information about Cohen Highley's return-to-work process is from Laura M. McKeen (Lawyer and AODA Compliance Officer). Interview by Jane Vellone and Louise Chénier, April 5, 2012.

For example, an employee required knee surgery and was unable to be at the workplace for several weeks after the procedure. The employee and the HR manager implemented a plan where the employee initially worked from home on modified hours. When she physically returned to work, other colleagues helped with job duties that required walking (e.g., colleagues picked up her photocopying). Very few accommodation measures were required for the employee to return to work safely, and those required were not costly. Yet, because the law firm managers accommodated her needs, the employee was able to return to work quickly and meet the demands of a professional litigation practice.

Advice for Others

According to Laura McKeen, a lawyer at Cohen Highley, addressing issues of disability, accommodation, and return to work can raise "red flags" for employers. There is a perception that accommodation will be costly and disruptive for staff and clients, as well as concerns about liability due to a failure by the employer to respond appropriately. This can lead to employers trying to avoid even discussing the options.

McKeen believes, however, that employers need to frame the issues differently: to move from seeing accommodation as disruptive, to seeing it as a way to keep talented employees productive. All employers want their employees to reach their full potential and to offer their best service to the organization's customers or clients. Accommodating an employee's return to work is simply another way of ensuring that he will be able to do his best at work, including maintaining "seamless" service to high-demand clients. The focus should always be on hiring talented individuals. Every successful organization knows that its employees are the reason for its success. When employees are performing professionally, clients receive the best possible service.



Business Profile

Return-to-Work Plans at the City of Ottawa

The City of Ottawa was founded in 1855 and provides a wide range of municipal programs and services that over 900,000 residents rely on every day. These include waste collection, community and social services, parks and recreation, public health, and transit, to name a few.

In 2014, the City shifted from a standardized return-to-work process and began tailoring each approach based on the employee's individual needs.²⁹ During an employee's absence from work, managers are encouraged to have on going dialogue and communication to ensure their employee remains connected to the workplace and is being provided with the support and assistance that is required.

The City has developed a "Workplace Wellness and Productivity Network" on its internal website that provides managers and employees with a wide range of wellness programs and services. Workshops, services, and training can be booked and customized. Topics include work–life balance, managing stress, and nutrition.

Managers and supervisors have received training and have been provided with the required resources to engage in productive and supportive discussions with their employees when they are away from work. This allows ongoing discussion related to the employee's accommodation requirements and to support a safe and early return to work.

When an accommodation appears to be required to support an employees' return to work, a manager will request information about the employee's functional abilities. Based on this information, the manager will provide the necessary workplace accommodations. The manager will create and formally document the return-to-work plan.

²⁹ All information about the City of Ottawa's return-to-work process is from Rachel Lefebvre (Program Manager, Employee Health and Wellness, the City of Ottawa). Presentation at ADO Workshop on November 27, 2014.

By creating individually tailored return-to-work plans, employees are given the tools to be able to effectively leverage their individual abilities and contribute more effectively. This often supports a faster recovery.

CHAPTER 6

Retention

Accessibility Standard for Employment Requirements Related to Retention

Section 30

Employers that use performance management should take into account the accessibility needs of their employees with disabilities.

> See page 104

Section 31

Employers that provide career development and advancement opportunities should take into account the accessibility needs of their employees who have disabilities.

> See page 109

Section 32

Employers that use redeployment should consider the accessibility needs of their employees with disabilities.

> See page 113

Best practice organizations actively encourage employees to stay with them by providing guidance on current performance as well as opportunities for development. An individual with a disability, like any other employee, requires both performance management and career development opportunities to grow and feel valued as a contributing member of an organization.

The Accessibility Standard for Employment (Employment Standard) requires employers to ensure that their performance management and career development, either formal or informal, take into account the accessibility needs of employees with disabilities—but only if the employers use such processes already. This chapter outlines the requirements related to managing and developing employees. It offers tips, good practice examples, and case studies that will help organizations develop and maintain performance management and career development processes that are bias-free, inclusive, and accessible.

PERFORMANCE MANAGEMENT

Requirement: Section 30

- (1) An employer that uses performance management in respect of its employees shall take into account the accessibility needs of employees with disabilities, as well as individual accommodation plans, when using its performance management process in respect of employees with disabilities.
- (2) In this section, "performance management" means activities related to assessing and improving employee performance, productivity, and effectiveness, with the goal of facilitating employee success.

Source: O. Reg. 191/11, s. 30.

Meeting the Requirement

Employers, under the Employment Standard, must review and consider individual accommodation plans or accessibility needs when managing employee performance. If an employer does not engage in performance management, whether formally or informally, then this requirement does not mandate that such a process must be instituted.

Companies that do engage in performance management will find it helpful to review the Accessible Interviewing Checklist in Appendix A.1 to determine whether the format and location of the performance management meeting are accessible. The individual employee's accommodation plan should also be reviewed prior to a performance management session, to ensure that all relevant accommodations are implemented in the session and taken into account in the assessment and discussion.

Busting the Myths About Managing and Retaining People With Disabilities

Myth: If any employees with a disability are not meeting performance standards, it is difficult to discipline or terminate them.

Fact: Termination of employees with disabilities can occur so long as it is done in such a way that complies with the *Ontario Human Rights Code*.¹

Myth: Employers need lower performance standards for employees with disabilities.

Fact: Research has shown that the performance of "employees with disabilities was the same as or better than coworkers" without disabilities.²

Myth: Providing supervision to workers with a disability is difficult.

Fact: Supervising employees with a disability is no more difficult than supervising workers without a disability.³

- 1 Ontario Human Rights Commission, Ending the Employment Relationship.
- 2 Unger, How Do Front-Line Supervisors in Business Perceive the Performance of Workers with Disabilities?
- 3 Hernandez et al., Reflections From Employers on the Disabled Workforce.

Myth: Employees with a disability have higher rates of absenteeism.

Fact: In a 2002 survey, respondents indicated that, on average, employees with disabilities missed less work than employees without disabilities.⁴

Tips and Good Practices for Managing Performance

As a good practice, employers should also be aware of potential barriers and biases in their approach when assessing the performance of a person with a disability.

Differentiating Between Disability- and Performance-Related Issues

When assessing the performance of an employee with a disability, a common area of confusion is differentiating between performance-issues and disability-related issues. For example, an individual with a developmental or intellectual disability may take longer to complete a task (a disability-related issue), but may also be consistently arriving late at work due to sleeping in (a performance-related issue).

The employer should consult with the employee to try to determine whether the challenge is a performance- or disability-related issue. In the example above, arriving late at work may also be disability-related if she is unable to access transportation schedules to determine how to arrive at work on time.

An employment lawyer suggests that employers ask employees soon after being hired if they require any accommodations to meet workplace standards.⁵ One employee with vision loss had a position as a computer salesperson. As he could not see well enough to operate the cash register, other employees were completing this task for him.

- 4 Unger, How Do Front-Line Supervisors in Business Perceive the Performance of Workers with Disabilities?
- 5 Barran, "Commentary: Disabled Workers Not Exempt."

By consulting with the employee, the employer determined that another employee had been entering his own employee identification number on sales made by the individual with vision loss. If the issue had not been discussed with the employee, he may have been inappropriately reprimanded for low sales.

Some employers may be uncomfortable about addressing a performance issue with an employee with a disability. But it is important for them to discuss performance-related issues with all employees. People with disabilities have sometimes been "protected" from helpful feedback and constructive criticism. The result is that they have fewer opportunities to correct their behaviour and to learn on the job.

There are resources available that employers can use to navigate the sometimes subtle distinction between performance- and disability-related issues. For instance, a treating physician or therapist may be able to describe an employee's limitations and capabilities in the work environment based on the employee's disability. The physician or therapist is under no obligation to disclose the nature of the employee's disability, but may be able to provide input into which limitations may affect her job performance.⁶

Functional capacity or psycho-vocational assessments are also useful in providing a more comprehensive picture. (See Appendix A.4.) There are fees associated with these assessments, but they provide a clear diagnosis, an accurate assessment of the level of disability in relation to normal job requirements, and suggestions about accommodations or precautions. For individuals with temporary disabilities, these assessments can also provide recommendations for treatment and a prognosis for full return to work.⁷

- 6 Veiga and others, "Toward Greater Understanding," 83.
- 7 Workplace Safety and Insurance Board, Best Approaches, 4.

Awareness of Managers' Opinions and Attitudes

Employers have to be wary of the possibility that a manager's opinions or attitudes may be influencing the performance assessment of an employee with a disability or that the manager may be making assumptions about a person's ability to perform a task. For example, a manager may feel that an individual with a disability is not suited to the position for which he was hired. As a result, the manager may not make an effort to provide the employee with the same level of guidance and training provided to other employees. The result may be that the employee is unsuccessful in the job—not due to his inability to perform the job, but because he was inadequately trained.

A manager should set clear performance objectives around timing, quality, and priorities to avoid unconscious bias. Clarity will minimize stress for both the employee and the manager, and will help identify specific barriers. Smaller organizations, which may not use performance management processes, can refer to the "Making Goals SMART" for a simple framework they can use to set up and evaluate goals for employees.

Making Goals SMART

Some goals are easier to achieve than are others. If an organization does not clearly identify its expectations, its employees will not know what to do. When setting goals for employees, an organization should make its goals SMART (specific, measurable, attainable, relevant, and time-limited):

Specific—Goals must be as specific as possible and must clearly describe the expected behaviours. For example, the goal "I want you to be friendlier to customers" is vague and open to interpretation. A specific goal, such as "I want you to smile and say hello to every customer who walks through the door," provides the employee with an example of what "friendly" means to the owner or manager.

Measurable—An employer should consider how success will be measured when crafting goals for employees. In the above example, the manager cannot determine whether the employee has smiled at and said hello to every customer unless she is always watching. In this case, the manager may want to set a goal that the employee must receive one positive commendation from a customer each month.

Attainable—Goals should be realistically attainable. Asking an employee to change the attitudes of his co-workers is not realistic, as one individual often has very little control over the opinions or attitudes of others. Staff will disengage and become resentful if they think that a goal is impossible to achieve from the beginning.

Relevant—Goals should be relevant to an employee's position and future development. An employee who works on a manufacturing line should not be asked to improve his customer service interactions if he does not interact with customers.

Time-limited—An employer should set a deadline for achieving the goals, but should consult with the employee to determine a reasonable time frame. If a goal is harder to achieve (e.g., increased sales during a recession), more time should be provided in which to achieve it. The employer should review the goal at the deadline to determine whether it has been achieved. An extension may be warranted if external factors have interfered with the employee's ability to achieve the goal.

CAREER DEVELOPMENT AND ADVANCEMENT

Requirement: Section 31

- (1) An employer that provides career development and advancement to its employees shall take into account the accessibility needs of its employees with disabilities as well as any individual accommodation plans, when providing career development and advancement to its employees with disabilities.
- (2) In this section, "career development and advancement" includes providing additional responsibilities within an employee's current position and the movement of an employee from one job to another in an organization that may be higher in pay, provide greater responsibility, or be at a higher level in the

organization or any combination of them and, for both additional responsibilities and employee movement, is usually based on merit or seniority, or a combination of them.

Source: O. Reg. 191/11, s. 31.

Meeting the Requirement

The Employment Standard requires that employers review individual accommodation plans or accessibility needs and provide accessible career development and advancement opportunities for employees with disabilities, if the employers offer career development and advancement processes to employees in general.

Tips and Good Practices for Career Development and Advancement

Financial, human, and knowledge resources are lost when an employee decides to leave an organization, so it is a good business practice to provide opportunities for employees to develop and advance within the organization, if there are such opportunities. It is also helpful for employers to be aware of certain barriers and possibilities when building and offering career development and advancement opportunities to people with disabilities.

Talking to Individual Employees About Advancement Opportunities

Managers should be careful not to prejudge or make assumptions about the capacity of any person to learn and grow. The best way to determine whether an employee with a disability wants to change positions or adjust job responsibilities is to talk to him. An employer should never assume that an employee has reached the limit of his capabilities without providing an opportunity for him to try new tasks, if he so desires. This can often mean the difference between successful

and unsuccessful employment. Individuals with disabilities who have had success in the job market report that "control" over their life is an important aspect of engagement and fulfilment.⁸

Awareness of Marginalization

The needs of employees with disabilities are often forgotten when it comes to training and development. People who are marginalized will often disengage and be less effective at their job. As one employee stated:

The tangible workplace aids and supports can be easy. It's everything else that is individual, that requires customization, and perhaps treading where you have never treaded before in actual workplace experience, that can lead to inadvertent oversight or misinterpretation.

Three methods for promoting inclusion of people with disabilities in development processes are:

- · accessible professional development;
- mentoring;
- employee resource groups.

Accessible Professional Development

Training and development programs should take into account the accessibility needs of employees with disabilities by reviewing individual accommodation plans and tailoring programs to meet the needs identified in their plans. In addition, all people—regardless of their abilities—have different learning styles. Using teaching styles and materials that address different modalities (e.g., visual, verbal, and kinesthetic) makes an employer's training more effective for all its employees.⁹

- 8 Gerber, Ginsberg, and Reiff, "Identifying Alterable Patterns," 475.
- 9 Ketter, "The Hidden Disability," 34.

Mentoring

This is a low-cost way to integrate employees with disabilities into the workforce more effectively. (See "Career Benefits of Mentoring.")

A mentor does not need to be an individual with a disability, but rather someone who has enough tenure and experience to give the employee advice about navigating the organization and performing the job. The mentor should not be the manager of the employee as the mentee needs to feel comfortable that conversations are confidential and will not lead to any negative repercussions.

Career Benefits of Mentoring

Mentoring provides benefits for all employees, not just those with disabilities. Specific advantages that employees with mentors enjoy include:

- higher compensation;
- · more promotions;
- · more satisfaction with their careers;
- more likely to believe that they will advance in their careers;
- more satisfaction with their current job;
- greater intentions to stay with their current organization.

Source: Allen and others, "Career Benefits Associated With Mentoring," 130-32.

Employee Resource Groups

Employee resource groups (ERGs) offer networking and social support to employees who may experience isolation or marginalization in the workplace. These groups are usually restricted to certain individuals: for example, women or employees with disabilities.

Susanne Bruyère (Director of the Employment and Disability Institute at Cornell University) recommends that employers open up these groups to include "allies" or "supporters" of people with disabilities.¹⁰ This will

10 Bruyère, "On the Job."

offset the reluctance of some employees to disclose to their employer, for one reason or another, that they have a disability. These individuals can then access the network without being labelled. In addition, by opening up the ERG to allies or supporters, networking among all employees is broadened. Employers may discover non-disabled champions whom they were not even aware existed within the organization, especially among individuals who have friends and/or family members with a disability. Finally, it is important that these groups not be simply social groups, but also have a mission to improve the careers and jobs of group members.

REDEPLOYMENT

Requirement: Section 32

- (1) An employer that uses redeployment shall take into account the accessibility needs of its employees with disabilities, as well as individual accommodation plans, when redeploying employees with disabilities.
- (2) In this section, "redeployment" means the reassignment of employees to other departments or jobs within the organization as an alternative to layoff, when a particular job or department has been eliminated by the organization.

Source: O. Reg. 191/11, s. 32.

Meeting the Requirement

To meet this requirement, an employer can arrange for an employee's individual accommodation plan or identified accessibility needs to be transferred with the employee upon reassignment. The employer may also want to use the individual accommodation plan to select a new job that would suit the employee with a disability.

When the employee arrives at the new position, the accommodation plan should be reviewed. This is especially important in circumstances where she has had to change location, as physical and workstation accessibility should be reviewed. However, even if the employee stays in the same office and is at the same workstation, her responsibilities have most likely changed. A review of the accommodation plan will ensure that the employee is able to function at full capacity without any delays.



Tips for Small Business

About Retaining Employees

Performance Management

Some small organizations may have formal policies in place to manage performance; others may simply use on-the-job coaching to enhance performance. For example, if an employee says something inappropriate to a customer, an owner/manager may pull him aside later and describe what is, and what is not, appropriate to say in such a situation.

When intervening in a poor performance situation, an employer should first consider what effects the employee's disability might have had on performance. If it is difficult to determine the impact of the disability, the first step to take is to consult with the employee to find out whether his disability is a factor. If the situation is still unclear, the employer can ask the employee for a note from the treating physician or therapist describing the employee's limitations.

Employers can set clear performance goals in consultation with employees so that there is an impartial standard by which to judge performance. See "Making Goals SMART," earlier in this chapter, for tips on setting clear performance goals.

Developing Employees

Small organizations may not be able to offer the same opportunities for advancement as can large organizations that have many levels and positions. Nevertheless, people naturally want to grow and develop. Small businesses should consider what they can do to develop all their employees, including those with disabilities. Some examples are:

- Train employees with disabilities in positions different from their usual position. This will also have the added benefit of having someone available to fill a position on short notice.
- Never assume that employees with disabilities are content with simply having a job. Instead, employers should consult with them to determine their career goals.

- When sending employees to outside training events, employers should ask the training providers how they make their training accessible to people with disabilities. Employers may need to provide accommodation suggestions, or consider using another training provider.
- When arranging social events or group outings, employers may need to carefully consider whether employees with disabilities can access these events. For example, if there is a staff dinner event, an employer should make sure that the restaurant is accessible to all employees (e.g., ramp access or alternative food options).



Business Profile

Integrating Accessibility Into the Work Environment at Dolphin Digital Technologies

Dolphin Digital Technologies is a professional information and communication technology consulting firm specializing in the design and development of virtual solutions and applications. Firm in the belief that technology enables, Dolphin has also integrated accessibility into every aspect of its business model in order to develop and retain quality employees, and design innovative solutions. The firm's business philosophy propels the ideal and strategy that a for-profit business can also effect social change. The founders of the business recognized a need in their community to employ more people with disabilities. As they conduct business in a virtual environment, they realized the advantage of developing a barrier-free hiring strategy for people with disabilities. The opportunity to meet a community need became an award-winning innovation solution, and allowed them to access a group of skilled and talented people under-represented in the workforce.¹¹

The company's innovative business model is based on a virtual office environment that offers many unique work options. For example, employees can log in from anywhere in the world, or use specially

¹¹ All information about Dolphin Digital Technologies is from Jamie Burton (Vice-President, Corporate Development). Interview by Jane Vellone and Louise Chénier, March 1, 2012.

designed work modules where one person can work for two hours on a particular project, and then the next person can log in and pick up where the previous employee left off.

Performance Management

The organization's commitment to thoughtful design extends to performance management systems and processes. Employee reviews are well-rounded and take into account different aspects of the job.

A major component of performance management is client reviews. At the end of every online interaction with a customer, a comment screen pops up, allowing the client to comment on her experience with that employee. These comments are reviewed with the staff member so he can also see the results first-hand. If a specific issue comes up, it is addressed immediately and the staff member receives instant feedback. No staff member is treated differently in this process—all are held to Dolphin Digital Technologies' standards of customer service.

Learning and Development

Staff development is also a major focus of the company. Some employees have already moved up to new positions in the company, which requires skills evaluation as well as training. As Vice-President Jamie Burton reports: "There is absolutely no reason in the world why you would want people working for you who are not happy and not developing their own skills. Encouraging the potential of an individual is how a business not only maintains a loyal and committed workforce, but also develops innovative and successful business practices."

Dolphin Digital Technologies provides all employees with access to a virtual library, which they can use at any time. Employees are encouraged to learn new skills—which are always needed because of the rapid pace of change in technology—but are allowed to do so at their own pace. There is also an immediate feedback/learning loop built into everyday processes. If an employee encounters a situation that she cannot solve, she can immediately relay the question to a senior technical service representative or the chief engineer, who will provide advice and a solution. In addition, the company is investing in

Microsoft certification for all of its employees: a costly and high-demand professional certification that will make its employees better able to do their jobs and be more competitive in the job market should they leave.



Business Profile

Ontario Public Service: Leading the Way Forward

The Ontario Public Service (OPS) views the introduction of the Employment Standard under the Integrated Accessibility Standards Regulation (IASR) as an opportunity to be a role model for other organizations.¹² The OPS employs over 60,000 people and serves over 13 million Ontarians.

To enable positive changes and promote accessibility on such a large scale, a coordinated and strategic approach is required. To this end, in 2012, the OPS released a multi-year accessibility plan entitled, *Accessibility in the Ontario Public Service: Leading the Way Forward.* The plan outlines the OPS's vision to be an accessible organization and also describes how it will achieve compliance with the IASR. The plan is available in accessible formats and is on the Internet.

Commitment to Accessibility

As the first organization in Ontario to comply with the IASR, the OPS is leading and modelling best practices for organizations throughout the province. The OPS commitment states: "The OPS endeavours to demonstrate leadership for accessibility in Ontario. Our goal is to ensure accessibility for our employees and the public we serve in our services, products, and facilities."

In 2013, the OPS launched a comprehensive disability support strategy to implement improvements to policies, programs, and practices based on international standards. The goals of the strategy are to:

¹² All information about the Ontario Public Service was provided by the OPS Diversity Office, Ministry of Government and Consumer Services, in April 2015.

- prevent workplace injuries and illnesses, and support timely and safe employment accommodation and return to work for those who experience injury, illness, or disability;
- promote a healthy, inclusive, engaged, and accessible OPS;
- ensure cost-effective programs and services.

Understanding Barriers to Accessibility

The OPS gathers information on the needs of its workforce in a variety of ways, including:

- conducting employee surveys (in 2011 and 2014) that include questions about how staff perceive the OPS's human resources and accommodation practices;
- establishing a Disability Advisory Council, made up of deputy-appointed employees who provide the OPS with a critical perspective on the needs of persons with disabilities through their own lived experience and expertise in accessibility;
- having an "accessibility lead" in each ministry to coordinate compliance with the Accessibility for Ontarians with Disabilities Act (AODA) 2005, identify potential barriers in ministry processes and practices, and develop local action plans suited to the ministry environment;
- learning from the experiences of interns with disabilities about specific barriers they have encountered during their internship and how these barriers may be mitigated;
- implementing and learning from the annual accessibility plans that each ministry develops to identify, remove, and prevent barriers in ministry policies, programs, practices, and services;
- engaging bargaining agents on accessibility matters.

Coordination and Commitment

The OPS Diversity Office, guided by the Chief Inclusion and Accessibility Officer, provides coordination, vision, and leadership to achieve organization-wide accessibility and inclusion. The OPS Diversity Office also reports annually on progress achieved against the multi-year accessibility plan—Accessibility in the Ontario Public Service—mentioned at the beginning of this profile.

The OPS has also established strong governance and accountability mechanisms to champion and promote accessibility. These include:

- the Minister of Government and Consumer Services who is responsible for furthering the vision of an inclusive organization that is diverse and accessible, and delivers excellent public service;
- Deputy Ministers who are accountable for their respective ministry's compliance with all accessibility requirements and for reporting ministry compliance information to the OPS Diversity Office;
- the accessibility lead within each ministry, acting as part of a group championing the OPS accessibility agenda and providing hands-on assistance to guide ministries in their annual accessibility planning and implementation;
- Corporate and Central Services—including information and information technology, human resources, procurement, and emergency management—which have overall responsibility for implementing accessibility standards and practices related to their respective business areas:
- a comprehensive governance structure to support the implementation of the disability support strategy—including executive leads, a director-level steering committee, bargaining agent committee, and client committee (with representation from the Disability Advisory Council).

Manager Training and Awareness

Aiming to be an employer of choice that enables and encourages people with disabilities to participate fully in all aspects of its workforce, the OPS has mandatory and voluntary courses and resources for managers. For example, managers are required to complete several e-courses designed to help them understand the OPS's obligations under the various AODA standards and Ontario's *Human Rights Code*, and to embed awareness and commitment across the organization. Also, another e-learning program, called Disability Accommodation, is available to assist managers with understanding their obligations relating to employment accommodation, and accessing support.

The HR Policy and Planning Branch, Treasury Board Secretariat, revised the Disability Accommodation Policy (effective February 1, 2015), which reinforces the OPS's commitment to offering and providing timely and

effective employment accommodation for persons with disabilities, short of undue hardship. To support implementation, a range of tools including process steps, templates, forms, and guides and resources were updated including the Health Information Program. Materials were posted on the OPS Wellness intranet site and webinars were provided to HR staff. The Centre for Employee Health, Safety and Wellness launched a new Disability Accommodation e-learning for managers and employees in March 2015. Also, effective April 1, 2015, a new end-to-end case management model provides access to expert disability accommodation specialists who can assist managers and employees with information and support relating to employment accommodation for disabilities, and timely and safe return to work for employees with injuries, illnesses, and disabilities.

Other training resources include a Managers' Guide to Removing Barriers from the Recruitment Selection Process; a Managers' Guide to Writing Barrier-Free Employment Ads in the OPS; a Managers' Guide to Preventing Barriers in Application Screening; a Barrier-Free Interview Best Practices Checklist; and a Clear Language Job Ad Tip Sheet. In addition, training in clear language has been provided to recruitment consultants and human resources advisors. Other resources include a Manager's Toolkit: Providing Accommodation to Employees with Disabilities.

Staff Training and Awareness

All OPS staff have access to a learning portal with a number of courses on accessibility. When training staff, the goal is to demystify accessibility and help employees understand accessibility requirements and the practical solutions that make a workplace more accessible to everyone. The learning portal hosts various e-courses on accessibility requirements under the AODA and Ontario's *Human Rights Code*, an e-course on disability accommodation, and an informative and entertaining series of videos to support staff on their interactions with persons with disabilities.

In addition, the award-winning Accessibility@Source campaign is a transformational information and awareness initiative that is helping staff build accessibility considerations into programs, policies, and services at the design stage. The Accessibility@Source intranet allows

users to find accessible topics that fit their specific needs, such as creating accessible electronic documents, supporting accessible communications, and holding accessible meetings.

A range of other tools and resources is available to build the capacity of OPS staff to create accessible documents, including:

- a seminar on creating accessible documents in Word 2010;
- a companion series of 12 video tutorials that provides staff with a "just in time" resource.

An OPS-wide accessibility event is held annually to educate and raise awareness of accessibility challenges.

The award-winning OPS Inclusion Lens is an analytical and educational tool that is available to all OPS staff on the OPS Diversity intranet. This tool helps staff explore and consider dimensions of diversity, including disability, in order to develop and deliver inclusive and accessible programs, policies, and services.

In 2013, the OPS launched the Healthy Workplace, Healthy Mind initiative that aims to strengthen the OPS inclusive culture by building awareness about mental health in the workplace. This initiative will help break down the stigma that continues to surround mental health and mental illness. The Centre for Employee Health, Safety and Wellness is currently developing the approach for 2015–16 and engaging a range of employee groups for consultation and input.

Additional Resources for Employees

- OPS Diversity Office: This office fosters a workplace that is inclusive
 of all employees, including those with disabilities, and leads the
 implementation of accessibility legislation in the OPS by guiding
 ministries and OPS business areas toward compliance, co-ordinating
 enterprise planning, and facilitating enterprise-wide reporting
 on compliance.
- Centre for Employee Health, Safety and Wellness: The Centre provides
 expert advisory services as well as tools to help promote effective, safe,
 and timely employment accommodation for employees with disabilities,
 and respectful, accessible workplaces free from discrimination
 and harassment.

- I&IT Assistive Technology Support Service: This service simplifies the process for acquiring and supporting assistive technology to help OPS employees with disabilities perform their work, barrier-free.
- I&IT Accessibility Centre of Excellence: The Centre of Excellence helps
 OPS staff with complex or technical inquiries regarding accessible
 information and information technology (I&IT). It provides resources
 such as instructions on how to create accessible documents, advice on
 accessible website design, and accessible software and hardware, as
 well as common IT-related accommodations.
- Ministry of Transportation's Universal Access Centre: Situated at the OPS's St. Catharine's location, the Centre has numerous accessible features. These features include rooms equipped with different types of keyboards and pointing devices; adjustable lighting, desks, and chairs; and a teletypewriter (TTY). This facility is designed to be used by all employees, the public, and various stakeholders. Similarly, a Wellness Resource Centre has been established, as a demonstration centre, in the Queen's Park Complex with a range of accessibility features.
- Quiet Rooms: With 18 rooms across the province, these rooms
 provide staff with a comfortable space to observe quiet moments of
 contemplation, meditation, or personal prayer during the workday. These
 rooms contribute to an inclusive and responsive work environment that
 benefits both the organization and its employees.
- The OPS Policy on "Preventing Barriers in Employment" reinforces OPS's commitment to identifying, preventing, and removing systemic employment barriers on *Human Rights Code* grounds (such as disability, race, and gender identity).



Business Profile

Performance Management at Delta Hotels and Resorts

Delta is a leading Canadian hotel management company with an extensive portfolio of over 40 properties across the country. Delta is an equal opportunity employer and provides career opportunities to a wide variety of individuals.

Delta is committed to performance management and has developed a successful performance management process known as the Personal Development Review (PDR) Cycle.¹³ The PDR cycle promotes the learning and development of each employee, and encourages conversations throughout the year, with structured steps in each quarter of the year:

- Quarter 1: goal-setting
- Quarter 2-3: mid-year review
- Quarter 4: year-end assessment, development plan, and goal-setting

The PDR Cycle encourages managers and employees to meet regularly throughout the year. And, with its emphasis on conversation, it provides a way to integrate discussions around accommodation into the larger performance management discussion. To ensure that every employee is a full participant, accommodations are provided for the conversations themselves, if required. Managers and employees use this forum to discuss the performance plan and any change in the individual's needs, and confirm whether the current accommodation is still suitable.

For Delta, it is important that the PDR cycle be ongoing, and not a once-a-year occurrence. Therefore, goals and accommodations are reviewed throughout the year. By ensuring that each individual has access to suitable accommodations, Delta gives every team member the chance to be a full participant in the performance management cycle. And by setting goals that align with the organization, hotel, department, and individual, employees understand how they contribute to the organization and how they can leverage their own unique skill set to contribute to Delta's vision.

Tell us how we're doing—rate this publication.

www.conferenceboard.ca/e-Library/abstract.aspx?did=7159

13 All information about Delta Hotels and Resorts' performance management is from Sarah Callan (Human Resources Generalist, Delta Hotels and Resorts). Presentation at ADO Workshop on November 27, 2014.

APPENDIX A

Tools and Templates

This appendix outlines the checklists, forms, worksheets, and sample templates which can be used by employers to meet and exceed requirements under the Accessibility Standard for Employment. Fully customizable Word format versions of these templates and tools that employers can modify and adapt for use in their respective organizations are also available for download.

APPENDIX A.1

Accessible Interviewing Checklist

Location of the interview—Can an applicant with a disability access
your facilities? Example: Is your office accessible to an individual who
uses a mobility aid (e.g., a walker or wheelchair)? If not, consider having
the interview at an alternative location.
Format of the skills assessment tests—Are your assessment
tests accessible to an applicant with a disability? Do the tests allow a
candidate to demonstrate her knowledge and skills? Example: Are your
computerized tests accessible to an individual with vision loss who
uses a screen reader? If not, consider switching to vendors that use
accessible technology. Does the candidate have reading challenges?
Consider conducting an oral test or using text-to-speech software.
Room set-up for in-person interviews—Is your interviewing room set
up in an accessible fashion? Example: An individual with hearing loss
may require a brightly lit room (in order to lip-read, if necessary) or one
that is quiet (to minimize distractions) so she can perform at her best.

Interviewing timelines—Can an individual with a disability perform,
in the interview, within the timelines expected? Example: A health
issue can sometimes make it difficult for a person with a disability to
perform successfully during short, timed interviews, which can involve
a considerable amount of stress. Consider stretching out your timelines
for individual interviews, extending the time between interview rounds,
or providing additional time on skills tests. Also consider the job the
individual is applying for. If it is a part-time position, does the interviewing $% \left(\frac{1}{2}\right) =\frac{1}{2}\left(\frac{1}{2}\right) $
process last longer than a regular shift the individual would work?
Support —Can an individual with a disability bring a support person to an interview? <i>Example:</i> A person with a developmental disability may have support workers or family members who assist her. Consider allowing a support worker/family member to attend the interview, as he may have additional or more detailed information about the candidate's abilities and may ask questions that the applicant has not had a chance to consider.
Paperwork —Can the individual fill out any paperwork that is required? <i>Example:</i> An individual with vision loss or a learning disability may have trouble filling out a written form. Consider having a staff member available to assist the applicant in filling out any required forms.

APPENDIX A.2

Sample Interview Script Guidelines

These guidelines can be given to human resources interviewers, as they prepare to contact applicants for interviews, to help ensure bias-free hiring and compliance with section 23 of the Employment Standard—Recruitment, Selection, or Assessment Process. This section requires an employer to notify job applicants, when they are individually selected to participate in an assessment or selection process, that accommodations are available upon request related to the materials and processes used during the assessment/selection process.

These guidelines, however, are meant as a *good practice*. The Employment Standard does not specify the method that employers need to use to fulfill this requirement. The script can also be modified to reflect a specific organization.

Bias-Free Interview Script Guidelines for the Interviewer

As one of our human resources objectives, [company name] will recruit, select, orient, develop, and promote employees based on our strategic direction and our values. We have made a commitment to address barriers in our employment processes and in job areas where we under-represent the full diversity of the skilled workforce. Our biasfree hiring initiative is one strategy we use to ensure an effective and equitable hiring process.

HR has developed these guidelines to support the process of hiring the best and most diverse workforce possible. Please contact your HR consultant if you have any questions or suggestions about the process. In keeping with the principles of our Recruitment and Selection policy, it is important that the designated staff person follow the basic format and intention of the following script when extending the invitation to interview.

- Thank the candidates for their application, let them know who is calling, and which position they are calling about. Ask them if they are still interested in participating in an interview.
- Let the candidates know what they can expect from the interview
 (e.g., duration) and that they can expect a diverse panel that will take
 turns asking questions. Panellists will ask a series of questions and
 take notes on the answers. The applicants will have an opportunity
 to ask questions. Let them know that they can gain some valuable
 information about [company name] from the organization's website,
 to prepare for the interview.
- Ask all candidates if they require any accommodation for the interview (e.g., a scooter- or wheelchair-accessible space, or a sign-language interpreter). If an interviewee says yes, then ask which kind of

accommodation is required. If you do not have enough information on hand to proceed, make note of the request and commit to getting back to the candidate to confirm the specifics of the interview time and location. Contact your HR consultant for support in meeting the request, if required.

- Arrange the meeting time and location (unless accessibility information is pending).
- Ensure that the candidates know how to get to the interview room and, if appropriate, suggest that someone can meet them at a specified location (e.g., HR reception or front lobby).
- Thank the candidates and ask them if they have any questions. Provide
 contact information in case they have any questions before the interview.
 Direct the candidates, if required, to [company name]'s website where
 a map is available of all wheelchair- and scooter-accessible entrances,
 parking, washrooms, and meeting rooms.

Source: Adapted by The Conference Board of Canada from Centre for Addiction and Mental Health, "Recruitment and Retention."

APPENDIX A.3

Sample Notification to Successful Applicants

This sample letter can be used by human resources to notify a successful applicant that accommodations are available in the company, in compliance with section 24 of the Employment Standard—Notice to Successful Applicants. In this section, employers are required, when making offers of employment, to notify successful applicants of the organization's policies for accommodating employees with disabilities.

This letter, however, is meant as a *good practice*. The Employment Standard does not specify the method that employers need to use to fulfill this requirement.

Dear	•
Deal	

Congratulations! We are pleased to confirm that you have been selected to work as a [name of position] at [company's name]. This offer is contingent upon our receipt of your education transcripts to confirm your degree and [any other contingencies the employer may wish to state]. Your title is [title of position] and you will report to [manager's name and title].

In the role of [title of position], you will be expected to carry out the duties and responsibilities described in the enclosed job description, which is updated periodically. We are offering you a base salary of [salary amount], which will be subject to deductions for taxes and other withholdings as required by law or the policies of the company.

The current standard company health, life, disability, vision, and dental insurance coverage are offered with this agreement per company policy. Your eligibility for other benefits and bonus potential will take place per company policy. As an employee of [company's name], you are eligible to accrue vacation time at [##] hours per pay period. This is equivalent to [##] weeks on an annual basis.

We would like you to start your employment on [start date of employment]. Please report to the human resources department, where you will begin your onboarding process at [time].

* Please note: [Company's name] has an accommodation process in place and provides accommodations for employees with disabilities. If you require a specific accommodation because of a disability or a medical need, please contact [company representative's name and title] at [telephone number] or by e-mail at [e-mail address] so that arrangements can be made for the appropriate accommodations to be in place before you begin your employment.

Please sign the enclosed copy of this letter and return it to me by [deadline date] to indicate your acceptance of this offer. This employment offer is in effect for five business days.

•	oe able to make a significant ne] and look forward to work				
Sincerely,					
[Name of person authorized to make job offer] [Position], [company's name]					
I accept the offer as outline	ed above.				
Candidate's name	Candidate's signature	Date			
Source: Adapted by The Confere Employment Offer Letter."	nce Board of Canada from About.c	om, "Sample			

APPENDIX A.4

Sample Functional Capacity Assessment (Full) Form

This functional capacity assessment form can be used by employers when requesting an evaluation by an outside medical or other expert for non-work-related injuries, illnesses, or disabilities. It can be used to determine whether, and how, an accommodation can be achieved, as described in section 28(2) of the Employment Standard—Documented Individual Accommodation Plans.

This form could be used as part of a written accommodation process. However, it is meant as a *good practice*. It is not a requirement under the Employment Standard. The full form goes into extensive detail and should only be used in complex cases. The short form should be used in all other cases. See Appendix A.5.

It is important to note that, for work-related situations, employers should use the Workplace Safety and Insurance Board's "Functional Abilities Form for Planning Early and Safe Return to Work" if the *Workplace Safety and Insurance Act, 1977* applies to the situation or workplace.

Release of Information

I, [employee's name], authorize [name of health care provider] to supply written information to my employer, [company name], regarding my residual functional capacity; any limitations or restrictions on my ability to perform the functions of my position; and any devices, equipment, or accommodations I require to enable me to perform these functions.
Employee's signature Date
Functional Capacity Assessment
Employee's name:
Health care provider: Please answer only the elements that are pertinent to the employee's ability to perform the essential functions of his job. Explain any response in more detail in Section C.
Date of assessment:
Please check one of the following:
Employee is capable of returning to work with no restrictions.
Employee is capable of returning to work with restrictions. Complete sections A, B, and C.
Employee is physically or mentally unable to return to work at this time. Complete Section C.

Section A. Physical Functional Capacity Assessment

 Please indicate abilities that apply. Include additional details in Section C. If not applicable, see Section B.

Walking Full abilities Fewer than 100 metres 100–200 metres Other (please specify)	Lifting—waist to shoulder Full abilities Fewer than 5 kilograms 5-10 kilograms Other (please specify)
Standing Full abilities Fewer than 2 hours At least 2 hours About 6 hours Other (please specify)	Stair climbing Full abilities Fewer than 5 steps 5-10 steps Other (please specify)
Sitting Full abilities Fewer than 30 minutes 30 minutes–1 hour Other (please specify)	Ladder climbing Full abilities 1–3 steps 4–6 steps Other (please specify)
Lifting—floor to waist Full abilities Fewer than 5 kilograms 5–10 kilograms Other (please specify)	Travel to work Able to use public transit: Yes No Able to drive a car: Yes No

2.	Please indicate <i>restrictions</i> that ap Section C.	ply.	Include additional details in
	Bending/twisting Repetitive movement of (please specify)		Potential side effects from medications (please specify). Do not include the names of medications.
	Capacity to work at or above shoulder		
	Chemical exposure to:		Exposure to vibration Whole body Hand/arm
	Environmental exposure to (e.g., heat, cold, noise, or scents)		Other (please specify)
	Operating motorized equipment (e.g., forklift) Limited use of hand(s)		Visual/communicative Acuity (depth, colour, or field) Hearing Speaking
	Limited pushing/pulling with Left arm Right arm Other (please specify)		Other (please specify)

Section B. Mental Functional Capacity Assessment

If not applicable, see Section C.

	No limitation	Not significantly limited	Moderately limited	Markedly limited	Not able to assess
1. Understanding and memory					
The ability to remember locations and work-like procedures					
b. The ability to understand and remember very short and simple instructions					
c. The ability to understand and remember detailed instructions					
2. Sustained concentration and persis	tence				
The ability to carry out very short and simple instructions					
b. The ability to carry out detailed instructions					
The ability to maintain attention and concentration for extended periods					
d. The ability to perform activities within a schedule, maintain regular attendance, and be punctual within customary tolerances					
e. The ability to sustain an ordinary routine without special supervision					
f. The ability to work in coordination with, or proximity to, others without being distracted by them					
g. The ability to make simple work- related decisions					
h. The ability to complete a normal workday without interruptions from psychologically based symptoms and to perform at a consistent pace without an unreasonable number and length of rest periods					

(continued ...)

	No limitation	significantly limited	Moderately limited	Markedly limited	Not able to assess
ropriately to					
ut exhibiting					
adhere to					
			nments on	Abilities	
		public simple questions ance rept instructions ropriately to pervisors along with ut exhibiting remes intain appropriate adhere to unliness pond changes at work aware of normal appropriate appropriate cel in unfamiliar blic transportation realistic goals or pendently Section C. Addi	public a simple questions ance pept instructions ropriately to pervisors along with ut exhibiting pemes intain appropriate adhere to anliness pond changes at work aware of normal appropriate cel in unfamiliar blic transportation realistic goals or pendently	septinstructions ance	public

From the date	e of this assessment, t	he above will apply for	approximately:
1-2 days	☐ 8-14 days		
3-7 days	☐ More than 14 days	3	
Have you dis	cussed return to work	with your patient?	
Yes	☐ No		
Recommenda	ations for work hours a	nd start date:	
Regular full-ti	ime hours Modif	fied hours 🔲 Gradu	ated hours
Start date of	return to work:		
Date of next	appointment to review	abilities and/or restriction	ons:
I have provide (check both if	·	ctional Capacity Assess	sment Form to
Employee	☐ Employer		
Health care p	provider's signature	Telephone	Date
Insurance Board		d of Canada from Workplace ; Social Security Disability, "	
APPENDI	 < А.5		
Sample F (Short) F	•	acity Assessme	nt
I, [employee's written inform	nation to my employer,	ne of health care provic [company name], regar	ding my
to perform the	e functions of my posit	itations or restrictions of ion; and any devices, e me to perform these f	quipment, or
Employee's s	ignature:	Date	:

Functional Capacity Assessment

Employee's name:
Health care provider: Please check the appropriate boxes and explain the employee's functional abilities in the comment section.
Date of assessment:
Please check one of the following:
Employee is capable of returning to work with no restrictions.
Employee is capable of returning to work with restrictions.
Employee is physically or mentally unable to return to work at this time.
Comments on Abilities and/or Restrictions:
From the date of this assessment, the above will apply for approximately:
1–2 days
3–7 days
Have you discussed return to work with your patient?
Yes
Recommendations for work hours and start date:
Regular full-time hours Modified hours Graduated hours

Additional comments on	work hours:	
Start date of return to work:		
Date of next appointment to review	v abilities and/or re	estrictions:
I have provided this completed Fu (check both if applicable): Employee Employer	nctional Capacity	Assessment Form to
Health care provider's signature	Telephone	 Date
APPENDIX A.6 Sample Written Accom	modation Pr	ocess

It is a *requirement* under section 28 of the Employment Standard—Documented Individual Accommodation Plans for all Ontario employers (other than employers that are small organizations) to develop and have in place a written process for the development of documented individual accommodation plans for employees with disabilities.

An example of an accommodation process is described below. It can be modified to meet organizational needs.

The Accommodation Process

[Company name] is committed to providing accommodations for people with disabilities. When an employee with a disability requests an accommodation, the following process will be followed.

Step 1. Recognize the Need for Accommodation

The need for accommodation can be:

- requested by the employee through her supervisor or through human resources; or
- identified by the employee's manager or the hiring manager.

Step 2. Gather Relevant Information and Assess Needs

The employee is an active participant in this step:

- [Company name] does not require details on the nature of the employee's disability to provide an accommodation; it needs to know only about the employee's functional abilities.
- Medical information regarding the employee is kept secure and dealt with in a confidential manner.
- Protecting privacy can be done by using file storage and confidential forms.
- The manager may ask for a functional capacity assessment at the company's expense.
- The employee and her manager evaluate potential options to find the most appropriate measure.
- An external expert may be involved, at the company's expense.
- The employee can request the participation of a representative from her bargaining agent or, if there is no bargaining agent, from a different representative from the workplace.

Step 3. Write a Formal, Individual Accommodation Plan

Once the most appropriate accommodation has been identified, the accommodation details are written down in a formal plan, including:

- accessible formats and communication supports, if requested;
- workplace emergency response information, if required;
- any other accommodation that is to be provided.

The accommodation plan is provided to the employee in a format that takes into account her accessibility needs due to her disability:

- The employee's personal information is protected at all times.
- If an individual accommodation is denied, the manager provides the employee with the reason for the denial, in an accessible format.

Step 4. Implement, Monitor, and Review the Accommodation Plan

The employee and her manager monitor the accommodation to ensure that it has effectively resolved the challenge:

- Formal reviews are conducted at a predetermined frequency.
- The accommodation plan is reviewed if the employee's work location or position changes.
- The accommodation is reviewed if the nature of the employee's disability changes.
- If the accommodation is no longer appropriate, the employee and the manager work together to gather relevant information and reassess the employee's needs in order for the employer to find the best accommodation measure (Step 2).

Source: The Conference Board of Canada.

APPENDIX A.7

Sample Individual Accommodation Plan

Under section 28 (1) of the Employment Standard—Documented Individual Accommodation Plans—employers (other than small businesses) are *required* to develop and have in place a written process for the development of documented individual accommodation plans for employees with disabilities. The form below can be modified and used by employers for this purpose.

Employee's name:	Date:
Employee's title/department:	
Manager:	

Sources of expert input into the individual accommodation plan (e.g., human resources manager, family doctor, specialists): Accommodation measures are to be implemented from [start date] to [end date]. If no end date is expected, the next review of this accommodation plan (i.e., what must the accommodation do fit accommodation do fit accommodation do fit accommodation do for facilitate this		Limitations
(e.g., human resources manager, family doctor, specialists): Accommodation measures are to be implemented from [start date] to [end date]. If no end date is expected, the next review of this accommodation planting will occur on [review date]. (The accommodation measure(s) should be reviewed annually, at a minimum.) Description of Accommodation Measure(s) Which job requirements of the accommodation five accommodation in the accommodation five accommodation in the accommodation have been selected.		
(e.g., human resources manager, family doctor, specialists): Accommodation measures are to be implemented from [start date] to [end date]. If no end date is expected, the next review of this accommodation planting will occur on [review date]. (The accommodation measure(s) should be reviewed annually, at a minimum.) Description of Accommodation Measure(s) Which job requirements of the accommodation five accommodation (i.e., what must the		
(e.g., human resources manager, family doctor, specialists): Accommodation measures are to be implemented from [start date] to [end date]. If no end date is expected, the next review of this accommodation planting will occur on [review date]. (The accommodation measure(s) should be reviewed annually, at a minimum.) Description of Accommodation Measure(s) Which job requirements of the accommodation five accommodation (i.e., what must the		
[end date]. If no end date is expected, the next review of this accommodation plant will occur on [review date]. (The accommodation measure(s) should be reviewed annually, at a minimum.) Description of Accommodation Measure(s) Which job requirements of the accommodation for the accommodation have been selected.	-	-
will occur on [review date]. (The accommodation measure(s) should be reviewed annually, at a minimum.) Description of Accommodation Measure(s) Which job requirements of the accommodation requirements and related What are the objectives of the accommodation that strategies/tools have been selected		[end date].
Description of Accommodation Measure(s) Which job requirements and related What are the objectives of the accommodation (i.e., what must the whose of the accommodation have been selected to the commodation of the accommodation have been selected to the commodation of the accommodation of the accommod	•	
Which job What are the objectives requirements of the accommodation and related (i.e., what must the Which accommodat strategies/tools have been selecte	ation	
requirements of the accommodation strategies/tools and related (i.e., what must the have been selecte	of A	Description
accommodation? to be successful)? task/activity?		requirements and related tasks require

Roles and Responsibilities

Outstanding actions to implement accommodation	Assigned to	Due date

Additional Included Documents

Document	Yes	No
Emergency Plan		
Accessible Communications		
Return-to-Work Plan		

Employee's signature	Manager's signature

Sources: Adapted by The Conference Board of Canada from University of Victoria, Employment Accommodation Guidelines, 38; Carnegie Mellon University, "Employee Individual Accommodation Plan."

APPENDIX A.8

Examples of Job Accommodations

The following are examples of accommodations that have enabled valuable employees with disabilities to keep their jobs, constituting a smart investment for their employers. The examples provided in this

table are direct accounts from employers who participated in an ongoing Job Accommodation Network (JAN) study. (For a more detailed list of specific job accommodations, go to JAN's website at http://askjan.org.)

REHADAT Canada is a database that hosts information on accommodation. Managers and employees can easily retrieve information about assistive devices, disability management practices, and case studies. The information can assist with implementing successful accommodation. For detailed information on specific accommodations, go to REHADAT's website at

http://rehadat.nidmar.ca/db/.

Situation	Accommodation	Cost to employer	Benefit
An employee with sleep apnea was persistently late for work.	The employer offered the employee a flexible work schedule so that he could arrive at work later.	\$0	The employee was able to arrive at work on time.
A warehouse employee for a pharmaceutical company had a severe fear of confined spaces. She experienced panic attacks and significant workplace stress because her workstation was situated in a small refrigerated area.	Her employer moved the location of her workstation to a more spacious area.	\$0	The new location of her workstation completely eased the employee's fears.
An office worker with tendinitis experienced pain when doing her usual data entry duties. Unable to type due to her pain level, she began to miss work.	One of the company's information technology employees wrote scripts for data she frequently entered, which limited the amount of typing she had to do.	\$100	The employee's productivity increased. She was absent less often and was more satisfied in her work.
Due to his past experience in the military, an insurance company employee had post-traumatic stress disorder and a traumatic brain injury. This made him very sensitive to environmental noise. The employee was experiencing increased anxiety due to the noise level in his workplace.	The employer purchased headphones with white noise capability and noise reduction barriers for his cubicle.	\$350	The employee and his supervisor were pleased with the outcome.
A customer service worker experienced progressive hearing loss and, as a result, was having difficulty communicating with customers. Customers were complaining.	The employer provided the employee with a headset amplifier.	\$500	The company retained a valuable, long-term employee.

(continued ...)

Situation	Accommodation	Cost to employer	Benefit
A warehouse worker with a back injury was no longer able to lift the objects required in his job.	The employer offered the employee a different position (an office job) within the organization.	\$500	The employee's morale increased.
As a result of an injury sustained in a car accident, an employee returned to work using a wheelchair. The employer was concerned about how to assist the employee to leave the building during an emergency.	The employer bought an evacuation chair.	\$3,000	The employer improved the employee's safety during an emergency.

Sources: Stewart and Manni, Fitting the Work to the Worker, 6; Loy, "Workplace Accommodations," 6.

APPENDIX A.9

Sample Worksheet—Identification of Potential Barriers During an Emergency Response

Employees with disabilities may not be able to easily identify the potential barriers or challenges to their safety during an emergency response in the workplace. An employer and employee can complete this worksheet to determine whether the employee requires an accommodation in an emergency situation.

Although the completion of a worksheet is *not a requirement* under section 27 of the Employment Standard—Workplace Emergency Response Information—it can be useful when determining appropriate and effective workplace responses during an emergency.

Instructions

The employee with a disability completes this worksheet with his manager to help identify threats to the employee's safety that could arise in an emergency situation. The worksheet is also used to provide suggestions on how to overcome the identified threats.

The information collected is confidential and will be shared only with the employee's consent. He does not have to provide details of his medical

condition or disability—only about the type of help he may need in an emergency. Date: **Employee Information** Name: ____ Department: Mobile phone: _____ Telephone: E-mail: **Emergency Contact Information** Name: ____ Mobile phone: _____ Telephone: E-mail: Relationship: **Workplace Location** 1. Where do you work? Address: Floor: Room name/number: 2. Do you work in different places on a regular basis? ☐ Yes ☐ No List the addresses, floors, and room locations. (Use additional sheets as necessary.)

Potential Emergency Response Barriers 3. Can you read/access our emergency information?

	Yes
	If not, what would make this information accessible to you? (Use additional sheets as necessary.)
4 .	Can you see or hear the fire/security alarm signal? Yes No I don't know
	If not, what would help you to know the alarm was flashing or ringing? (Use additional sheets as necessary.)
5.	Can you activate the fire/security alarm system? Yes No I don't know If not, what would help you to sound the alarm? (Use additional sheets
	as necessary.)

6.	Can you talk to emergency staff? Yes □ No
	If not, what would help you to communicate with them? (Use additional sheets as necessary.)
7.	Can you use the emergency exits? Yes No I don't know
	If not, what would help you to exit the building? (Use additional sheets as necessary.)
8.	Does your mobility device fit in the emergency waiting area? Yes No Not applicable
	If not, what would help it fit, or is there a better location? (Use additional sheets as necessary.)

9.	Could you find the exit if it were smoky or dark?
	Yes ☐ No ☐ I don't know
	If not, what would help you to find the exit? (Use additional sheets as necessary.)
10	Can you exit the building by yourself?
	Yes ☐ No ☐ I don't know
	If not, what would help you to exit? (Use additional sheets as necessary.)
11.	Can you get to an emergency evacuation chair by yourself?
	Yes ☐ No ☐ I don't know ☐ Not applicable
	If not, what help do you need? (Use additional sheets as necessary.)

	Vould you be able to evacuate during a stressful and crowded situation $ ilde{G}$
	not, what would help you to evacuate? (Use additional sheets s necessary.)
_	
	you need help to evacuate, what instructions do people need to help ou? (Use additional sheets as necessary.)
_	
_	
	you need other accommodations in an emergency, please list them ere. (Use additional sheets as necessary.)
_	
_	
	ource: Adapted by The Conference Board of Canada from Ontario Ministry of Commun nd Social Services, <i>Providing Emergency Response</i> , Appendix B.

APPENDIX A.10

Sample Individualized Employee Emergency Response Information Form

Under section 27 of the Employment Standard—Workplace Emergency Response Information—all Ontario employers are required to provide individualized workplace emergency response information to employees with disabilities, if the disabilities are such that the individualized information is necessary and the employers are aware of the need for accommodation due to the employees' disabilities.

This form can be used to document the workplace emergency response information for an employee with a disability and can then be added to her individual accommodation plan, if applicable.

Instructions

Use the information collected in the worksheet (Appendix A.8) to create an individualized workplace emergency response for each employee with a disability. Modify this form if an employee needs different types of accommodations for different types of emergencies.

All information in this document is confidential and will be shared only with the employee's consent.

Employee Information

Name:	
Department:	
Telephone:	Mobile phone:
E-mail:	

Emergency Contact Information

Name:	
Telephone:	Mobile phone:
E-mail:	
Relationship:	
Workplace Locat (Repeat for other work	
Address:	
Floor:	Room name/number:
Existing alarm system Pager device Visual alarm system Co-worker	ts ill be informed of an emergency situation by:
Assistance Meth	
Equipment Requirement any devices require	vired red, where they are stored, and how to use them.

Evacuation Route And Procedure Provide a step-by-step description, beginning from the first sign of an emergency.					
Alternative Evac	uation Route				
Emergency Sup The following people hin an emergency.	port Staff nave been designated to he	elp [name of employee]			
Name	Location and/or contact information	Type of assistance			
I, [name of employee], this individualized wor	re Emergency Resp give consent for [name of kplace emergency respons bove, who have been desi	organization] to share se information with			
Employee's name	Employee's signature	e Date			
Form completed by (m	nanager's name)	Next review date			
Source: Adapted by The Co	onference Board of Canada from	Ontario Ministry of Community			

and Social Services, Providing Emergency Response, Appendix C.

APPENDIX A.11

Sample Job Task Analysis Form

Employers are not required, under section 29 of the Employment Standard—Return to Work Process to do a job task analysis for employees returning to work from a disability-related leave. However, it is a good practice to analyze the various job options available to returning employees to ensure that the best options are chosen.

During a job task analysis, the following three steps must be carried out for every position of interest.

Step 1. Identify and Evaluate Tasks

- a. Develop a comprehensive list of tasks that define the job:
 - include the list of duties and responsibilities from the job description;
 - add any new tasks that could be considered;
 - delete any tasks that are no longer part of the job.
- b. List the tasks in the table below.
- c. Have the work team discuss each task and come to a consensus about the importance and frequency of the task.
- d. When all values have been assigned, have the work team consider deleting tasks that receive low scores for importance.

Job Analysis Worksheet for Tasks

Task description	Importance*	Frequency**
1.		
2.		
3.		
4.		
5.		
6.		

*Importance scale

How important is this task to

the job?

0 = Not performed

1 = Not important

2 = Somewhat important

3 = Important

4 = Very important

5 = Extremely important

**Frequency scale

How often is the task performed?

0 = Not performed

1 = Every few months to yearly

2 = Every few weeks to monthly

3 = Every few days to weekly

4 = Every few hours to daily

5 = Hourly to many times

each hour

Step 2. Identify and Evaluate Competencies

A competency is a measurable pattern of knowledge, skills, abilities, behaviours, and other characteristics that an individual needs in order to perform his work roles or occupational functions successfully. For example, product knowledge is an important competency for a sales associate.

- a. Identify the competencies directly related to successfully performing the job tasks.
- b. List the competencies in the table below.
- c. Have the work team discuss, as a group, each competency. Have the team come to a consensus about the importance of the competency and when it is needed for effective job performance.
- d. When all values have been assigned, have the work team consider deleting competencies that receive low scores for importance.

Job Analysis Worksheet for Competencies

Competency	Importance*	Need at entry**
A.		
В.		
C.		
D.		
E.		
F.		

*Importance scale

How important is this competency for effective job performance?

- 1 = Not important
- 2 = Somewhat important
- 3 = Important
- 4 = Very important
- 5 = Extremely important

**Need at entry scale

When is this competency needed for effective job performance?

- 1 = Prior to first day
- 2 = The first day
- 3 = Within the first three months
- 4 = Within the first four to six months
- 5 = After the first six months

Step 3. Evaluate the Links Between Tasks and Competencies

This step demonstrates that there is a clear relationship between the tasks performed on the job and the competencies required to perform them.

- a. Fill out the task number from the tasks determined in Step 1.
- Fill out the competency letter from the competencies determined in Step 2.
- c. Evaluate each competency for its importance in the effective performance of each task.
- d. When finished, verify that each competency is important to the performance of at least one task.

Job Analysis Worksheet Linking Tasks and Competencies

Task			Competer	ncy letter		
number	Α.	B.	C.	D.	E.	F.
1.						
2.						
3.						
4.						
5.						
6.						

Linkage scale

How important is this competency for effective task performance?

- 1 = Not important
- 2 = Somewhat important
- 3 = Important
- 4 = Very important
- 5 = Extremely important
- n.a. = Not applicable

Note: The return-to-work (RTW) coordinator can look at this worksheet when determining whether an employee returning to work from a disability leave can perform the necessary tasks of his job safely. If not, the RTW coordinator can look at whether the employee should be reassigned temporarily (or permanently) to a different position, the job can be modified, or other alternatives should be considered.

Source: The Conference Board of Canada.

APPENDIX A.12

Sample Return-to-Work Process

It is a *requirement* under section 29 of the Employment Standard—Return to Work Process for all Ontario employers (other than employers that are small organizations) to develop, put in place, and document a return-to-work (RTW) process for employees who have been absent from work due to a disability and who require an accommodation to return to work.

An example of a written process is presented below. It can be modified to meet organizational needs.

The Return-to-Work Process

At [company name], we are committed to supporting employees who have been absent from work due to a non-work-related disability and who require an accommodation in order to return to work. Therefore, senior management has put in place the following RTW process to facilitate an employee's safe and timely return to work.

Step 1. Initiate the Return-to-Work Process □ The employee reports her need for a disability leave to her supervisor or to human resources □ Information is sent to the RTW coordinator ([name of RTW coordinator], [phone], [e-mail]) Step 2. Make and Maintain Contact With the Employee on Leave RTW coordinator: □ Maintains regular contact with the employee, with the employee's consent □ Provides the employee with RTW information □ Helps resolve any problems with treatment, if asked to by the employee

☐ Monitors the employee's progress until employee is fit for work

Employee:
Gets and follows the appropriate medical treatment
Updates the RTW coordinator about her progress
Gives the health care provider the RTW information
Manager:
Ensures work practices are safe for returning employee
Assists RTW coordinator with indentifying accommodations
Assists RTW coordinator with analyzing the demands of each job task
Health care provider:
Provides appropriate and effective treatment to the employee
Provides required information on the employee's functional abilities, if requested
Union representative:
Provides visible support for the problem
Helps to identify RTW options
Supports the employee during the RTW process
Step 3. Develop a Return-to-Work Plan
The employee, the RTW coordinator, and the health care provider
(if needed) collaborate to develop a formal RTW plan, which is included in the employee's individual accommodation plan, if applicable:
- if the employee has <i>no residual functional limitations</i> , she returns to her regular position with no accommodation required
 if the employee has temporary functional limitations, she returns to a temporarily modified work environment with accommodation, or to an alternative transitional position
- if the employee has <i>lasting functional limitations</i> , she returns to work with permanent accommodations or is permanently reassigned to another position
 plan includes administrative information, such as time codes, or information about how the RTW may impact pay

Step 4. Monitor and Evaluate the Return-to-Work Process				
The employee, supervisor, and RTW coordinator monitor and review the RTW process regularly until it has been completed				
If the employee encounters challenges, the RTW plan is modified to overcome these challenges				
Source: The Conference Board of Canada.				
APPENDIX A.13 Sample Return-to-Work Plan Form				
Under section 29 of the Employment Standard—Return to Work Process, all Ontario employers (other than small employers) must develop, put in place, and document a return-to-work (RTW) process for employees who have been absent from work due to a disability and who require an accommodation to return to work.				
Although it is <i>not a requirement</i> under the Standard, this form can be used to document the outcome of a RTW process for an individual employee and can then be added to the employee's individual accommodation plan, if applicable. The manager and employee should discuss the return-to-work goals for the upcoming week. The results for each week should be documented in the form.				
Employee's name:				
Start date: End date:				
Job title: Annual salary:				
Goal of RTW process: Pre-injury job				

	Workdays per week	Work hours per week	Work activities	Functional abilities	Accommodation	Safety considerations
Date of Week 1: (x date) to (x date)						
Date of Week 2: (x date) to (x date)						
Date of Week 3: (x date) to (x date)						
Date of Week 4: (x date) to (x date)						

Does the RTW plan involved different position? Yes (Please answer the que No	e a temporary assignment to a estions below.)				
What is the new position?					
What is the length of assig	nment (if known)?				
What training is required?					
Which safety precautions are being taken during training?					
Employee's signature	Manager's signature	Date			
	Manager's signature of Canada; Office of the Employer Advi				

to Work, 9.

APPENDIX B

Selected Resources

This appendix provides links to organizations and resources that can assist employers to hire employees with disabilities and to create accessible and inclusive work environments for these employees.

Employment

Accessibility Laws (http://ontario.ca/accessibility) is the Government of Ontario's website that offers free tools and resources to help organizations meet the requirements of the *Accessibility for Ontarians with Disabilities Act* (AODA). It provides information on various standards associated with the AODA, including customer service, employment, information and communications, transportation, and the design of public spaces in the built environment. As well, the website offers general information to assist the public in understanding accessibility.

abilities.ca (www.abilities.ca) is a website, created by The Canadian Abilities Foundation, designed to help employers recruit and hire individuals with disabilities all across Canada. It includes:

- Work + Money section (www.abilities.ca/category/work-money/), which
 provides a list of online resources that employers can use to connect
 with job applicants with disabilities, including a description of each
 service and the cost.
- Directory of Disability Organizations in Canada (www.abilities.ca/ purchase-directory-of-disability-organizations-in-canada/), which is developed in partnership with TD Bank, a searchable, online directory of disability organizations in Canada.

Canadian Association of Professionals with Disabilities

(www.canadianprofessionals.org/index.html) is a national, non-profit organization dedicated to maximizing the inclusion, job retention, and advancement of current and future professionals with disabilities. It provides a website where employers can post career opportunities for these professionals. This organization also provides an online discussion group for individuals with and without disabilities, and organizations that support the inclusion, job retention, and career advancement of current and future professionals with disabilities.

Canadian Council on Rehabilitation and Work (CCRW)

(www.ccrw.org/main.php?lang=en) offers a wide range of programs to assist employers with hiring and supporting their employees with disabilities. The programs include:

- WORKink Ontario (www.workink.com/provincial. php?prID=3&pgID=11151), which provides employers with tools, articles, and interactive features to help them recruit, hire, and retain people with disabilities.
- Workplace Essential Skills Partnership (WESP) (www.ccrw.org/workplace-essential-skills-partnership/), an employment program designed to provide job seekers with the necessary tools to be competitive in today's job market. The program allows employers to recruit and pre-screen qualified candidates, and to access the CCRW's Job Accommodation Service.
- Partners for Workplace Inclusion Program (PWIP) (www.ccrw.org/partners-for-workplace-inclusion-program/) which allows job seekers with disabilities to access a wide range of employment programs and opportunities, and enhances their pre-employment skills development. It aims to reduce barriers in the workplace by engaging employers in a best practices model program.

Spinal Cord Injury Ontario (www.sciontario.org) connects employers with qualified, motivated candidates with spinal cord injuries and other physical disabilities. Since this placement service is funded by the provincial government, it is provided at no cost. Spinal Cord Injury Ontario also provides employers with disability awareness training for employees, management, and human resources professionals; examples of organizational best practices; internships; worksite assessments; and information and consultation related to the *Accessibility for Ontarians with Disabilities Act*. Minimal costs are associated with some of these additional services.

Career Edge Organization (www.careeredge.ca/en/home) is a national, not-for-profit service provider that connects multi-sector businesses with qualified graduates with disabilities through paid internship programs. This organization also offers pre-screening processes; information on best practices in recruitment, retention, and integration of graduates into the workforce; payroll administration and direct hire billing; and access to online resources.

Community Living Ontario (CLO) (www.communitylivingontario.ca) helps people with intellectual disabilities live, learn, and work in the community. CLO also provides resources and supports employers to hire individuals with intellectual disabilities, as follows:

- Rotary at Work (www.communitylivingontario.ca/employers/rotary-work),
 which is an employment project involving local Ontario Rotary Clubs and
 CLO. Rotary Clubs encourage members and their business communities
 to create employment opportunities for people with disabilities. Then,
 CLO connects these employers with local employment agencies.
- Resources for Employers (www.communitylivingontario.ca/employers/ resources-employers), which are provided by CLO to support employers in hiring people with intellectual disabilities. This includes supported employment options, disability consulting, and targeted wage subsidies.

Mental Health Works (www.mentalhealthworks.ca) provides employers with tools and resources on how to talk with employees about mental health problems and legal rights and responsibilities. Mental Health

Works also provides tools and resources on how to make workplaces more mentally healthy and psychologically safe. This website has sections on hiring and accommodating employees with mental health disabilities. It also includes:

- Employer Solutions (www.mentalhealthworks.ca/employers), which
 provides fundamental mental health information for employers;
 workshops on mental health issues in the workplace; free resources
 for employers; and consulting services.
- Employee Supports (www.mentalhealthworks.ca/employees), which
 provides fundamental mental health information for employees with
 mental health disabilities; external resources for individuals with
 mental health disabilities; and employment information.

Regional Employment Agencies

ableworks.ca (www.ableworks.ca) is a free, job posting website with a network of local recruiters to help businesses—in the Hamilton, Niagara, and Haldimand/Brant/Norfolk regions—recruit and hire employees with disabilities. Employers post their positions, and a network of 22 local recruitment agencies sources, pre-screens, and finds the right candidates. The network also provides on-the-job training, unpaid work trials, information on how to obtain wage subsidies, and ongoing post-hire support.

Ability First (www.abilityfirst.ca) is a community initiative: a group of volunteers from various sectors of business that raise awareness of disability issues in the London and area workforce. This business-to-business partnership aims to bring employers together to share best practices to hiring and retaining people with disabilities.

Employment Accessibility Resource Network (EARN)

(www.earn-paire.ca) is an Ottawa area United-Way led community initiative that brings together employers and service providers with a goal of increasing opportunities for meaningful employment for people with disabilities.

Goodwill Hamilton & Halton Region (www.goodwillonline.ca) is a notfor-profit charitable organization that helps people overcome employment barriers and obtain work. It offers:

- Wage Subsidies (www.goodwilljobs.ca/employers/wage-subsidies/),
 which enables qualified employers to hire people with disabilities, by offsetting some of the costs of the hire.
- Goodwill Career Centre (www.goodwilljobs.ca/training-seminars/career-counselling/), which assists employers and job applicants with disabilities to make appropriate employment matches. The Centre also helps employers create job descriptions and training plans, and provides post-hire follow-up.
- Contract Services (www.goodwillonline.ca/work-activity-centre/contractservices/), which offers assembly, labelling, collating, packaging, and mail services at competitive rates to businesses. The Contract Services team members are individuals with employment barriers, including people with disabilities.

LinkUp Employment Services (www.linkup.ca/index.html) helps downtown Toronto residents with disabilities find employment through many programs: assessment of skills and abilities; access to a large database of qualified job applicants; workshops and seminars; an internship program; and assessment and funding for accommodations and assistive devices.

Ontario Disability Employment Network (ODEN)

(www.odenetwork.com) is a network of regional employment service providers that aims to increase access to employment for individuals with disabilities. ODEN connects employers with local community service providers and helps them locate external resources on accessibility, accommodations, and training related to employing people with disabilities.

Ontario Job Opportunity Information Network (JOIN)

(www.joininfo.ca) is a network of community agencies located in the Greater Toronto Area, that helps match employers' hiring requirements to qualified candidates with disabilities. As well as offering employers

a website where they can post career opportunities to a wide pool of talented job seekers with disabilities, it offers a range of programs to assist employers with hiring and supporting their employees with disabilities. The programs include:

- Business Leadership Network (BLN) (www.joininfo.ca/employers/ business-leadership-network-bln), where employers can learn from other business leaders about initiatives and good practices that these business leaders have used to successfully employ and retain people with disabilities.
- Employer Conference (www.joininfo.ca/employers/join-annual-employer-conference), which is an annual event that showcases advances and good practices in the area of workplace accessibility and inclusion of employees with disabilities.
- Career Fair Connection (www.joininfo.ca/employers/career-fair-connection), one of the biggest career fairs in Ontario for people with disabilities—attracting over 1,500 candidates and 40 employers.

Partners in Employment (PIE) (http://partnersinemployment.on.ca/) is a not-for-profit organization with locations in Perth and Huron Counties, providing services for individuals with employment challenges to obtain and maintain employment. PIE connects local employment facilitators to assist individuals and employers with challenges and to find employment matches in an effort to meet demand and minimize transportation difficulties.

PATH Employment Services (www.pathemployment.com) has 40 years of experience helping people in the Hamilton-Wentworth area make the transition to new jobs. PATH originated as the first community agency in Canada to assist individuals with disabilities in finding employment.

March of Dimes Canada (MOD) (www.marchofdimes.ca/EN/Pages/default.aspx) offers employment services free of charge. The MOD works with employers to develop job descriptions, screen candidates, conduct interviews, and provide job training for people with disabilities.

In Ontario, MOD serves the regions of Hamilton, Halton, Kingston, London, Mississauga, Niagara, North Bay, Ottawa, Sault Ste. Marie, Sudbury, Thunder Bay, Timmins, Toronto, Waterloo, and Windsor.

READ Initiative—Carleton University (www.carleton.ca/read/) stands for research, education, accessibility, and design. Building on Carleton University's well-established reputation as a leader in providing access to students with disabilities, the READ Initiative demonstrates the level of involvement and expertise that Carleton already has in the disability/accessibility field. The initiative endeavours to propel Carleton into a global leadership role in creating a world that is accessible and inclusive. It also leverages expertise in all academic disciplines and service departments at Carleton to collaborate with individuals and organizations world-wide that are committed to accessibility for persons with disabilities.

Accommodation

Best Practices in the Home-Based Employment of People with Disabilities (http://disabilitystudies.ca/wp-content/uploads/2010/08/teleworkbpcr.htm) is an online handbook, prepared by the Canadian Centre on Disability Studies in 2002, that provides guidelines for employers on how to plan, implement, and maintain successful telework arrangements.

Business Takes Action (BTA) (www.businesstakesaction.ca) is a Canadian manufacturers and exporters initiative. It aims to provide the tools and resources that employers require to remove the physical and attitudinal barriers associated with hiring people with disabilities. BTA offers:

Employer resources (www.businesstakesaction.ca/en/employer-resources/employer-resources.html), which provide employers with information on disability; data on people with disabilities; information on accessible hardware and software; Myth Busters Quiz; information on the roles and responsibilities of the various stakeholders (employer,

- employee, unions, and Workplace Safety and Insurance Board) in the accommodation process; and links to support providers and employment networks.
- Employer tools (www.businesstakesaction.ca/en/employer-tools/ employer-tools.html), which provide employers with an HR guide, checklists, articles and information sheets, presentations, an accessibility audit tool, and a blog to assist them with hiring and supporting their employees with disabilities.

Canadian Hearing Society (CHS) (www.chs.ca) aims to improve the independence of people who are deaf and/or hard of hearing, and to promote the prevention of hearing loss. CHS provides:

- Accessibility Services (www.chs.ca/accessibility-services), which offers services to employers—including accessibility consulting, website accessibility information, a communications devices program, workplace accessibility services, interpreting services, real-time translation, and video conferencing services. In Ontario, CHS also provides American Sign Language and hearing help classes.
- Employment Services (www.chs.ca/services/services-employers), which
 offers assistance to employers regarding accommodations, assistive
 technology, and communications devices.

Canadian National Institute for the Blind (CNIB) (www.cnib.ca/en/ Pages/default.aspx) provides career and employment services for individuals who are blind or partially sighted. CNIB also offers a full spectrum of accessibility expertise and support for employers including:

 Web and digital accessibility services (www.cnib.ca/en/services/ web_digital_accessibility/Pages/default.aspx), which include web- and digital-based accessibility solutions, accessibility consulting services, web assessment and compliance audits, digital document accessibility services, and accessibility training for private and public organizations. Accessibility resources (www.cnib.ca/en/services/resources/Pages/default.aspx), which provide accessible web design resources, information on the clear print standard, built environment resources, and tips for employers and employees on creating an accessible workplace.

Global Alliance on Accessible Technologies and Environments (GAATES) (http://gaates.org/index.shtml) is an international, not-for-profit organization that promotes the accessibility of electronic and communications technologies, and of the built environment.

Inclusive Design Research Centre—OCAD University

(http://idrc.ocad.ca) offers the employment accommodation service, a multidisciplinary support team that is available to assist in the hiring, retraining, retention, or advancement of people with disabilities. The Centre is dedicated to ensuring that the design of emerging information technology is inclusive of people with disabilities. It also provides information on assistive technology.

Job Accommodation Network (JAN) (http://askjan.org) is a leading U.S. source of guidance on workplace accommodations and disability employment issues. The JAN website also contains:

- SOAR (http://askjan.org/soar/index.htm), a searchable online accommodation database;
- the A to Z of Disabilities and Accommodations
 (http://askjan.org/links/atoz.htm), where accommodation ideas are
 searchable by disability, occupation, product or service, or topic;
- a Publications and Resources section (http://askjan.org/media/index.htm)
 that lists other resources on accommodation;
- information about various disabilities (http://askjan.org/media/atoz.htm).

Return to Work

Guide and Tools for Modified Work (www.irsst.qc.ca/media/documents/ PublRSST/OMRT-En.pdf) is a publication developed by the Montréal Department of Public Health in 2005. It describes an approach to planning and setting up a modified work program for workers with certain musculoskeletal disorders.

Institute for Health and Productivity Management (IHPM) (www.ihpm.org) is an American resource for information and data related to better managing workplace health and productivity. It also provides access to a number of other resources:

- WorkPlace Center for Metabolic Health
 (www.ihpm.org/metabolic-health.php), which implements worksite
 interventions to reduce metabolic risk factors and measures their
 effectiveness.
- Workplace Center for Respiratory Health
 (www.ihpm.org/respiratory-health.php), which researches worksite
 interventions to better manage respiratory disabilities and illnesses in
 the workplace.
- Workplace Center for Behavioral Health
 (www.ihpm.org/behavior-health.php), which provides a source of tested
 and viable information for employers on a full range of behavioural health
 issues. These include identifying conditions and their co-morbidities,
 supporting employees in diagnosis and treatment, and measuring
 both health care and workplace productivity costs and outcomes. The
 resource section focuses on mental disabilities in the workplace.

Institute for Work & Health (IWH) (www.iwh.on.ca) is an independent, not-for-profit organization that researches practices that prevent work-related injuries and illnesses and that improve the health and recovery of injured workers. IWH also conducts research on return to work and disability prevention and management. It provides an assortment of disability prevention tools including:

- DASH Outcome Measure (www.dash.iwh.on.ca), a 30-item, self-report questionnaire designed to measure the physical capacity of people with disabilities (of their arm, shoulder, and hand).
- Red Flags/Green Lights: A Guide to Identifying and Solving Return-to-Work Problems (www.iwh.on.ca/rtw-problems-guide), which presents potential obstacles and helpful practices during return-to-work situations.
- Seven "Principles" for Successful Return to Work (www.iwh.on.ca/ seven-principles-for-rtw), which provides evidence-based guidelines that employers can use to enhance their employees' return-to-work experience.

National Institute of Disability Management and Research (NIDMAR) (www.nidmar.ca/about/about_institute/institute_info.asp) is a Canadian educational, training, and research organization that is committed to the implementation of workplace-based, return-to-work programs and the maintenance of workers' abilities, while reducing the costs of disability for workers, employers, government, and insurance carriers. To assist employers to implement successful return-to-work processes, NIDMAR also provides:

- Audit Services (www.nidmar.ca/audit/audtit_synopsis.asp), certified, trained auditors who use the NIDMAR audit tool (the Consensus Based Disability Management Audit) to evaluate the effectiveness of employers' disability management and return-to-work programs.
- REHADAT Canada (www.nidmar.ca/rehadat/rehadat_database/rehadat_database.asp), six free databases on assistive devices, case studies, disability management practices, literature, policies and language, and research on disability management and rehabilitation.
- Academic Programs (www.nidmar.ca/education/education_background/ background_information.asp), drawing on the knowledge and experience of a number of academic and business leaders. NIDMAR offers two academic programs: the Certified Return to Work Coordinator Program and the Certified Disability Management Professional Program.

APPENDIX C

List of Interviewees

Employers Interviewed

Deborah Berwick

Manager, Organizational Effectiveness, Diversity and Inclusion The Home Depot Canada

Bruce Burt

Team Lead, Centre for Employee Health, Safety and Wellness HR Ontario Ontario Public Service

Jamie Burton

Vice-President, Corporate Development Dolphin Digital Technologies Inc.

Alison Cross

Manager, Human Resources Enterprise Holdings

Sarah Callan

Human Resources Generalist Delta Hotels and Resorts

Scott Dargie

Manager Paddy Flaherty's Irish Pub

Mark Farrugia

Owner and Head Chef La Piazza Allegra

Dory Grdovic

Senior Benefits Manager

KPMG LLP

Melanie Kerr

Senior Manager, HR Services

KPMG LLP

Rachel Lefebvre

Program Manager, Employee Health and Wellness

The City of Ottawa

Kaye Leslie

Manager, Workforce Diversity

Scotiabank

Anjan Manikumar

Owner

SIGNS Restaurant

Janet Mawhinney

Manager, Diversity and Equity

Centre for Addiction and Mental Health

Laura McKeen

Lawyer

Cohen Highley LLP

Tracy Odell

Director, Accessibility Program Design and Delivery

Diversity Office

Ontario Public Service

Andrea Payne

Human Resources Manager

J.E. Agnew Food Services Ltd.

Matthew Rempel

Special Advisor to the Chief Officer for Diversity and Accessibility Diversity Office

Ontario Public Service

Martha Ricker

Director, West Regional HR Services
HR Ontario
Ontario Public Service

Rachel Shemuel

Restaurant Manager SIGNS Restaurant

Christine Taveres

Senior Accountant

KPMG LLP

Yves Veulliet

Global Disability and Inclusion Program Manager, Human Resources IBM Canada and BeNeLux

Key Informants Interviewed

Christopher Cutler

Manager of Program Development and Innovation PATH Employment Services

Joe Dale

Executive Director
Ontario Disability Employment Network

Jaclyn Krane

Manager, Workplace Essential Skills Partnership Canadian Council on Rehabilitation and Work

Vicki Mayer

Executive Director ATN Access Inc.

Sharon M. Myatt

Employer Development Consultant
Ontario Job Opportunity Information Network

Macrina Perron

Employment Counsellor Youth Employment Services (YES)

Elizabeth Smith

Manager, Employer Consultations and Partnerships Canadian Council on Rehabilitation and Work

APPENDIX D

Respondent Profile

	Percentage of respondents
Gender	
Male	43.4
Female	56.6
Age range	
21 to 30	4.7
31 to 40	9.3
41 to 50	24.7
51 to 60	36.0
61 and over	25.3
Job level	
President/chief executive officer	0.7
Executive, director, senior manager	6.0
Middle/line manager, supervisor	14.9
Professional—technical	18.7
Professional—non-technical	17.9
Technician, skilled tradesperson	3.7
Labour, service, or production	24.6
Clerical and support	11.9

Other

	Percentage of respondents
Disability type*	
Visual	7.9
Hearing	10.8
Physical	49.3
Speech or language	2.0
Mental health	23.2
Intellectual or developmental	2.6
Learning	4.1
Other	0.2

^{*}Percentage of total reported disabilities. Note that respondents were allowed to choose more than one disability type. Source: The Conference Board of Canada.

APPENDIX E

Bibliography

About.com. "Sample Employment Offer Letter." *Human Resources*. http://humanresources.about.com/od/formsforhiring/qt/sample-employment-offer-letter.htm (accessed June 8, 2012).

Albright, Lesa. "How Can We Help Make Some of Our Employees More Comfortable Interacting With a Co-worker With a Disability?" *HR Magazine* (January 2011): 21.

Allen, Tammy, Lillian Eby, Mark Poteet, Elizabeth Lentz, and Lizzette Lima. "Career Benefits Associated With Mentoring for Protégés: A Meta-Analysis." *Journal of Applied Psychology* (2004): 127–36.

Antunes, Pedro, and Alicia Macdonald. "Recession Only Delayed the Inevitable Workforce Shortages." In *Crisis and Intervention: Lessons From the Financial Meltdown and Recession*. Ottawa: The Conference Board of Canada, 2010.

Barran, Paula A. "Commentary: Disabled Workers Not Exempt From Ratings." *Daily Journal of Commerce*, June 26, 2009.

Bruyère, Susanne M. "On the Job: Promoting Accessibility, Retention and Equity." *Institute for Health and Social Policy—Disability and Work: Global Strategies for Equity Conference*. Held at Montréal, May 5, 2012.

Callan, Sarah. "The PDR Cycle—Performance Management at Delta Hotels." *ADO Workshop*, November 27, 2014.

Cambrian College. "Performance Scorecard 2009–2014." Sudbury, ON: Cambrian College, 2011.

 —. About Cambrian. 2012. http://cambriancollege.ca/ABOUTCAMBRIAN/ Pages/AboutCambrian.aspx (accessed May 12, 2012).

Carnegie Mellon University. "Employee Individual Accommodation Plan (sample)." www.cmu.edu/hr/eos/new_forms/indaccplanemp.pdf.

Centre for Addiction and Mental Health. "Recruitment and Retention 'Bias Free' Interview Tip Sheet #2." Unpublished.

Charity Village. *City of Toronto: Senior Human Resources*Consultant. https://charityvillage.com/jobs/search-results/job-detail.

aspx?id=259143&l=2 (accessed August 27, 2012).

Cohen Highley. *Cohen Highley LLP's Commitment to Accessibility*. www.cohenhighley.com/the-firm/commitment-to-accessibility (accessed May 22, 2012).

—. The Firm. www.cohenhighley.com/the-firm (accessed May 22, 2012).

Community Business Ltd., Building Disability Confidence Campaign.

Online Toolkit—Guidelines for Recruiting People With Disabilities.

http://buildingdisabilityconfidence.org/resources/online-toolkit (accessed February 20, 2015).

Cross, Alison. "Accessible Employment Practices in Ontario— Recruitment, Outreach, and Selection." *ADO Workshop*, November 27, 2014.

Deloitte. The Road to Inclusion. Toronto: Deloitte, July 2010.

Donovan, Rich. "Translate Different Into Profit." *Council on Inclusive Work Environments Conference*. Held at Toronto, February 3, 2015.

Duhaime.org. "Undue Hardship Definition." *Legal Dictionary*. www.duhaime.org/LegalDictionary/U/UndueHardship.aspx (accessed June 2, 2012).

DuPont/Australian Public Service Commission. *Ability at Work: Tapping the Talent of People With Disability*. Canberra: Commonwealth of Australia, 2007.

Equality and Human Rights Commission. *An Employer's Guide to Creating an Inclusive Workplace*. England: Equality and Human Rights Commission, 2010.

Gerber, P., R. Ginsberg, and H. Reiff. "Identifying Alterable Patterns in Employment Success for Highly Successful Adults With Learning Disabilities." *Journal of Learning Disabilities* 25, 8 (1992): 475–87.

Government of Ontario. *Developing Accessibility Policies and a Multi-Year Accessibility Plan: Private and Non-Profit Organizations with 50 or More Employees*. www.ontario.ca/document/how-create-accessibility-plan-and-policy (accessed March 2, 2015).

- Making Ontario Accessible. www.mcss.gov.on.ca/en/mcss/programs/ accessibility/ (accessed August 29, 2012).
- —. Accessibility for Ontarians with Disabilities Act, 2005. June 7, 2011. www.ontario.ca/laws/statute/05a11 (accessed April 16, 2012).

Hastings, Rebecca R. "Diversity Champions: Drivers of Change." Society for Human Resources Management (July 7, 2008). www.shrm.org/hrdisciplines/diversity/articles/pages/diversitychampionsdrivers.aspx (accessed May 16, 2012).

Hernandez, Brigida, Katherine McDonald, Marielle Divilbiss, Elizabeth Horin, Jessica Velcoff, and Oscar Donoso. "Reflections from Employers on the Disabled Workforce: Focus Groups With Healthcare, Hospitality, and Retail Administrators." *Employee Rights and Responsibilities Journal*, 2008: 157-64.

Hughes, Lisa. Beyond Benefits II: Disability Plans and Absence Management in Canadian Workplaces. Ottawa: The Conference Board of Canada, 2010.

IBM. About IBM. www.ibm.com/ibm/ca/en (accessed March 31, 2015).

—. Awards and Recognition. www-03.ibm.com/employment/us/diverse/ awards.shtml#pwd (accessed May 17, 2012). IBM Research, Human Ability and Accessibility Center. "Transforming Workplace Accommodation with IBM Accessible Workplace Connection (AWC)." IBM Corporation, March 2012.

Jamison, Corey L., and Frederick A. Miller. *The 7 Actions for Leading or Creating an Inclusive Organization*. Burlington, MA: Linkage, 2008.

Kemper, Alison, Kevin Stolarick, James Milway, and Jutta Treviranus. Releasing Constraints: Projecting the Economic Impacts of Increased Accessibility in Ontario. Toronto: Martin Prosperity Institute, June 2010.

Ketter, Paula. "The Hidden Disability." T&D (June 2006): 34.

KPMG. *Diversity and Inclusion*. www.kpmg.com/Ca/en/about/Pages/Diversity-and-Inclusion.aspx (accessed May 16, 2012).

- —. *Our Culture*. www.kpmg.com/CA/EN/ABOUT/OURVALUESAND CULTURE/Pages/Culture.aspx (accessed May 16, 2012).
- —. About KPMG. www.kpmg.com/Ca/en/about/Pages/AboutKPMG.aspx (accessed May 16, 2012).

Krishna, Daya. "The Self-Fulfilling Prophecy and the Nature of Society." *American Sociological Review* (December 1971): 1104–07.

Leotta, Joan. "Profiles in Excellence: IBM's Disability Initiative
Raises the Standard." The Solutions Marketing Group, Inc. 2001.

www.disability-marketing.com/profiles/ibm.php4 (accessed May 17, 2012).

Lefebvre, Rachel. "Workplace Wellness and Productivity Network." *ADO Workshop*, November 27, 2014.

Loy, Beth. Accommodation and Compliance Series Workplace Accommodations: Low Cost, High Impact. http://askjan.org/media/lowcosthighimpact.html (accessed March 16, 2015).

—. "Workplace Accommodations: Low Cost, High Impact."

Accommodation and Compliance Series. Job Accommodation Network,

January 9, 2012. http://askjan.org/media/lowcosthighimpact.html

(accessed August 30, 2012).

MANILA Consulting Group, Inc. *Employer Perspectives on Workers With Disabilities*. United States: The Interagency Committee on Disability Research, 2007.

McCallum, John, and Derek Holt. "Outlook for People with Disabilities ... Cautious Optimism on a Mounting 21st Century Social Challenge." *Royal Bank of Canada: Current Analysis* (April 2000): 1–6.

McLean, Denise, and Prince Ohoro. *Creating Welcoming and Inclusive Workplaces for People With Disabilities: Overview of Issues and Good Practices*. Ottawa: Graybridge Malkam, June 15, 2013. (accessed February 2, 2014).

Ministry of Economic Development, Employment & Infrastructure. *Information and Communication*. www.mcss.gov.on.ca/en/mcss/programs/accessibility/info_comm/index.aspx (accessed March 31, 2015).

National Institute of Disability Management and Research. *Challenges in Disability Management*. Port Alberni, BC: NIDMAR, 2004.

- —. Code of Practice for Disability Management. Port Alberni, BC: NIDMAR, 2000.
- Disability Management in the Workplace: A Guide to Establishing a Joint Workplace Program. Port Alberni, BC: NIDMAR, 2003.

New Brunswick Workplace Health, Safety and Compensation
Commission. Workplace Disability Management: A Guide to Establishing
a Program in Your Workplace. New Brunswick Workplace Health,
Safety and Compensation Commission, n.d. www.worksafenb.ca/docs/
RTWBook_e.pdf.

North Carolina State University. "The Principles of Universal Design." www.ncsu.edu/ncsu/design/cud/about_ud/udprinciplestext.htm (accessed August 17, 2012).

O. Reg. 191/11, Integrated Accessibility Standards Regulation. April 13, 2011. www.ontario.ca/laws/regulation/110191.

Office of Disability Employment Policy. A Technical Assistance Guide for Implementing Online Application Systems That Meet the Needs of Qualified Individuals With Disabilities and Qualified Disabled Veterans. 2009.

Focus on Ability: Interviewing Applicants With Disabilities.
 www.dol.gov/odep/pubs/fact/focus.htm (accessed March 13, 2015).

Office of the Employer Adviser. Return to Work: Strategies, Implementation and Measures of Success Guidebook. Toronto: OEA, 2003.

Ontario Human Rights Commission. *Ending the Employment Relationship*. www.ohrc.on.ca/en/iv-human-rights-issues-all-stages-employment/13-ending-employment-relationship (accessed March 16, 2015).

- —. IV. Human Rights Issues at All Stages of Employment.
 www.ohrc.on.ca/en/book/export/html/4266 (accessed April 15, 2012).
- —. Policy and Guidelines on Disability and the Duty to Accommodate.Toronto: Ontario Human Rights Commission, 2009.

Ontario Ministry of Community and Social Services. *Providing Emergency Response Information for Employees with Disabilities*.

Toronto: Queen's Printer for Ontario, January 11, 2012. www.ontario.ca/document/how-provide-emergency-information-accessible-employees (accessed May 9, 2012).

—. Providing Emergency Response Information for Employees with Disabilities, Appendix B: Sample Employee Emergency Information Worksheet. Toronto: Queen's Printer for Ontario, January 11, 2012. www.ontario.ca/document/how-provide-emergency-information-accessible-employees (accessed May 11, 2012).

—. Providing Emergency Response Information for Employees with Disabilities, Appendix C: Sample Employee Emergency Information Template. Toronto: Queen's Printer for Ontario, January 11, 2012. www.ontario.ca/document/how-provide-emergency-information-accessible-employees (accessed May 11, 2012).

Ontario Ministry of Training, Colleges and Universities. *Canada—Ontario Labour Market Agreement 2011–12 Annual Plan.* www.tcu.gov.on.ca/eng/training/labmark/LMA_Plan2011_12.html (accessed August 20, 2012).

Ontario Public Service. Accessibility in the Ontario Public Service: Leading the Way Forward. Toronto: Queen's Printer for Ontario, January 1, 2012.

Recruiter. How to Make Online Recruitment Barrier Free for People With Disabilities. May 17, 2012. www.recruiter.co.uk/expert-advice/2012/05/how-to-make-online-recruitment-barrier-free-for-people-with-disabilities/ (accessed February 20, 2015).

REHADAT Canada. *REHADAT Databases*. http://rehadat.nidmar.ca/db/ (accessed February 18, 2015).

—. Case Studies. http://rehadat.nidmar.ca/dbtw-wpd/exec/dbtwpub. dll?AC=GET_RECORD&BU=http%3A//rehadat.nidmar.ca/db/case.asp&T N=CaseRec&SN=AUTO14940&SE=1735&RN=0&MR=20&RF=Brief&DF=Full+Display&RL=1&DL=0&NP=3&ID= (accessed February 18, 2015).

Rotary at Work, Ontario Districts 6290, 6400, 7070 & 7090. *Ontario's Rotary at Work*. http://rotaryatwork.com/ (accessed August 20, 2012).

Scotiabank. *Mark Lamoureux*. www.scotiabank.com/ca/en/0,,251,00.html (accessed May 21, 2012).

- —. Persons with Disabilities. www.scotiabank.com/ca/en/0,,2726,00.html (accessed May 19, 2012).
- —. Sylvia Chrominska. www.scotiabank.com/ca/en/0,,204,00.html (accessed May 21, 2012).

Scotiabank Group. *Corporate Profile*. www.scotiabank.com/ca/en/0,,464,00.html (accessed May 19, 2012).

Siperstein, Gary N., Neil Romano, Amanada Mohler, and Robin Parker. "A National Survey of Consumer Attitudes Towards Companies That Hire People With Disabilities." *Journal of Vocational Rehabilitation* 24, no. 1 (2006).

Social Security Disability. "Mental Residual Functional Capacity Assessment." 1989. http://ssaconnect.com/tfiles/SSA-4734-F4-SUP.pdf (accessed June 1, 2012).

Statistics Canada. *Canadian Survey on Disability, 2012*. Ottawa: Statistics Canada, 2012. www.statcan.gc.ca/daily-quotidien/150313/dq150313b-eng.htm (accessed March 16, 2015).

- —. "Chart 6. Employment Rates for People With and Without Disabilities by Province, Canada, 2001 and 2006." July 24, 2008. www.statcan.gc.ca/pub/89-628-x/2008007/c-g/5201147-eng.htm (accessed August 20, 2012).
- —. Survey of Labour and Income Dynamics, 2011. Ottawa: Statistics Canada.
- —. Participation and Activity Limitation Survey. Ottawa: Statistics Canada, 2006.
- —. Persons With Disabilities and Employment, 2014. Ottawa: Statistics Canada.

Stewart, Susan, and Megan Manni. Fitting the Work to the Worker: Recruiting, Engaging, and Retaining Employees with Disabilities. Executive Action Series. New York: The Conference Board, Inc., August 2010.

TD Bank Financial Group. *Careers: Senior Auditor.* www.td.com/careers/search-for-a-job/index.jsp (accessed August 27, 2012).

The Conference Board of Canada. *Business Benefits of Accessible Workplaces*. Ottawa: CBoC, 2014.

—. Missing in Action: Absenteeism Trends in Canadian Organizations.Ottawa: CBoC, 2013.

The Home Depot. *Company Information: Our Associates*. www.homedepot.ca/corporate-affairs/our-associates (accessed May 22, 2012).

 Company Information: Our Company. www.homedepot.ca/ corporate-affairs (accessed May 22, 2012).

The Return on Disability Group. Creating Value Through Disability. 2014 Annual Report: The Global Economics of Disability. www.rod-group.com/sites/default/files/2014%20Annual%20Report%20 -%20The%20Grlobal%20Economics%20of%20Disability.pdf (accessed February 12, 2015).

—. What We Do. http://returnondisability.com/about-us/what-we-do/ (accessed February 12, 2015).

Thorpe, Karla, and Louise Chénier. *Building Mentally Healthy Workplaces: Perspectives of Canadian Workers and Front-Line Managers*. Ottawa: The Conference Board of Canada, 2011.

Titchkosky, T. "Disability: A Rose by Any Other Name? 'People-First' Language in Canadian Society." *Canadian Review of Sociology & Anthropology* 38, no. 2 (2001).

Treasury Board of Canada Secretariat. *Accommodation Process*. September 21, 2011. www.tbs-sct.gc.ca/hrh/dmi-igi/fundamentals-fondements/acc-ada-eng.asp#Toc297620651 (accessed May 8, 2012).

Unger Darlene. How Do Front-Line Supervisors in Business Perceive the Performance of Workers with Disabilities? Quoted in Jennifer Todd McDonough and others (eds.), Employers' Views of Workplace Supports: Virginia Commonwealth University Charter Business Roundtable's National Study of Employers' Experiences with Workers with Disabilities, A Study Guide for Human Resource Managers, May 2002.

United Spinal Association. *Disability Etiquette: Tips on Interacting with People with Disabilities*. Jackson Heights NY: United Spinal Association, 2011. www.unitedspinal.org/pdf/DisabilityEtiquette.pdf (accessed August 31, 2012).

University of Victoria. *Employment Accommodation Guidelines for Employees with a Disability—CUPE 917 and CUPE 951.* Victoria: University of Victoria, 2007.

van Biesen, Tanya, and Sharon Rudy. *Executive Inclusion: Bringing Diversity to Canada's Senior Ranks*. Spencer Stuart, 2009.

Veiga, John, Karla Fox, John Yanouzas, and Kim Eddleston. "Toward Greater Understanding in the Workplace." *Academy of Management Executive* (May 1999): 81–87.

Watt, Douglas, Joseph Haimowitz, Barbara Fennessy, Edward Synowski, Alicia Macdonald, and Michelle Thomson. *Ontario's Looming Labour Shortage Challenges*. Ottawa: The Conference Board of Canada, 2007.

Williams-Whitt, Kelly, and Daphne Taras. *Perspectives on Disability and Accommodation*. Port Alberni, BC: National Institute of Disability Management and Research, 2010.

Workplace Safety and Insurance Board. *Best Approaches: A Guide to Continuous Improvement in Adjudication*. December 2005. http://owtlibrary.on.ca/Catalogued_PDF/ED 299.pdf (accessed April 28, 2012).

—. "Functional Abilities Form for Planning Early and Safe Return to Work." www.wsib.on.ca/files/Content/staticfiles2647A/2647A0706.pdf (accessed June 1, 2012).

To access the resources that the Accessibility Directorate of Ontario has developed to support organizations understand and comply with accessibility standards under the AODA, please visit: ontario.ca/accessibility.

For more information, or for answers about the AODA and compliance with the standards, please call the ServiceOntario AODA Contact Centre at:

Toll-free: 1-866-515-2025 **TTY:** 416-325-3408

Fax: 416-325-3407 **Toll-free TTY:** 1-800-268-7095



About The Conference Board of Canada

We are:

- The foremost independent, not-for-profit, applied research organization in Canada.
- Objective and non-partisan. We do not lobby for specific interests.
- Funded exclusively through the fees we charge for services to the private and public sectors.
- Experts in running conferences but also at conducting, publishing, and disseminating research; helping people network; developing individual leadership skills; and building organizational capacity.
- Specialists in economic trends, as well as organizational performance and public policy issues.
- Not a government department or agency, although we are often hired to provide services for all levels of government.
- Independent from, but affiliated with, The Conference Board, Inc. of New York, which serves nearly 2,000 companies in 60 nations and has offices in Brussels and Hong Kong.

Insights. Understanding. Impact.



255 Smyth Road, Ottawa ON K1H 8M7 Canada Tel. 613-526-3280 Fax 613-526-4857 Inquiries 1-866-711-2262

conferenceboard.ca





